Blind Creek and Wild Goose Creek Watershed Assessment Update





Blind Creek and Wild Goose Creek Watershed Assessment Updates

September 2010

Written and Published by:



Prepared by: Dan Brazeau (Assistant Water Resources Technician) Scott Drebit: (GIS Technician/Planner)

NOTE: This report is copyright protected. No part of this document may be reproduced, stored in a retrieval system, or transcribed, in any form by any means, electronic, mechanical, photocopying, recording, or otherwise, without prior permission. The Lakehead Region Conservation Authority produced this report. The Lakehead Region Conservation Authority and its employees do not assume any legal liability for its contents.



Acknowledgements

The 2010 Blind and Wild Goose Creek Watershed Assessment Updates were completed by Dan Brazeau, Water Resources Technician Assistant and Scott Drebit, GIS Technician/Planner of the Lakehead Region Conservation Authority. Tammy Cook, Watershed Manager, provided guidance, input and revisions towards the completion of this report.



Executive Summary

The Blind Creek and Wild Goose Creek watersheds are located within the Geographic Township of McGregor in the Municipality of Shuniah. Both watersheds are adjacent to one another and separately drain into Lake Superior. The 2010 Blind Creek and Wild Goose Creek Watershed assessment was completed as an update to the 1999 Blind Creek and Wild Goose Creek Watershed Reports completed by the Lakehead Region Conservation Authority.

The 2010 Watershed Assessment Updates included water quality analysis as well as documentation of the physical and biological attributes of four sampling locations within the Blind Creek watershed and three sampling locations within the Wild Goose Creek watershed. Surface water sampling, photo documentation and comprehensive field notes were completed for each sampling location. Each site was chosen based upon accessibility and the proximity to any natural and manmade features which may have affected surface water quality. All 2010 sampling locations were sites that were not previously sampled in 1999 due to the inaccessibility of the prior sites.

Water quality analysis completed for the 2010 Blind Creek and Wild Goose Creek Watershed Updates indicated that both watersheds were in excellent condition at the time of sampling, exceeding only minimal Provincial Water Quality Objectives (PWQO). The 2010 laboratory results reported only two parameters, iron and *Escherichia (E. coli)* that exceeded PWQO criteria at many of the sites. Total coliforms also exceeded pre-1994 PWQO criteria at every site for both watersheds. Total coliforms and iron commonly occur at high concentrations under natural conditions, and concentrations reported from the 2010 study were likely from natural processes within the watershed.

Total coliforms exceeded pre-1994 PWQO criterion (1,000 MPN/100 mL) at every sampling site from both the Blind Creek and Wild Goose Creek watershed during 2010. The total coliform concentrations for the Blind Creek watershed were all greater than 2,420 MPN/100 mL. Total coliform concentrations for the Wild Goose Creek watershed ranged from 1,700 MPN/100 mL to greater than 2,420 MPN/100 mL.

Iron was the only metal to exceed the PWQO from the 2010 sampling of both Wild Goose Creek and Blind Creek. All other metals were within the PQWO criteria. Iron concentrations reported from the Wild Goose Creek watershed ranged from less than 0.050 mg/L to 1.18 mg/L, exceeding PWQO (0.3 mg/L) with an overall average of 0.62 mg/L. These iron concentrations were comparable to the overall average reported from the 1999 Wild Goose Creek results (0.836 mg/L). Iron concentrations reported from 2010 Blind Creek sampling ranged from 0.156 mg/L to 0.562 mg/L exceeding PWQO criterion (0.3 mg/L) with an overall average of 0.34 mg/L.

pH was not in exceedance of the PWQO criterion of 6.5-8.5 for either watershed in 2010. The Blind Creek watershed was in exceedance of the PWQO criterion for pH in 1999 with



a single exceedance of 6.48. The Wild Goose Creek watershed was also in exceedance in 1999 with exceedances between 6.29 and 8.87.

Comparison of 1999 and 2010 water quality results indicated that between the two study periods there had been minimal change in water quality for both the Blind Creek and Wild Goose Creek watersheds. Average values indicated a decrease in phosphorus concentrations from 1999 to 2010 for the Blind Creek and Wild Goose Creek watersheds. A slight decrease in dissolved oxygen (DO) concentrations from the 1999 Wild Goose Creek sampling to the 2010 Wild Goose Creek sampling was also found.

Phosphorus was not in exceedance at any of the site for either watershed in 2010, where 1999 Blind Creek sampling reported an average of 0.062 mg/L which exceeded PWQO criterion (0.03 mg/L). The average phosphorus concentration for the Blind Creek watershed in 2010 was 0.009 mg/L and 0.01 mg/L for the Wild Goose Creek watershed.

DO concentrations from the 2010 Blind Creek and Wild Goose Creek watershed sampling were found to be within healthy limits without a single site from either watershed exceeding the PWQO criteria. The average DO concentration in 1999 was 8.28 mg/L and the average concentration in 2010 was 8.05 mg/L, indicating little change.

Staff and funding permitting it is recommended that an update to the 2010 Blind Creek and Wild Goose Creek Watershed Assessment be completed in the next five to ten years. To minimize variability caused by point source contamination future sampling should consider two sampling periods, in which laboratory analysis and field measurements are completed. Because benthic analysis indicates water quality over an extended period of time, benthic analysis should also be considered for future watershed assessments.



Table of Contents

1	INTROI	DUCTION	1
2	BACKG	ROUND	2
	2.1 PHY	SICAL ATTRIBUTES	2
	2.1.1	Topography	
	2.1.1	Geology and Soils	
	2.1.2	Climate	
	2.1.3	Hydrology	
		. 0	
3	METHO	DDS AND MATERIALS	6
	3.1 SITE	E SELECTION	6
	3.2 QUA	ANTITATIVE ASSESSMENT	6
	3.3 APP	LICABLE CRITERIA	7
	3.4 QUA	ALITATIVE ASSESSMENT	7
	3.5 MA	TERIALS	8
4	RESIII 7	ГЅ	q
•			
		ND CREEK	
	4.1.1	Sites Not Reassessed in 2010	
	4.1.2	Site 9: Highway 11/17, West Tributary	
	4.1.3	Site 10: Highway 11/17, East Tributary	
	4.1.4	Site 11: Lakeshore Drive, Downstream	
	4.1.5	Site 12: Confluence with Lake Superior	
	4.1.6	Overall Site Summary	
		D GOOSE CREEK	
	4.2.1	Sites Not Reassessed in 2010	
	4.2.2	Site 7: Confluence with Lake Superior	
	4.2.3 4.2.4	Site 8: Lakeshore Drive, Downstream Site 9: Highway 11/17, Downstream	
	4.2.4 4.2.5	Overall Site Summary	
		·	
5	OVERA	LL DISCUSSION	32
	5.1 CLI	MATE	32
	5.2 DISS	SOLVED OXYGEN	32
		TERIOLOGICAL	
		ΓALS	
	5.5 Nut	TRIENTS	33
	5.6 PH		33
6	CONCL	USION	34
7	RECOM	IMENDATIONS	35
8		ENCES	36



List of Tables

		Page
Table 1.0	Blind Creek Bedrock Geology	3
Table 2.0	Wild Goose Creek Bedrock Geology	3
Table 3.0	Blind Creek Surficial Geology	4
Table 4.0	Wild Goose Creek Surficial Geology	4
Table 5.0	Blind Creek Soils	4
Table 6.0	Wild Goose Creek Soils	4
Table 7.0	Mean Temperature and Total Precipitation for Thunder Bay 1971-2000	5
Table 8.0	Mean Temperature and Total Precipitation for Thunder Bay Airport, January-July 1999	5
Table 9.0	Mean Temperature and Total Precipitation for Thunder Bay Airport, January-July 2010.	5

List of Maps

Map M-1	Key Plan
Map M-2a	Site Plan
Map M-2b	Site Plan
Map M-3a	Topography
Map M-3b	Topography
Map M-4a	Bedrock Geology
Map M-4b	Bedrock Geology
Map M-5a	Surficial Geology
Map M-5b	Surficial Geology
Map M-6a	Soils
Map M-6b	Soils
Map M-7a	Approximate Regulated Areas
Map M-7b	Approximate Regulated Areas

List of Appendices

Appendix A	Techniques for Data Collection
Appendix B	Water Quality Parameters
Appendix C	Water Quality Guidelines
Appendix D	Laboratory Water Quality Results
Appendix E	1999 Water Quality Results
Appendix F	Forest Ecosystem Classification
Appendix G	Plant Species Common and Latin Names
Appendix H	Site Photography and Descriptions
Appendix I	Laboratory Certificates of Analysis and Analytical Reports



1 Introduction

The Blind Creek and Wild Goose Creek watersheds are located within the Geographic Township of McGregor in the Municipality of Shuniah. Both watersheds are adjacent to one another and separately drain into Lake Superior. Municipal and jurisdictional boundaries of the Blind Creek and Wild Goose Creek watersheds are illustrated on map M-1: Key Plan. Both watersheds reside within the Lakehead Region Conservation Authority (LRCA) Area of Jurisdiction. The general features found within the Blind Creek and Wild Goose Creek watersheds are shown on maps M-2a/M-2b: Site Plan. Map M-7a/M-7b: Approximate Regulated Areas, shows the area considered to be regulated by the LRCA under the Development, Interference with Wetlands and Alterations to Shorelines and Watercourses Ontario Regulation 180/06.

The Thunder Bay Region contains a diverse array of watersheds, each composed of a unique assemblage of ecological communities. A watershed, also known as a catchment or drainage basin, is essentially the area of land drained by a river system. A watershed is composed of tributaries (i.e. streams and creeks) which join together into a main channel and then into a lake.

The purpose of this report is to document the physical and chemical conditions of the Blind Creek and Wild Goose Creek watersheds in the month of August, 2010 and compare observations to the Blind Creek and Wild Goose Creek Assessments previously completed by the LRCA in 1999. The information gained will be used to maintain programs consistent with the Natural Hazards and Natural Heritage Policies of the Province of Ontario. The main objectives of this report are to:

- Summarize the physical and biological attributes of the watershed
- Collect surface water quality samples
- Collect field measurements
- Conduct an inventory of the flora and fauna observed from each sampling location
- Conduct an inventory of soil, streambed substrate and stream bank cover for each sampling location
- Document active erosion sites
- Interpret results to record the health status of the watershed
- Compare and contrast 2010 results with results observed from the Blind Creek and Wild Goose Creek Assessments completed by the LRCA in 1999



2 Background

2.1 Physical Attributes

2.1.1 Topography

The varied topography and hydrology of the Thunder Bay Region is primarily a result of previous glaciations which molded and transformed the landscape into what it is today. The Blind Creek watershed has a maximum elevation of 430 metres above sea level and a minimum elevation of 184 metres above sea level. The topography of the region can be found on map M-3a: Topography.

The Wild Goose Creek watershed has a maximum elevation of 520 metres above sea level and a minimum elevation of 184 metres above sea level. The topography of the region can be found on map M-3b: Topography.

2.1.2 Geology and Soils

Bedrock

The Thunder Bay Region lies within a 3,219,000 square kilometre area known as the Canadian Shield. The Canadian Shield is composed of ancient sedimentary, igneous and metamorphic rocks dating back to the Precambrian era. The Precambrian era is composed of two main divisions: the Archaean Period, where rocks are greater than 2,470 million years old (McGlynn, 1970) and the Proterozoic Period, which dates back 570 million years (Stockwell, 1964) to 2,480 million years ago. The Thunder Bay area hosts rocks from both periods, with the youngest rocks dating back approximately 1,100 million years (Palmer, 1970). Rock type and bedrock distribution for the Blind Creek and Wild Goose Creek watersheds can be found in Table 1.0 and 2.0, as well as on maps: M-4a/M-4b: Bedrock Geology



Table 1.0: Bli	Table 1.0: Blind Creek Bedrock Geology										
General	Rock Type	Eon	Era	Area km ²							
Massive granodiorite to granite	Massive to foliated granodiorite to granite	Archean	Neo to meso-archean (2.5 to 3.4 Ga)	6.63							
Mafic to intermediate metavolcanic rocks	Basaltic and andesitic flows, tuffs and breccias, chert, iron formation, minor metasedimentary and intrusive rocks and related migmatites	Archean	Neo to meso-archean (2.5 to 3.4 Ga)	5.25							

Table 2.0: Wild Goose Creek Bedrock Geology										
General	Rock Type	Eon	Era	Area km²						
Massive granodiorite to granite	Massive to foliated granodiorite to granite	Archean	Neo to meso-archean (2.5 to 3.4 Ga)	9.23						
Mafic to intermediate metavolcanic rocks	Basaltic and andesitic flows, tuffs and breccias, chert, iron formation, minor metasedimentary and intrusive rocks and related migmatite	Archean	Neo to meso-archean (2.5 to 3.4 Ga)	4.41						

Surficial Geology and Deposits

The surface deposits in the area are the results of the prior glacial events. Kame moraines and eskers, often flattened by subsequent lake action are found throughout the area and commonly consist of gravelly, sandy, outwash deposits. The distributions of surface deposits within the Blind Creek watershed are located in Table 3.0 and distributions of surface deposits within the Wild Goose Creek watershed are located in Table 4.0. The distribution of surface deposits can be found on maps M-5a/M-5b: Surficial Geology, for the Blind Creek and Wild Goose Creek watersheds.



Table 3.0: Blind Creek Surficial Geology						
Geology	Area km²					
Esker/Kame/Outwash plain	2.45					
Glaciolacustrine plain	0.89					
Moraine	1.91					
Bedrock	6.63					

Table 4.0: Wild Goose Creek Surficial Geology							
Geology	Area km²						
Esker/Kame/Outwash plain	0.94						
Glaciolacustrine plain	0.96						
Moraine	2.18						
Bedrock	9.56						

Soils

Rockland soils cover nearly the entire area of both the Blind Creek and Goose Creek watersheds, with the exception of a small portion in the southern end near the Lake Superior outlets. Rockland soils are composed of less than ten centimetres of soil material overlying bedrock. Muck soils are isolated at the far southern end of both watershed areas. The distribution of soil within the watersheds is located in Tables 5.0 and 6.0 and illustrated on Blind Creek and Wild Goose Creek maps M-6a/M-6b: Soils.

Table 5.0: Blind Creek Soils							
Soil Type	Area km ²						
Rockland	11.83						
Muck	0.05						

Table 6.0: Wild Goose Creek Soils							
Soil Type	Area km ²						
Rockland	13.26						
Muck	0.37						

2.1.3 Climate

Climate throughout the watersheds is characterized by a continental climate influenced and modified by Lake Superior. Westerly winds predominate from July to March whereas easterly winds predominate the rest of the year (LRCA 1985). Table 7.0 displays the average daily temperature, total precipitation and extreme max daily temperatures for the Thunder Bay Region from 1971-2000. Table 8.0 displays the average daily temperature and total precipitation for the 1999 sampling year and Table 9.0 displays the average daily temperature and total precipitation for the 2010 sampling year.



Table 7.0: Mean Temperature and Total Precipitation from the Thunder Bay International Airport, 1971-2000

	Jan	Feb	Mar	Apr	May	Jun	Jul	Aug	Sep	Oct	Nov	Dec
Temperature												
Daily (°C)	-14.8	-12	-5.5	2.9	9.5	14	17.6	16.6	11	5	-3	-11.6
Precipitation												
Total												
Precipitation												
(mm)	31.3	24.9	41.6	41.5	66.5	85.7	89	87.5	88	62.6	55.6	37.5
Extreme												
Max. Daily												
Precipitation												
(mm)	51.6	33.5	41.9	69.3	76.2	49.3	53.8	87.1	131.2	47.8	63	42.7
Date (year	1956	1951	1957	1954	1971	1947	1973	1973	1977	1968	1973	1948
/# of days)	/20	/26	/14	/30	/24	/04	/27	/19	/08	/09	/21	/05

Table 8.0: Mean Temperature and Total Precipitation from the Thunder Bay International Airport, January-July 1999

	Jan	Feb	Mar	Apr	May	Jun	Jul	Aug
Temperature								
Daily (°C)	-15.39	-7.65	-4.9	4.39	10.56	15.29	19.1	15.98
Precipitation								
Total Precipitation (mm)	12.5	30.0	50.5	38.0	95.5	44.5	116.5	98.5

Table 9.0: Mean Temperature and Total Precipitation from the Thunder Bay International Airport, January-July 2010

	Jan	Feb	Mar	Apr	May	Jun	Jul	Aug
Temperature								
Daily (°C)	-12.09	-9.78	1.4	6.04	11.14	14.41	19.19	18.65
Precipitation								
Total Precipitation (mm)	27.0	9.0	18.0	37.5	38.5	83.0	43.0	51.5

2.1.4 Hydrology

The Blind Creek watershed is located within the Geographic Township of McGregor in the Municipality of Shuniah and is approximately seven kilometres in length, draining an area of approximately 12 square kilometres with a cold water thermal property classification.

The Wild Goose Creek watershed drains an area of approximately 14 square kilometres and is located within the Geographic Township of McGregor in the Municipality of Shuniah. Wild Goose Creek originates approximately two kilometres north of Highway 11/17 and flows south into Lake Superior. The overall length of Wild Goose Creek is nine kilometres with a cold water thermal property classification.



3 Methods and Materials

3.1 Site Selection

Blind Creek

Four Sites within the Blind Creek watershed were chosen for sampling in 2010. Sites previously sampled in 1999 were not sampled in 2010 due to accessibility. Site 9 was located downstream of Highway 11/17. Site 10 was located downstream of Highway 11/17 on a tributary east of Site 9. Site 11 was located downstream of Lakeshore Drive and was chosen for reasons of accessibility, as well as to collect runoff from Lakeshore Drive. Site 12 for the Blind Creek assessment was chosen to represent the confluence with Lake Superior.

Wild Goose Creek

Three sites within the Wild Goose Creek watershed were chosen for sampling in 2010. Sites previously sampled in 1999 were not resampled in 2010. This was largely due to the inaccessibility of the sites chosen for sampling in 1999. Forestry practices prevented access to the upper reaches of the watershed. Site 9 was located downstream of Highway 11/17 and was also chosen for reasons of accessibility and to collect runoff from the road. Site 8 was located downstream of Lakeshore Drive. This site was chosen based on accessibility, but also to collect and runoff from Lakeshore Drive. Site 7 for the Wild Goose Creek assessment was chosen to represent the confluence with Lake Superior.

3.2 Quantitative Assessment

Several parameters were measured to assess surface water quality of the Blind Creek and Wild Goose Creek watersheds. Surface water samples were collected for laboratory analysis in new, clean bottles provided by ALS Laboratory Group, 1081 Barton Street, Thunder Bay, Ontario. The parameters analyzed were conductivity, total dissolved solids, turbidity, nutrients (nitrate, nitrite, ammonia and total phosphorus), bacteria (*Escherichia coli* and total coliforms) and total metals.

Methodology for water sample collection was based on the Provincial Water Quality Monitoring Network (PWQMN), Ministry of Environment Protocol (2006). Grab samples were collected away from the stream bank (facing upstream) in the main current either by wading or by using a reaching pole. In order to avoid disturbing the sediment, effort was taken to enter the river downstream of the sampling location.

ALS Laboratory Group provided four collection bottles for each site: routine, nutrient, metal and bacterial analysis. Sulfuric acid and nitric acid were added as preservative on site to the nutrient and metal bottles after the samples were collected. Bottles for bacterial analysis were pre-charged with sodium thiosulphate preservative and care was taken not



to open these bottles until the true sample was to be filled. All sample bottles were transported using a cooler and ice packs.

Field parameters for water temperature, pH, conductivity and dissolved oxygen were measured using a YSI 600 MDS multi parameter water quality sampler at the same time and location as the grab sample collection. Other standard field measurements were also taken, such as air temperature, channel width, channel depth and velocity. Air temperature was measured using a mercury thermometer. Channel width was measured using a measuring tape and channel depth using a metre stick. Velocity was measured using a floatation device, measuring tape, stop watch and appropriate calculations. This was only measured for water running downstream (not in ponds producing only windblown results). Detailed techniques for data collection can be found in Appendix A.

3.3 Applicable Criteria

Surface water quality results were compared to applicable criteria published in the Provincial Water Quality Objectives (PWQO) protocol by the Ministry of the Environment and Energy (MOEE), July 1994. The goal of the PWQO is to ensure that surface waters across the province are of a quality which is satisfactory for aquatic life and recreation. It is noted that the pre-1994 criterion for total coliform of 1,000 count per 100 mL has been referenced as there is no current PWQO. Applicable criteria published in the Canadian Water Quality Guidelines for the Protection of Aquatic Life: Summary Table by the Canadian Council of Resource and Environment Ministers (CCREM), September 2007 were also used for comparison to surface water quality results. The information in these guidelines and supporting text was used to compliment the PWQO and Interim Objectives. The applicable criteria published in the PWQO and CCREM water quality guidelines are attached in Appendix C.

3.4 Qualitative Assessment

Watershed health can be assessed by qualitative monitoring (visual inspection). The composition of in-stream substrate, forest soil and the stream bank riparian community can affect surface water quality. The presence or absence of certain flora and fauna can indicate the status of the watersheds ability to provide a suitable habitat.

Flora was assessed using the Field Guide to Forest Ecosystem Classification for Northwestern Ontario (Sims et al. 1997). Each site was evaluated based on a 50 metre proximity to the creek. Each site with a significant number of trees was given a vegetation type or FEC V-Type. Common and scientific names can be found in Appendix G.

Fauna was assessed by identifying the species and number of individuals observed at each site. This process did not utilize netting of any kind and therefore fish and insect species are only identified to their genus. Physical dimensions, such as Universal



Transverse Mercator (UTM) coordinates, pictures and general observations were recorded and/or measured.

Erosion potential, slope stability and culverts were recorded only when outstanding cases could be observed. These observations were completed using a camera and short hand notes. Soil observations were completed by digging a small pit approximately 30 x 30 x 30 centimetres. Due to the lack of in depth data, (which could be provided through further testing) only general descriptions of the soils characteristics were noted. Documentation of culverts throughout the Blind Creek and Wild Goose Creek watersheds was completed for the 1999 watershed assessments. Wherever possible, significant changes were noted between photos from 1999 and photos taken in 2010. Photo documentation and can be found in Appendix H.

3.5 Materials

The following materials were used during the study:

- Chest waders
- Cooler
- Underwater digital camera
- GPS camera
- Field guides
- Fluorescent orange vests
- Ice packs
- Knife
- Latex gloves
- Lined paper
- Measuring tape reel
- Mercury thermometer
- Meter stick
- Paper towel
- Pens and pencils
- Reaching pole
- Road map
- Sampling bottles provided by ALS Laboratory Group
- Shovel
- Squeeze Bottles
- Stopwatch
- Topographic map
- Trimble Geo XH GPS
- Whistle
- Work gloves
- YSI 600 MDS multi parameter water quality sampler
- Ziploc © bags

Field Guides:

- Field Guide to the Forest Ecosystem Classification for Northwestern Ontario (Sims *et al.* 1997)
- Field Guide to Trees and Shrubs 2nd Edition (Petrides 1958)



- Newcombs Wildflower Guide (Newcomb, 1977)
- ROM Field Guide to Wildflowers of Ontario (Dickinson *et al.* 2004)
- Wetland Plants of Ontario (Newmaster et al. 1997)

4 Results

Laboratory results from ALS Laboratory Group for the 2010 Assessments are summarized in Appendix D and all results from the 1999 Assessments are summarized in Appendix E. Site photos from both 1999 and 2010 are included in Appendix H. The Certificate of Analysis from ALS Laboratory Group is attached in Appendix I.

4.1 Blind Creek

4.1.1 Sites Not Reassessed in 2010

The following sites in the Blind Creek watershed were sampled in 1999 but not selected for resampling in 2010:

- Site 1: TransCanada Pipeline, Forestry Access Road Running Northwest, Kilometre 4.5
- Site 2: Forestry Access Road Running Northwest, Kilometre 4.0
- Site 3: Forestry Access Road Running Northwest, Kilometre 3.5
- Site 4: Mrakic Road, Upstream 200 Meters of CN Bridge
- Site 5: Forestry Access Road Running Northwest, East Arm, Kilometre 4.0
- Site 6: Forestry Access Road Running Northwest, East Arm, Kilometre 4.25
- Site 7: Highway 11/17 Bridge
- Site 8: Blind Creek Drive, South of Lakeshore Drive

Laboratory results and field observations from 1999 are located in Appendix E

4.1.2 Site 9: Highway 11/17, West Tributary

Location Reference for Site 9			
Location Description	Located off of Highway 11/17 downstream		
UTM Coordinates	Northing 5374449/ Easting 348862		
Altitude/Elevation	230 metres above sea level		



Field Measurements for Site 9				
		Date: August 4, 2010		
Parameter	Unit	Time: 1:00 pm		
Water Temperature	°C	23.28		
Conductivity	μS/cm	198		
Dissolved Oxygen	mg/L	7.87		
Dissolved Oxygen	%	92.4		
pH		7.88		
Air Temperature	°C	29		
Channel Width	m	2.4		
Channel Depth	m	0.21		
Velocity	m/s	0.08		

Laboratory Water Quality Results for Site 9			
Carrie ag		Date: August 4, 2010	
Parameter	Unit	Time: 1:00 pm	
Bacteriological		•	
Escherichia Coli	MPN/100mL	88	
Total Coliforms	MPN/100mL	> 2420	
Physical		•	
Conductivity (EC)	μS/cm	191	
Total Dissolved Solids	mg/L	135	
Turbidity	NTU	1.62	
Nutrients		•	
Ammonia-N, Total	mg/L	< 0.020	
Chloride (Cl)	mg/L	3.28	
Nitrate-N (NO3-N)	mg/L	< 0.030	
Nitrite-N (NO2-N)	mg/L	< 0.020	
Phosphorus (P)-Total	mg/L	0.0086	
Sulphate (SO4)	mg/L	1.50	
Metals	<u>-</u>	•	
Aluminum (Al)	mg/L	0.038	
Cadmium (Cd)	mg/L	< 0.000090	
Copper (Cu)	mg/L	< 0.0010	
Iron (Fe)	mg/L	0.418	
Lead (Pb)	mg/L	< 0.0010	

^{*}Bold #'s indicate exceedance of PWQO guidelines



Flora Observed at Site 9 FEC V-Type: V-6: Trembling Aspen (White Birch)- Balsam Fir/ Mountain Maple Dominant Species *				
			Species	
			Trees	Trembling Aspen
	Balsam Fir			
Shrubs	Speckled Alder			
	Sweet Gale*			
	Red Currant			
Ground Cover	Pearly Everlasting			
	Golden Hawkweed			
	Lady Fern			
	Moss			
	Marsh Marigold			
	Slender White Aster			
	Dark Green Bulrush			
	Canada Goldenrod*			
	Swamp Milkweed			
	Blue Joint Grass			
	Water Hemlock			
Aquatic Macrophytes and Algae	Water Plantain			
	Algae			

Fauna Observed at Site 9				
Species		# Observed		
Birds	-	-		
Mammals	-	-		
Amphibians	-	-		
Fish	Minnows	>10		
Mollusca	-	-		
Crustaceans	-	-		
Insects	Water Striders	>10		
Other	Leech	1		

Substrate Observations for Site 9		Soil Pit Observations	
Percentage Shaded	5-10%	Soil	Organics, loam and road
Substrate	Cobbles, bedrock and	Characteristics	fill.
Classification	boulders.		
Abundance of aquatic	Algae abundant.		
vegetation			

Site 9 for the Blind Creek watershed was located downstream of Highway 11/17. Parking was available one kilometre away from the site. The two upstream culverts were perched 30 centimetres above the water and algae growth was abundant on the downstream sides of the culverts. The creek was narrow with sweet gale and speckled alder on either side.



There was swift flow in the relatively shallow channel and considerable suspended matter with large boulders and cobble somewhat obstructing flow. Bedrock was also visible in a portion of the channel.

Results and Discussion

Site 9 was in good condition at the time of sampling, exceeding one PWQO parameter in 2010. Iron exceeded PWQO criterion (0.3 mg/L) with a concentration of 0.418 mg/L. Total coliforms do not currently have a PWQO; however, prior to 1994 the PWQO objective was 1,000 MPN/100 mL, which was exceeded at Site 9 in 2010 with a concentration greater than 2,420 MPN/100 mL.

4.1.3 Site 10: Highway 11/17, East Tributary

Location Reference for Site 10		
Location Description	Located off of Highway 11/17	
UTM Coordinates	Northing 5374650/ Easting 348973	
Altitude/Elevation	227 metres above sea level	

Field Measurements for Site 10				
		Date: August 10, 2010		
		Time:		
Parameter	Unit	2:10 pm to 2:30 pm		
Water Temperature	°C	21.07		
Conductivity	μS/cm	123		
Dissolved Oxygen	mg/L	8.35		
Dissolved Oxygen	%	93.8		
pН		7.92		
Air Temperature	°C	30		
Channel Width	m	1.8		
Channel Depth	m	0.21		
Velocity	m/s	No flow		



Laboratory Water Quality Results from Site 10				
		Date: August 10 2010		
Parameter	Unit	Time: 2:10 pm		
Bacteriological				
Escherichia Coli	MPN/100mL	110		
Total Coliforms	MPN/100mL	> 2420		
Physical				
Conductivity (EC)	μS/cm	118		
Total Dissolved Solids	mg/L	90		
Turbidity	NTU	1.16		
Nutrients				
Ammonia-N, Total	mg/L	< 0.020		
Chloride (Cl)	mg/L	2.31		
Nitrate-N (NO3-N)	mg/L	0.126		
Nitrite-N (NO2-N)	mg/L	< 0.020		
Phosphorus (P)-Total	mg/L	0.0110		
Sulphate (SO4)	mg/L	1.56		
Metals				
Aluminum (Al)	mg/L	0.017		
Cadmium (Cd)	mg/L	<0.000090		
Copper (Cu)	mg/L	< 0.0010		
Iron (Fe)	mg/L	0.229		
Lead (Pb)	mg/L	< 0.0010		

^{*}Bold #'s indicate exceedance of PWQO guidelines

Flora Observed at Site 10	
FEC V-Type: NA	
Dominant Species *	
Species	
Trees	Black Ash
	Balsam Fir
	Pin Cherry
Shrubs	Speckled Alder*
	Wild Red Raspberry
	Sweet Gale*
	Bog Willow
Ground Cover Canada Goldenrod	
	Purple Stemmed Aster
	Bog Willow
	Evening Primrose
	Reed Canary
	Ostrich Fern
	Spike Rush
	Green Sedge
Aquatic Macrophytes and Algae	Slender Naiad, Water Nymph
	Floating Leaved Pond Weed
	Water Plantain
	Great Water Dock



Fauna Observed at Site 10				
Species		# Observed		
Birds	-	-		
Mammals	-	-		
Amphibians	Frog	1		
Fish	Minnows	>10		
Mollusca	-	-		
Crustaceans	-	-		
Insects	Water Striders	>10		
Other	-	-		

Substrate Observations from Site 10		Soil Pit Observations	
Percentage Shaded	0-25%	Soil	Thick organic layer,
Substrate	Sand, muck and cobble	Characteristics	overlying loam.
Classification			
Abundance of aquatic	High density of emergent,		
vegetation	low density of submergent.		

Site 10 was located downstream of Highway 11/17 on the tributary east of Site 9. This site was characterized by a small drop from the concrete structure into the channel below. The water in the structure was shallow with almost no flow. This was likely in response to beaver activity upstream. Downstream from the structure there was a relatively deep, nearly stagnant pool. The pool then narrowed into a small channel where the sampling was conducted. The substrate consisted of sand with organic material and cobble. The terrestrial vegetation surrounding the site was thick and diverse relative to other locations with shrubs and sedges being the dominant vegetation and sweet gale being the dominant species. Emergent aquatic vegetation was also abundant at this site with water plantain and floating leaved pondweed surrounding the pool.

Results and Discussion

Site 10 exceeded the PWQO criteria for one parameter in 2010. *E. coli* exceeded PWQO criterion (100 MPN/100 mL) with a concentration of 110 MPN/100mL. Total coliforms exceeded the pre-1994 PWQO (1,000 MPN/100 mL) with a concentration greater than 2,420 MPN/100 mL. This site had nearly stagnant water which may have contributed to the high *E. coli* concentrations. With exception to bacteriological parameters, all other laboratory results and field measurements indicated that Site 10 was in relatively good condition at the time of sampling.



4.1.4 Site 11: Lakeshore Drive, Downstream

Location Reference for Site 11		
Location Description	Located off of Lakeshore Drive	
UTM Coordinates	Northing 5374245/ Easting 349466	
Altitude/Elevation	204 metres above sea level	

Field Measurements for Site 11		
		Date:
		August 10, 2010
		Time:
Parameter	Unit	12:30 pm to 1:00 pm
Water Temperature	°C	21.58
Conductivity	μS/cm	196
Dissolved Oxygen	mg/L	8.21
Dissolved Oxygen	%	93.4
pH		7.96
Air Temperature	°C	29
Channel Width		In flowing channel 1.1
	m	Stream bed 6.4
Channel Depth	m	0.21
Velocity	m/s	0.07

Laboratory Water Quality Results for Site 11		
		Date: August 10, 2010
Parameter	Unit	Time: 12:30 pm
Bacteriological		
Escherichia Coli	MPN/100mL	110
Total Coliforms	MPN/100mL	> 2420
Physical		
Conductivity (EC)	μS/cm	192
Total Dissolved Solids	mg/L	138
Turbidity	NTU	1.67
Nutrients		
Ammonia-N, Total	mg/L	< 0.020
Chloride (Cl)	mg/L	5.24
Nitrate-N (NO3-N)	mg/L	0.042
Nitrite-N (NO2-N)	mg/L	< 0.020
Phosphorus (P)-Total	mg/L	0.0119
Sulphate (SO4)	mg/L	1.59
Metals		
Aluminum (Al)	mg/L	0.039
Cadmium (Cd)	mg/L	< 0.000090
Copper (Cu)	mg/L	0.0013
Iron (Fe)	mg/L	0.562
Lead (Pb)	mg/L	< 0.0010

^{*}Bold #'s indicate exceedance of PWQO guidelines



Flora Observed at Site 11	
FEC V-Type: V-4: White Birch Hardwood and Mixedwood	
Dominant Species *	
Species	
Trees	White Birch
Shrubs	Speckled Alder*
	Mountain Maple
	Wild Rose
	Mountain Ash
Ground Cover	Slender White Aster
	Redtop Grass
	Canada Goldenrod
	Cow Vetch
	Golden Hawkweed
	Fireweed
	Large Leaved Aster
	Dark Green Bulrush
Aquatic Macrophytes and Algae	Slender Naiad, Water Nymph
	Floating Leaved Pond Weed
	Water Plantain
	Great Water Dock

Fauna Observed at Site 11		
Species		# Observed
Birds	-	-
Mammals	-	-
Amphibians	-	-
Fish	-	-
Mollusca	-	-
Crustaceans	-	-
Insects	-	-
Other	-	-

Substrate Observations from Site 11		Soil Pit Observations	
Percentage Shaded	0-25%	Soil	Thick organic
Substrate	Bedrock and some cobble.	Characteristics	layer, overlying
Classification			loam.
Abundance of aquatic	High density of emergent, low		
vegetation	density of submergent.		

Site 11 of Blind Creek was characterized by a very large structure situated on bedrock. This site was relatively difficult to access due to private property on either side. The soil consisted of sand overlying bedrock. Speckled alder was the dominant terrestrial shrub with many herbs also present. Due to the bedrock substrate there was little aquatic vegetation at the site. Scattered patches of algae were the only aquatic plants observed.



Results and Discussion

Site 11 exceeded PWQO criteria for two parameters in 2010. *E. coli* exceeded PWQO criterion (100 MPN/100 mL) with a concentration of 110 MPN/100 mL and iron exceeded PWQO criterion (0.3 mg/L) with a concentration of 0.56 mg/L. Total coliforms exceeded the pre-1994 PWQO criterion (1,000 MPN/100 mL) with a concentration greater than 2,420 MPN/100 mL. All other laboratory results and field measurements indicate that, with the exception to bacteriological parameters, this site was in relatively good condition at the time of sampling.

4.1.5 Site 12: Confluence with Lake Superior

Location Reference for Site 12		
Location Description	Confluence with Lake Superior, access gained through private	
	property	
UTM Coordinates	Northing 5373877/ Easting 349676	
Altitude/Elevation	184 metres above sea level	

Field Measurements for Site 12		
		Date: August 10, 2010
Parameter	Unit	Time: 2:10 pm to 2:30 pm
Water Temperature	°C	20.03
Conductivity	μS/cm	203
Dissolved Oxygen	mg/L	8.97
Dissolved Oxygen	%	98.7
pH		7.78
Air Temperature	°C	27
Channel Width	m	2.2
Channel Depth	m	0.17
Velocity	m/s	0.1

Laboratory Water Quality Results for Site 12			
		Date: August 9, 2010	
Parameter	Unit	Time: 12:30 pm	
Bacteriological			
Escherichia Coli	MPN/100mL	26	
Total Coliforms	MPN/100mL	> 2420	
Physical			
Conductivity (EC)	μS/cm	215	
Total Dissolved Solids	mg/L	149	
Turbidity	NTU	0.65	
Nutrients			
Ammonia-N, Total	mg/L	< 0.020	
Chloride (Cl)	mg/L	6.52	
Nitrate-N (NO3-N)	mg/L	0.103	
Nitrite-N (NO2-N)	mg/L	< 0.020	
Phosphorus (P)-Total	mg/L	0.0051	
Sulphate (SO4)	mg/L	1.39	



Metals		
Aluminum (Al)	mg/L	0.014
Cadmium (Cd)	mg/L	< 0.000090
Copper (Cu)	mg/L	0.0017
Iron (Fe)	mg/L	0.156
Lead (Pb)	mg/L	< 0.0010

^{*}Bold #'s indicate exceedance of PWQO guidelines

Flora Observed at Site 12	
FEC V-Type: V-19 Black Spruce Mixedwood/ Herb Rich	
Dominant Species *	
Species	
Trees	Black Spruce
Shrubs	Ninebark
	Wild Red Raspberry
	Sweet Gale*
	Slender Willow
Ground Cover	Hawkweed
	Jewelweed
	Ox-eye Daisy
	Red Osier Dogwood
	Yarrow
	Balsam Willow
	Swamp Milkweed
	Cow Vetch
	Canada Goldenrod
	Evening Primrose
	Purple Stemmed Aster
	Lady's Thumb
	Bell Flower
	Slender White Aster
Aquatic Macrophytes and Algae	Algae

Fauna Observed at Site 12			
Species		# Observed	
Birds	Ducks	4	
Mammals	-	-	
Amphibians	-	-	
Fish	Minnows	>10	
Mollusca	-	-	
Crustaceans	-	-	
Insects	-	-	
Other	-	-	



Substrate Observations from Site 12		Soil Pit Observations	
Percentage Shaded	0-25%	Soil	Sand and gravel
Substrate	Bedrock and Cobble	Characteristics	
Classification			
Abundance of aquatic	High density of Algae.		
vegetation	_		

Site 12, the Lake Superior confluence, was located on private property. This site was characterized by cobble and boulders both in the channel and on the banks adjacent to the site. The channel was shallow, with very little water flowing from the creek into Lake Superior. The substrate was nearly covered with thin filamentous algae. The vegetation above the cobble beach was unique to this location and not observed elsewhere at any of the 2010 watershed assessments. Shrub growth was thick and ninebark was the dominant species. Creeping bellflower was also abundant and black spruce was observed upstream from the site.

Results and Discussion

Site 12 was in good condition at the time of sampling with no parameters exceeding current PWQO criteria on August 9, 2010. Total coliforms exceeded the pre-1994 PWQO (1,000 MPN/100 mL) with a concentration greater than 2,420 MPN/100 mL. All other laboratory results and field measurements indicated that, with the exception to bacteriological parameters, this site was in relatively good condition at the time of sampling.



4.1.6 Overall Site Summary

Table 4.0: Su	Table 4.0: Summary of 2010 Blind Creek Field Measurements				
		Blind Creek Site #9	Blind Creek Site #10	Blind Creek Site #11	Blind Creek Site #12
Parameter	Unit	Date: August 10 2010	Date: August 10, 2010	Date: August 10, 2010	Date: August 10, 2010
		Time: 1:00 pm	Time: 2:10 pm	Time: 12:30 pm	Time: 2:10 pm
Water Temperature	°C	23.28	21.07	21.58	20.03
Conductivity	μS/cm	198	123	196	203
Dissolved Oxygen	mg/L	7.87	8.35	8.21	9.87
Dissolved Oxygen	%	92.4	93.8	93.4	89.7
pН		7.88	7.92	7.96	7.78
Air Temperature	°C	29	30	29	27
Channel Width	m	2.4	1.8	1.1	2.2
Channel Depth	m	0.21	0.21	0.21	0.17
Velocity	m/s	0.08	No flow	0.07	0.1

Summary of Averages for 1999 and 2010 Blind Creek Field Measurements			
Parameter	Unit	Averages for all 1999 Data	Averages for all 2010 Data
Water Temperature	°C	20.00	21.49
Conductivity	μS/cm	182	180
Dissolved Oxygen	mg/L	8.00	8.35
Dissolved Oxygen	%	NA	94.58
pH		7.25	7.89
Air Temperature	°C	26.13	28.75
Channel Width	m	NA	2.13
Channel Depth	m	0.17	0.2
Velocity	m/s	NA	0.06

Summary of 2010	Summary of 2010 Blind Creek Laboratory Results				
		Blind Creek Site #9	Blind Creek Site #10	Blind Creek Site #11	Blind Creek Site #12
		Date:	Date:	Date:	Date:
		August 10, 2010	August 10 2010	August 10, 2010	August 10, 2010
		Time:	Time:	Time:	Time:
Parameter	Unit	1:00 pm	2:10 pm	12:30 pm	12:30 pm
Bacteriological Tes	ts				
Escherichia Coli	MPN/100mL	88	110	110	26
Total Coliforms	MPN/100mL	> 2420	> 2420	> 2420	> 2420
Physical Tests					
Conductivity (EC)	μS/cm	191	118	192	215
Total Dissolved					
Solids	mg/L	135	90	138	149
Turbidity	NTU	1.62	1.16	1.67	0.65



Anions and Nutrier	ıts				
Ammonia-N, Total	mg/L	< 0.020	< 0.020	< 0.020	< 0.020
Chloride (Cl)	mg/L	3.28	2.31	5.24	6.52
Nitrate-N (NO3-					
N)	mg/L	< 0.030	0.126	0.042	0.103
Nitrite-N (NO2-N)	mg/L	< 0.020	< 0.020	< 0.020	< 0.020
Phosphorus (P)	mg/L	0.0086	0.0110	0.0119	0.0051
Sulphate (SO4)	mg/L	1.50	1.56	1.59	1.39
Total Metals					
Aluminum (Al)	mg/L	0.038	0.017	0.039	0.014
Cadmium (Cd)	mg/L	< 0.000090	< 0.000090	< 0.000090	< 0.000090
Copper (Cu)	mg/L	< 0.0010	< 0.0010	0.0013	0.0017
Iron (Fe)	mg/L	0.418	0.229	0.562	0.156
Lead (Pb)	mg/L	< 0.0010	< 0.0010	< 0.0010	< 0.0010

^{*}Bold #'s indicate exceedance of PWQO guidelines

Summary of 1999 and 2010 Blind Creek Laboratory Results			
Parameter	Unit	Averages from all 1999 Samples	Averages from all 2010 Samples
Bacteriological		1	•
Escherichia Coli	MPN/100mL	65.7	83.5
Total Coliforms	MPN/100mL	NA	> 2420
Physical			
Conductivity (EC)	μS/cm	NA	179
Total Dissolved Solids	mg/L	NA	128
Turbidity	NTU	3.0	1.275
Nutrients			
Ammonia-N, Total	mg/L	NA	< 0.020
Chloride (Cl)	mg/L	NA	4.3375
Nitrate-N (NO3-N)	mg/L	NA	0.090333
Nitrite-N (NO2-N)	mg/L	NA	< 0.020
Phosphorus (P)-Total	mg/L	0.062	0.009
Sulphate (SO4)	mg/L	NA	1.51
Metals			
Aluminum (Al)	mg/L	NA	0.027
Cadmium (Cd)	mg/L	< 0.0002	< 0.000090
Copper (Cu)	mg/L	NA	0.0015
Iron (Fe)	mg/L	1.35	0.34
Lead (Pb)	mg/L	0.0001	< 0.0010

^{*}Bold #'s indicate exceedance of PWQO guidelines

During the 2010 sampling period Blind Creek appeared to be in good health. Total coliform was the only parameter to consistently exceed pre-1994 PWQO (1,000 MPN/100 mL) criterion at all sampling locations. Water quality averages from 1999 and 2010 did not indicate any significant changes to water quality within the Blind Creek watershed.



4.2 Wild Goose Creek

4.2.1 Sites Not Reassessed in 2010

The following sites in the Blind Creek watershed were sampled in 1999 but not selected for resampling in 2010:

- Site 1: Lakeshore Drive, Upstream Culvert
- Site 2: CN Railroad Tracks, Downstream Southwest of Bridge on Highway 11/17
- Site 3: Mrakic Road, Upstream 1 Kilometre West of CN Bridge on Highway 11/17
- Site 4: Forestry Access Road Running Northwest, Kilometre 3.5
- Site 5: Forestry Access Road Running Northwest, Kilometre 4.0
- Site 6: TransCanada Pipeline, 300 Metres Northwest of Savela House

Laboratory results and field observations from 1999 are located in Appendix E

4.2.2 Site 7: Confluence with Lake Superior

Location Reference for Site 7		
Location Description	Confluence with Lake Superior	
UTM Coordinates	Northing 5372934/ Easting 347383	
Altitude/Elevation	184 metres above sea level	

Field Measurements for Site 7		
	Unit	Date: August 9 2010
Parameter	Ollit	Time: 12:40 pm
Water Temperature	°C	20.75
Conductivity	μS/cm	223
Dissolved Oxygen	mg/L	7.19
Dissolved Oxygen	%	80.0
pH		7.66
Air Temperature	°C	30
Channel Width	m	11.9
Channel Depth	m	0.67
Velocity	m/s	No flow

Laboratory Water Quality Results for Site 7			
	Unit	Date: August 9, 2010	
Parameter	Oilit	Time: 12:40 pm	
Bacteriological			
Escherichia Coli	MPN/100mL	120	
Total Coliforms	MPN/100mL	> 2420	
Physical			
Conductivity (EC)	μS/cm	226	
Total Dissolved Solids	mg/L	151	
Turbidity	NTU	1.63	



Nutrients		
Ammonia-N, Total	mg/L	< 0.020
Chloride (Cl)	mg/L	11.7
Nitrate-N (NO3-N)	mg/L	0.050
Nitrite-N (NO2-N)	mg/L	< 0.020
Phosphorus (P)-Total	mg/L	0.0140
Sulphate (SO4)	mg/L	2.14
Metals		
Aluminum (Al)	mg/L	0.082
Cadmium (Cd)	mg/L	< 0.000090
Copper (Cu)	mg/L	0.0022
Iron (Fe)	mg/L	0.635
Lead (Pb)	mg/L	< 0.0010

^{*}Bold #'s indicate exceedance of PWQO guidelines

Flora Observed at Site 7	
FEC V-Type: NA	
Dominant Species *	
Species	
Trees	White Birch
	White Spruce
Shrubs	Speckled Alder
Ground Cover	Canada Goldenrod
	Evening Primrose
Aquatic Macrophytes and Algae	Floating Leaved Pondweed
	Cattail
	Vasey's Pondweed

Fauna Observed at Site 7		
Species		# Observed
Birds	Seagulls	>10
Mammals	-	-
Amphibians	Leopard frog	1
Fish	Minnows	>10
Mollusca	-	-
Crustaceans	-	-
Insects	-	-
Other	-	-

Substrate Observatio	ns for Site 7	Soil Pit Obse	ervations
Percentage Shaded	5-10%	Soil	Sandy beach
Substrate	Sandy clay	Characteris	
Classification		tics	
Abundance of aquatic	Abundant, thick matted		
vegetation	vegetation just downstream		
	of sampling site.		



Site 7, the confluence with Lake Superior, was located on private property. This site was characterized by a large pool of water just before the confluence. On the west bank there was abundant shrub growth with some larger trees present. The substrate of the sampling site was entirely sand and silts causing the water to appear murky. Low water levels had caused sand to surround the mouth of the confluence, which reduced flow into a small channel cutting through the sand. While at the sight, one of the local residents also mentioned that swimmers itch was known to be present in the area

Results and Discussion

Site 7 exceeded two PWQO parameters in 2010. *E. coli* exceeded PWQO criterion (100 MPN/100 mL) with a concentration of 120 MPN/100 mL and iron exceeded PWQO criterion (0.3 mg/L) with a concentration of 0.64 mg/L. Total coliforms exceeded pre-1994 the PWQO criterion (1,000 MPN/100 mL) with a concentration greater than 2,420 MPN/100 mL.

This site had nearly stagnant water and was located adjacent to a residential area. The high *E. coli* and coliform concentrations source was not readily apparent. The iron concentration was slightly higher than other sites but was still relatively low and likely a result of natural processes.

4.2.3 Site 8: Lakeshore Drive, Downstream

Location Reference for Site 8	
Location Description	Located off of Lakeshore Drive
UTM Coordinates	Northing 5373174/ Easting 347337
Altitude/Elevation	195 metres above sea level

Field Measurements for Site 8		
		Date: August 4, 2010
Parameter	Unit	Time: 11:15 am
Water Temperature	°C	21.4
Conductivity	μS/cm	175
Dissolved Oxygen	mg/L	7.74
Dissolved Oxygen	%	86.9
pН		7.79
Air Temperature	°C	25
Channel Width	m	2.4
Channel Depth	m	0.24
Velocity	m/s	0.09



Laboratory Water Quality Results for Site 8		
		Date: August 4, 2010
Parameter	Unit	Time: 11:15 am
Bacteriological		·
Escherichia Coli	MPN/100mL	31
Total Coliforms	MPN/100mL	> 2420
Physical		
Conductivity (EC)	μS/cm	172
Total Dissolved Solids	mg/L	114
Turbidity	NTU	0.42
Nutrients		
Ammonia-N, Total	mg/L	< 0.020
Chloride (Cl)	mg/L	6.76
Nitrate-N (NO3-N)	mg/L	0.057
Nitrite-N (NO2-N)	mg/L	< 0.020
Phosphorus (P)-Total	mg/L	< 0.0050
Sulphate (SO4)	mg/L	1.66
Metals		
Aluminum (Al)	mg/L	0.014
Cadmium (Cd)	mg/L	<0.000090
Copper (Cu)	mg/L	0.0017
Iron (Fe)	mg/L	< 0.050
Lead (Pb)	mg/L	< 0.0010

^{*}Bold #'s indicate exceedance of PWQO guidelines

Flora Observed at Site 8	
FEC V-Type: V-1 Balsam Poplar Hard	dwood and Mixedwood
Dominant Species *	
Species	
Trees	Balsam Fir
	Black Ash
	White Birch
Shrubs	Green Alder*
Ground Cover	Fowl Meadow Grass
	Red Top Grass
	Wire Grass
	Reed Canary Grass
	Hawkweed
	Slender White Aster
	Swamp Milkweed
	Jewelweed
	Cow Vetch
	Dark Green Bulrush
	Horsetail
	Canada Goldenrod
Aquatic Macrophytes and Algae	Algae
	Starwort



Fauna Observed at Site 8		
Species		# Observed
Birds	-	-
Mammals	-	-
Amphibians	Green Frog	-
Fish	Speckled Trout	>5
Mollusca	-	-
Crustaceans	-	-
Insects	-	-
Other	-	-

Substrate Observations for Site 8		Soil Pit Observations	
Percentage Shaded	25-50%	Soil	Thin organic overlying
Substrate	Cobble and gravel	Characteristics	bedrock
Classification			
Abundance of aquatic	Low density		
vegetation			

Site 8 of the Wild Goose Creek watershed was located off Lakeshore Drive. This site was characterized by a bedrock substrate upstream followed by a sandy cobble substrate downstream from the culvert. Vegetation at this site was approximately one metre back from the shore due to the presence of large boulders and cobble. The vegetation that was growing in the area was largely shrub dominated with slender willow and alder. Large quantities of brook trout and rainbow trout were observed. Flow was swift and the water was very clear. No photo documentation was collected in 1999.

Results and Discussion

Site 8 was in good condition at the time of sampling with no parameters exceeding current PWQO criteria on August 4, 2010. Total coliforms exceeded the pre-1994 PWQO (1,000 MPN/100 mL) with a concentration greater than 2,420 MPN/100 mL.

4.2.4 Site 9: Highway 11/17, Downstream

Location Reference for Site 9	
Location Description	Located downstream side of Highway 11/17
UTM Coordinates	Northing 5374290/ Easting 347529
Altitude/Elevation	248 metres above sea level



Field Measurements for Site 9		
		Date: August 9 2010
Parameter	Unit	Time: 1:40 pm to 2:30 pm
Water Temperature	°C	21.10
Conductivity	μS/cm	154
Dissolved Oxygen	mg/L	8.32
Dissolved Oxygen	%	93.2
pН		7.58
Air Temperature	°C	30
Channel Width	m	1.5
Channel Depth	m	0.14
Velocity	m/s	No Flow

Laboratory Water Quality Results for Site 9		
Laboratory Water Quanty Result	S for Site 7	Date: August 9, 2010
Parameter	Unit	Time: 1:40 pm
Bacteriological	3333	
Escherichia Coli	MPN/100mL	8
Total Coliforms	MPN/100mL	1700
Physical	•	·
Conductivity (EC)	μS/cm	161
Total Dissolved Solids	mg/L	137
Turbidity	NTU	1.63
Nutrients		·
Ammonia-N, Total	mg/L	< 0.020
Chloride (Cl)	mg/L	2.68
Nitrate-N (NO3-N)	mg/L	0.057
Nitrite-N (NO2-N)	mg/L	< 0.020
Phosphorus (P)-Total	mg/L	0.0206
Sulphate (SO4)	mg/L	0.67
Metals		
Aluminum (Al)	mg/L	0.027
Cadmium (Cd)	mg/L	< 0.000090
Copper (Cu)	mg/L	< 0.0010
Iron (Fe)	mg/L	1.18
Lead (Pb)	mg/L	< 0.0010

^{*}Bold #'s indicate exceedance of PWQO guidelines

Flora Observed at Site 9	
FEC V-Type: V-9 Trembling Aspen Mixedwood	
Dominant Species *	
Species	
Trees	Black Ash
	Balsam Poplar
	Trembling Aspen
	White Birch
	Balsam Fir
	White Spruce



Shrubs	Speckled Alder
Sili ubs	-
	Wild Rose
	Slender Willow
Ground Cover	Canada Goldenrod
	Evening Primrose
	Swamp Milkweed
	Joe-Pye Weed
	Green Sedge
	Wild Mint
	Purple Stemmed Aster
	Slender White Aster
	Drooping Woodreep
	Wooly Blue Violet
	Marsh Timothy
	Water Hemlock
	Sensitive Fern
	Bracken Fern
Aquatic Macrophytes and Algae	Water Plantain
	Algae

Fauna Observed at Site 9				
Species		# Observed		
Birds	Seagulls	>10		
Mammals	-	-		
Amphibians	Leopard frog	1		
Fish	Minnows	>10		
Mollusca	-	-		
Crustaceans	-	-		
Insects	-	-		
Other	-	-		

Substrate Observations for Site 9		Soil Pit Observations	
Percentage Shaded	5-10%	Soil	Sand beach
Substrate	Sandy clay	Characteristics	
Classification			
Abundance of aquatic	Abundant, thick matted vegetation		
vegetation	just downstream of sampling site.		

Site 9 was located downstream of Highway 11/17. This site was characterized by a small drop from the concrete structure into a large pool. The pool was nearly stagnant, flowing into the small channel where the sampling site was located. Substrate was characterized by silt covered boulders and an abundance of algae but low abundance of other aquatic vegetation. Boulders with woody debris trapped throughout were downstream from the sampling site. The vegetation consisted of grasses and sedges with birch, poplar and ash trees scattered throughout the area, providing little to no shade over the stream. Many of



the poplars were dead, possibly due to a prior flood event. The water was slightly murky at the sampling site with no flow.

Results and Discussion

Site 9 was in good condition at the time of sampling with one parameter exceeding current PWQO criteria in 2010. Iron exceededed PWQO criterion (0.3 mg/L) with a concentration of 1.18 mg/L. The high iron concentration was likely from natural processes. Total coliforms exceed the pre-1994 PWQO (1,000 MPN/100 mL) with a concentration greater than 1,700 MPN/100 mL. This was the lowest coliform concentration observed in both the Wild Goose Creek and Blind Creek 2010 assessments.

4.2.5 Overall Site Summary

Table 5.0: Summary of 2010 Wild Goose Creek Field Measurements				
		Wild Goose Creek Site #7	Wild Goose Creek Site #8	Wild Goose Creek Site #9
	Unit	Date: August 9, 2010	Date: August 4, 2010	Date: August 9, 2010
Parameter		Time: 12:40 pm	Time: 11:15 am	Time: 1:40 pm
Water Temperature	°C	20.75	21.4	21.10
Conductivity	μS/cm	223	175	154
Dissolved Oxygen	mg/L	7.19	7.74	8.32
Dissolved Oxygen	%	80.0	86.9	93.2
pН		7.66	7.79	7.58
Air Temperature	°C	29	25	30
Channel Width	m	2.4	2.4	1.5
Channel Depth	m	0.21	0.24	0.14
Velocity	m/s	No flow	0.09	No flow

Table 5.0: Summary of Averages for 1999 and 2010 Wild Goose Creek Field Measurements				
Parameter	Unit	Averages for all 1999 Data	Averages for all 2010 Data	
Water Temperature	°C	19.04	21.08	
Conductivity	μS/cm	150.41	184	
Dissolved Oxygen	mg/L	8.56	7.75	
Dissolved Oxygen	%	NA	86.7	
pН		7.22	7.68	
Air Temperature	°C	25.38	28	
Channel Width	m	N/A	2.1	
Channel Depth	m	0.23	0.2	
Velocity	m/s	NA	0.03	



Table 5.0: Summary of 2010 Wild Goose Creek Laboratory Results					
·		Wild Goose Creek Site #7	Wild Goose Creek Site #8	Wild Goose Creek Site #9	
		Date:	Date:	Date:	
		August 9, 2010	August 4, 2010	August 9, 2010	
Parameter	Unit	Time: 12:40 pm	Time: 11:15 pm	Time: 1:40 pm	
Bacteriological Tests					
Escherichia Coli	MPN/100mL	120	31	8	
Total Coliforms	MPN/100mL	> 2420	> 2420	1700	
Physical Tests					
Conductivity (EC)	μS/cm	226	172	161	
Total Dissolved Solids	mg/L	151	114	137	
Turbidity	NTU	1.63	0.42	1.63	
Anions and Nutrients					
Ammonia-N, Total	mg/L	< 0.020	< 0.020	< 0.020	
Chloride (Cl)	mg/L	11.7	6.76	2.68	
Nitrate-N (NO3-N)	mg/L	0.050	0.057	0.057	
Nitrite-N (NO2-N)	mg/L	< 0.020	< 0.020	< 0.020	
Phosphorus (P)-Total	mg/L	0.0140	< 0.0050	0.0206	
Sulphate (SO4)	mg/L	2.14	1.66	0.67	
Total Metals					
Aluminum (Al)	mg/L	0.082	0.014	0.027	
Cadmium (Cd)	mg/L	< 0.000090	< 0.000090	< 0.000090	
Copper (Cu)	mg/L	0.0022	0.0017	< 0.0010	
Iron (Fe)	mg/L	0.635	< 0.050	1.18	
Lead (Pb)	mg/L	< 0.0010	< 0.0010	< 0.0010	

^{*}Bold #'s indicate exceedance of PWQO guidelines



Table 7.0: Summary of Averages of 1999 and 2010 Wild Goose Creek							
Laboratory Results							
Parameter	Unit	Averages from all 1999 Samples	Averages from all 2010 Samples				
Bacteriological							
Escherichia Coli	MPN/100mL	22	53				
Total Coliforms	MPN/100mL	NA	>2180				
Physical							
Conductivity (EC)	μS/cm	NA	186.33				
Total Dissolved Solids	mg/L	NA	134				
Turbidity	NTU	1.6	1.23				
Nutrients	Nutrients						
Ammonia-N, Total	mg/L	NA	< 0.020				
Chloride (Cl)	mg/L	NA	7.05				
Nitrate-N (NO3-N)	mg/L	NA	0.05				
Nitrite-N (NO2-N)	mg/L	NA	< 0.020				
Phosphorus (P)-Total	mg/L	0.036	0.01				
Sulphate (SO4)	mg/L	NA	1.49				
Metals							
Aluminum (Al)	mg/L	NA	0.04				
Cadmium (Cd)	mg/L	< 0.0002	< 0.000090				
Copper (Cu)	mg/L	NA	0.002				
Iron (Fe)	mg/L	0.836	0.62				
Lead (Pb)	mg/L	< 0.0010	< 0.0010				

^{*}Bold #'s indicate exceedance of PWQO guidelines

Wild Goose Creek appeared to be in relatively good health regarding nearly all parameters during the 2010 sampling period. The only consistent exceedance observed at the three sampling sites was total coliform concentrations. When comparing water quality averages from 1999 to 2010, no significant changes to the water chemistry were indicated. Due to the inability to overlap sampling sites from 1999 to 2010, only an overall assessment of the watersheds quality could be determined. Site specific changes between 1999 and 2010 could not be assessed.



5 Overall Discussion

Laboratory results from the 2010 Blind Creek and Wild Goose Creek Watershed Assessment Update indicated that both watersheds were in overall good condition with minimal exceedances of the PWQO criteria. Results indicated comparable concentrations between the two watersheds as well as between the two sampling periods.

5.1 Climate

Meteorological data located in Table 1.0, Table 2.0 and Table 3.0 depict that in 2010 higher than average air temperatures and lower than average total precipitation were recorded. The LRCA area of jurisdiction and Thunder Bay District were in a declared Level I Low Water Condition (i.e. received precipitation was between 60-80% of average) for the months of April, July and August and was in a declared Level II Low Water Condition (i.e. received precipitation between 40-60% of average) for the months of May and June. Lower levels of precipitation are known to affect *E. coli* concentrations due to less mixing throughout the water column. From January to July in 1999 the average temperature was 4.26 degrees Celsius, with a total of 183.5 millimetres of precipitation. From January to July in 2010 the average temperature was 4.33 degrees Celsius with a total of 256 millimetres of precipitation. Water temperatures recorded in 2010 ranged from 20.03 degrees Celsius to 23.28 degrees Celsius and water temperatures recorded for 1999 ranged from 13.5 degrees Celsius to 25.5 degrees Celsius.

5.2 Dissolved Oxygen

DO concentrations from the 2010 Blind Creek and Wild Goose Creek watershed sampling were found to be within healthy limits without a single site from either watershed exceeding the PWQO criteria. The average DO concentration in 1999 was 8.28 mg/L and the average in 2010 was 8.05 mg/L, indicating little change in concentrations between the two years.

5.3 Bacteriological

Total coliforms exceeded pre-1994 PWQO criterion (1,000 MPN/100 mL) at every sampling site from both Blind Creek and Wild Goose Creek during the 2010 sampling period. The total coliform concentrations in the Blind Creek watershed were all greater than 2,420 MPN/100 mL. Total coliform concentrations for the Wild Goose Creek watershed ranged from 1,700 MPN/100 mL to greater than 2,420 MPN/100 mL. High total coliform concentrations can be derived from a variety of sources both natural and anthropogenic in origin. The natural niches for members of coliform bacteria range from being fecal specific, such as *E. coli*, to being widely distributed in the water, soil, and vegetation (Leclerc *et al.*, 2001; Rompré *et al.*, 2002). If densities of warm blooded wildlife are high, natural sources of fecal coliforms can often be concentrated in wetlands and along the shorelines of lakes and rivers. Other sources such as human or livestock



waste may also be common and can cause concentrated amounts to occur through runoff or poor waste water management techniques.

5.4 Metals

Laboratory results indicated that iron was the only metal to exceed PWQO criteria in 2010 for both the Wild Goose Creek and Blind Creek watersheds. All other metals were within the PWQO criteria. Iron concentrations reported from the Wild Goose Creek watershed in 2010 ranged from less than 0.050 mg/L to 1.18 mg/L, exceeding PWQO (0.3 mg/L) with an overall average of 0.62 mg/L. These iron concentrations were comparable to the overall average reported from the 1999 Wild Goose Creek sampling (0.836 mg/L) and were higher than the average iron concentration reported from the 2010 Blind Creek sampling (0.34 mg/L). Iron concentrations reported from 2010 Blind Creek sampling ranged from 0.156 mg/L to 0.562 mg/L exceeding PWQO criterion (0.3 mg/L) with an overall average of 0.34 mg/L.

5.5 Nutrients

Laboratory results indicated a decrease in phosphorus concentrations from 1999 to 2010 from both the Wild Goose Creek and Blind Creek watersheds. Phosphorus was not in exceedance at any of the sites for either watershed in 2010, where 1999 Blind Creek sampling reported an average of 0.062 mg/L which exceeded PWQO criterion (0.03 mg/L). The average phosphorus concentration for the Blind Creek watershed in 2010 was 0.009 mg/L and 0.01 mg/L for the Wild Goose Creek watershed.

5.6 pH

pH was not in exceedance of the PWQO criterion of 6.5-8.5 for either watershed in 2010. The Blind Creek watershed was in exceedance of the PWQO criterion for pH in 1999 with a single exceedance of 6.48. The Wild Goose Creek watershed was also in exceedance in 1999 with exceedances between 6.29 and 8.87.



6 Conclusion

In conclusion, water quality analysis completed for the 2010 Blind Creek and Wild Goose Creek Watershed Assessment Updates indicated that both watersheds were in excellent condition with minimal exceedances of PWQO at the time of sampling. The 2010 laboratory results indicated two parameters, iron and total coliforms exceeded PWQO criteria at many of the sites for both watersheds. Total coliforms and iron commonly occur at high concentrations under natural conditions and concentrations reported from the 2010 study were likely from natural processes within the watershed. *E. coli* also exceeded PWQO criterion at Site 7 in the Wild Goose Creek watershed and Sites 10 and 11 in the Blind Creek Watershed.

Comparison of 1999 and 2010 water quality indicated minimal change between the two years. Average values indicated a decrease in iron and phosphorus concentrations from both Blind Creek and Wild Goose Creek in 2010. Any changes in physical parameters reported from 1999 to 2010 (i.e. conductivity, water temperature and depth) were likely caused by natural variation.



7 Recommendations

Upon completion of the 2010 Blind Creek and Wild Goose Creek Watershed Assessment Updates, the following recommendations were made for consideration:

- Staff and funding permitting it is recommended that an update to the 2010 Wild Goose Creek and Blind Creek Watershed Assessments be completed in the next five to ten years.
- To minimize variability in the occurrence of point source contamination, future studies should consider two sampling periods in which both physical and chemical analyses are completed.
- Benthic analysis indicates water quality over an extended period of time and should be considered for future watershed assessments.
- Future documentation of biological attributes should consider the use of transects to quantify site vegetation.

A copy of this report should be provided to the Municipality of Shunia for reference purposes. The Report should be kept on file at the LRCA Administration Office for review by interested parties.

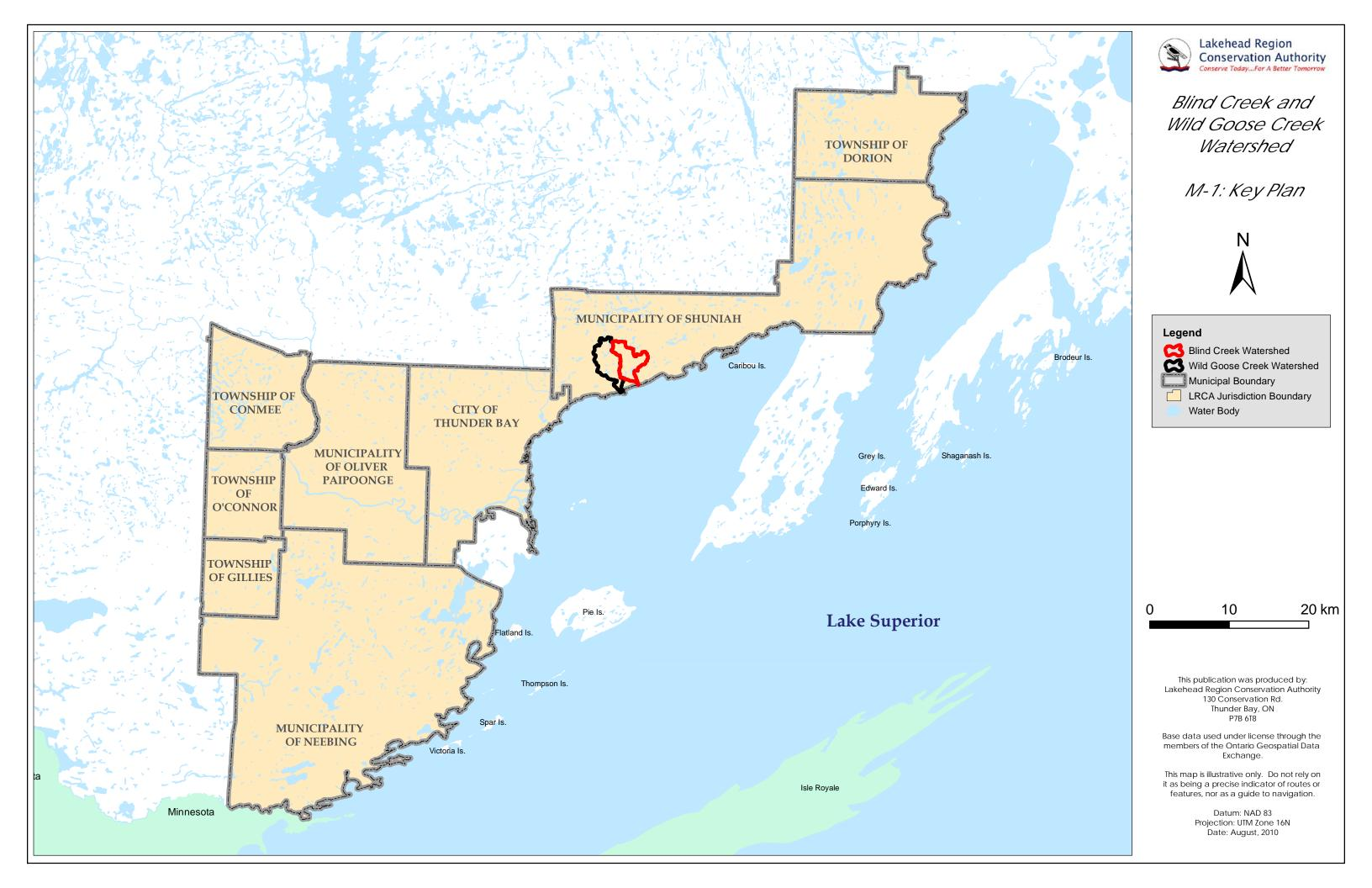


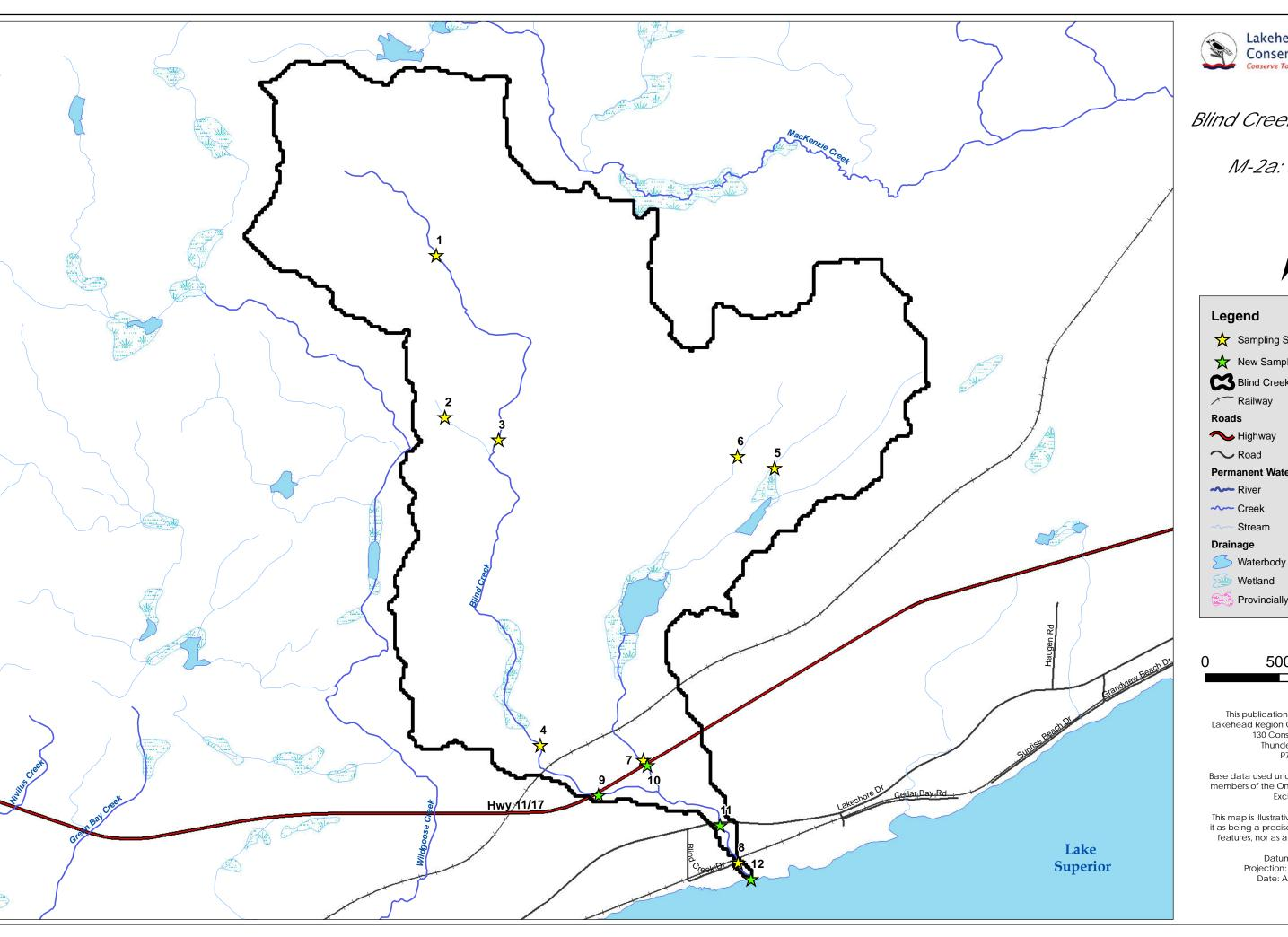
8 References

- CEQE. 1999. Canadian Water Quality Guidelines for the Protection of Aquatics Life: Dissolved Oxygen (Fresh Water). Canadian Council of Ministers of the Environment.
- Dillon Consulting Engineers and Planners.1975. Rosslyn Village Drainage Study, Prepared for the Lakehead Region Conservation Authority. M. M. Dillon Limited.
- Edberg, S.C., Rice, E.W., Karlin, R.J., and Allen, M.J. (2000) *Escherichia coli*: the best biological drinking water indicator for public health protection. J. Appl. Microbiology., 88: 106S–116S.
- Gartner Lee Limited (GLL). 2007. Lake of Bays 2006 Water Quality Monitoring Program. Gartner Lee Limited.
- Hartley, B. 1985. Cedar Falls Conservation Area. Lakehead Region Conservation Authority.
- Hartviksen. C., W. Momot. 1987. Fishes of the Thunder Bay Area of Ontario. A Guide for Identifying and Locating the Local Fish Fauna. Wildwood Publications, R.R. 13, Box 65, Thunder Bay Ontario. P7B 5E4.
- Leclerc, H., Mossel, D.A.A., Edberg, S.C., and Struijk, C.B. (2001) Advances in the bacteriology of the coliform group: their suitability as markers of microbial water safety. Annual Review Microbiology, 55: 201–234.
- TBFN. 2010. Thunder Bay Field Naturalists Birding Page. Retrieved September 2, 2010 from http://www.tbfn.net/birding.htm
- LRCA. 1985. Cedar Falls Conservation Area Master Plan. Lakehead Region Conservation Authority, Thunder Bay Ontario, Canada
- LRCA. 1999. Blind Creek Watershed Study. Lakehead Region Conservation Authority, Thunder Bay Ontario, Canada
- LRCA. 1999. Wild Goose Creek Watershed Study. Lakehead Region Conservation Authority, Thunder Bay Ontario, Canada
- LRCA. 2008. Watershed Characterization Report. Lakehead Region Conservation Authority, Thunder Bay Ontario, Canada
- MNR. 2010. Ontario's Forest Regions. Retrieved September 2, 2010 from http://www.mnr.gov.on.ca/en/Business/Forests/2ColumnSubPage/STEL02_163390.html. Ministry of Natural Resources.
- Rompré, A., Servais, P., Baudart, J., de-Roubin, M., and Laurent, P. (2002) Detection and enumeration of coliforms in drinking water: current methods and emerging approaches. J. Microbiology, 49: 31–54.

36

MAPS





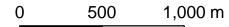


Blind Creek Watershed M-2a: Site Plan





Stream



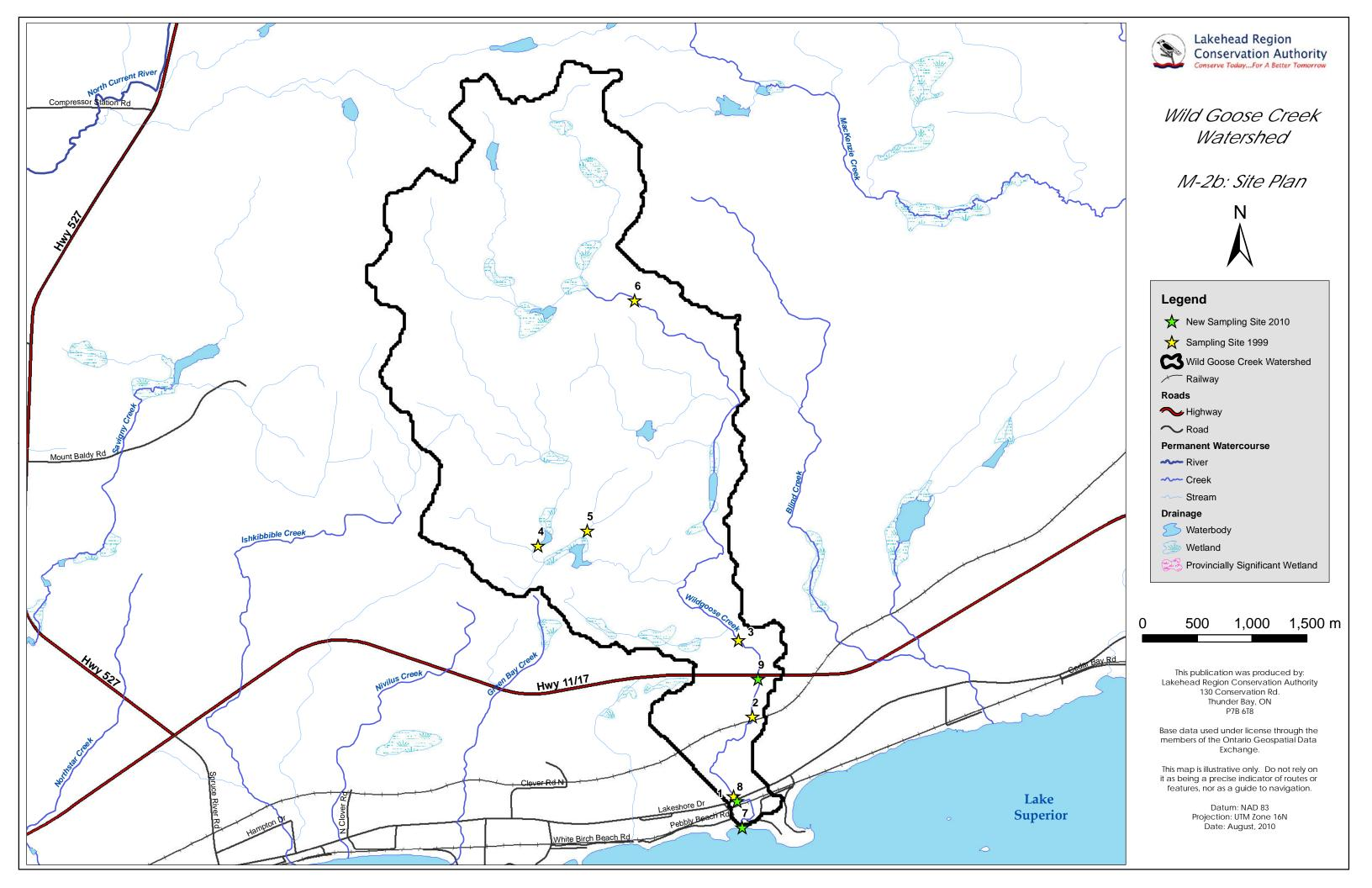
Provincially Significant Wetland

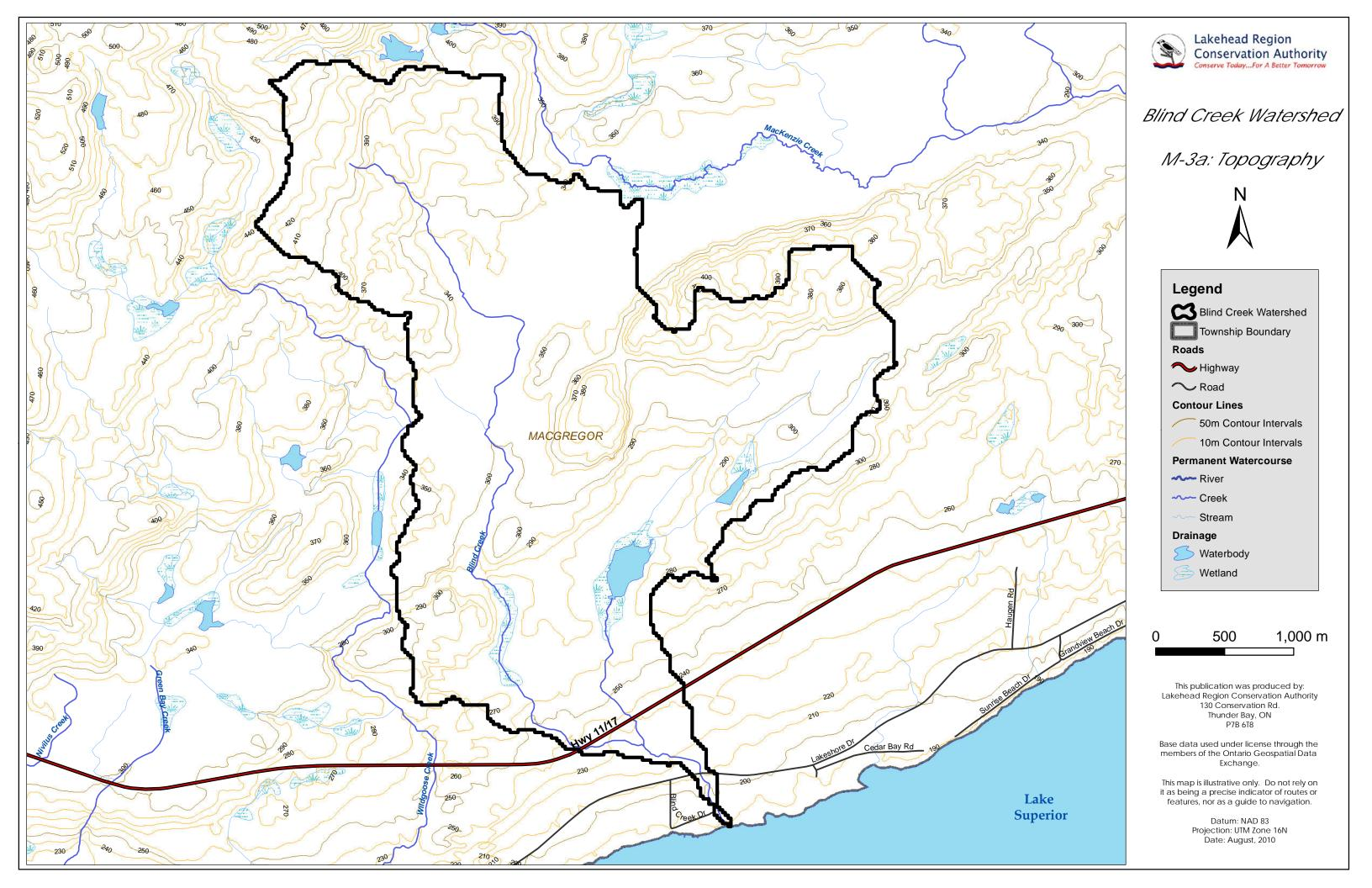
This publication was produced by: Lakehead Region Conservation Authority 130 Conservation Rd. Thunder Bay, ON P7B 6T8

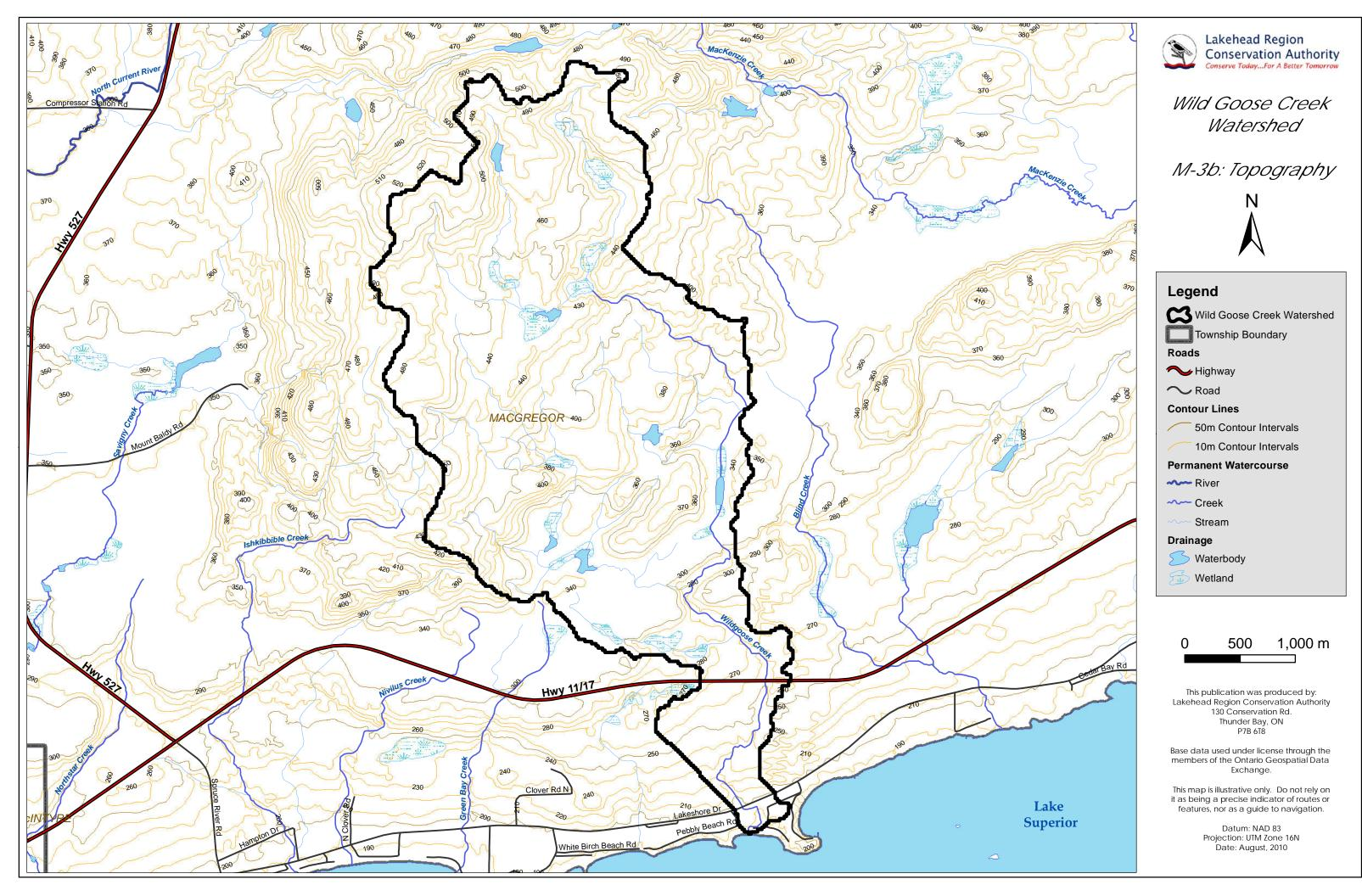
Base data used under license through the members of the Ontario Geospatial Data Exchange.

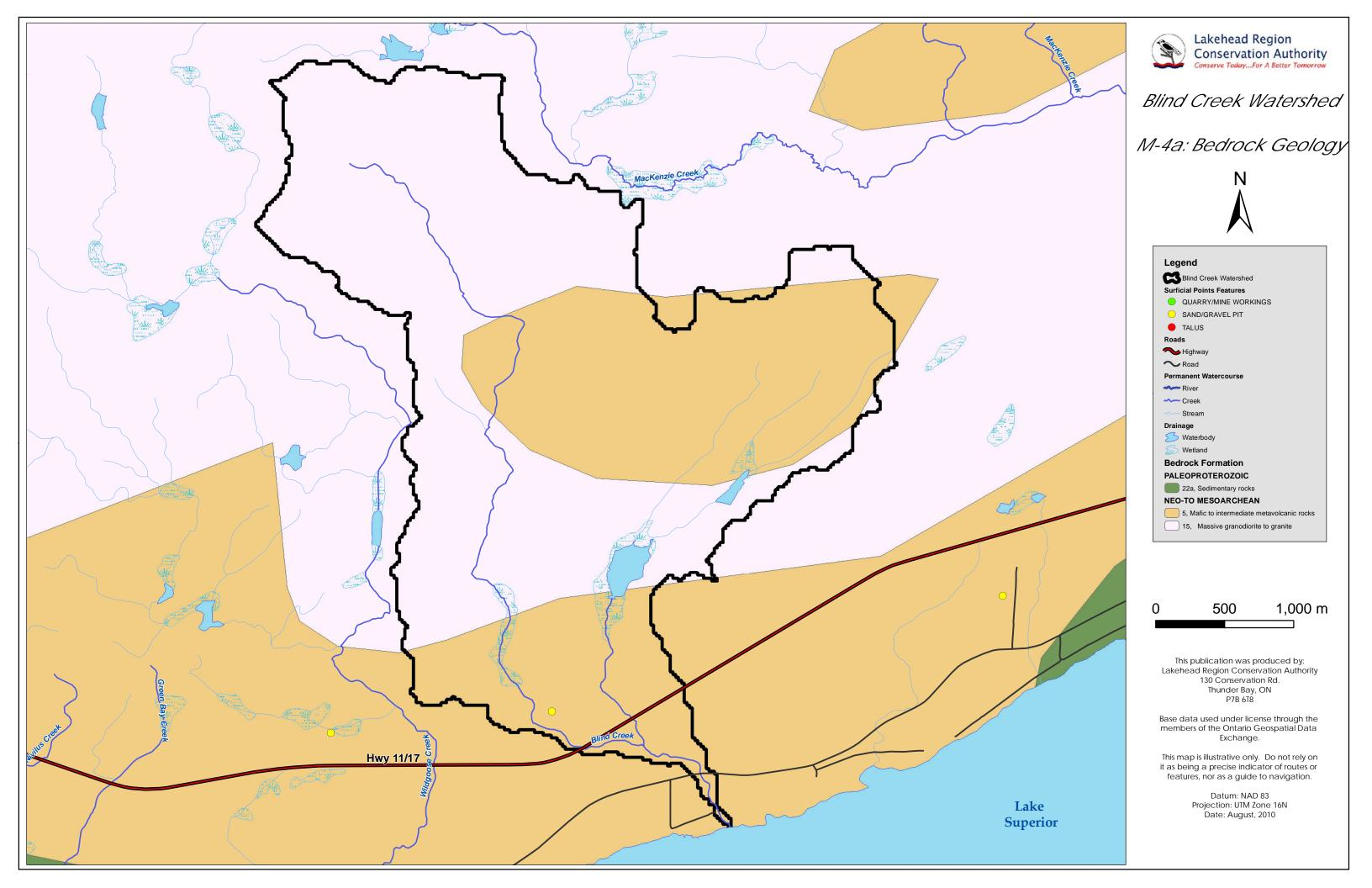
This map is illustrative only. Do not rely on it as being a precise indicator of routes or features, nor as a guide to navigation.

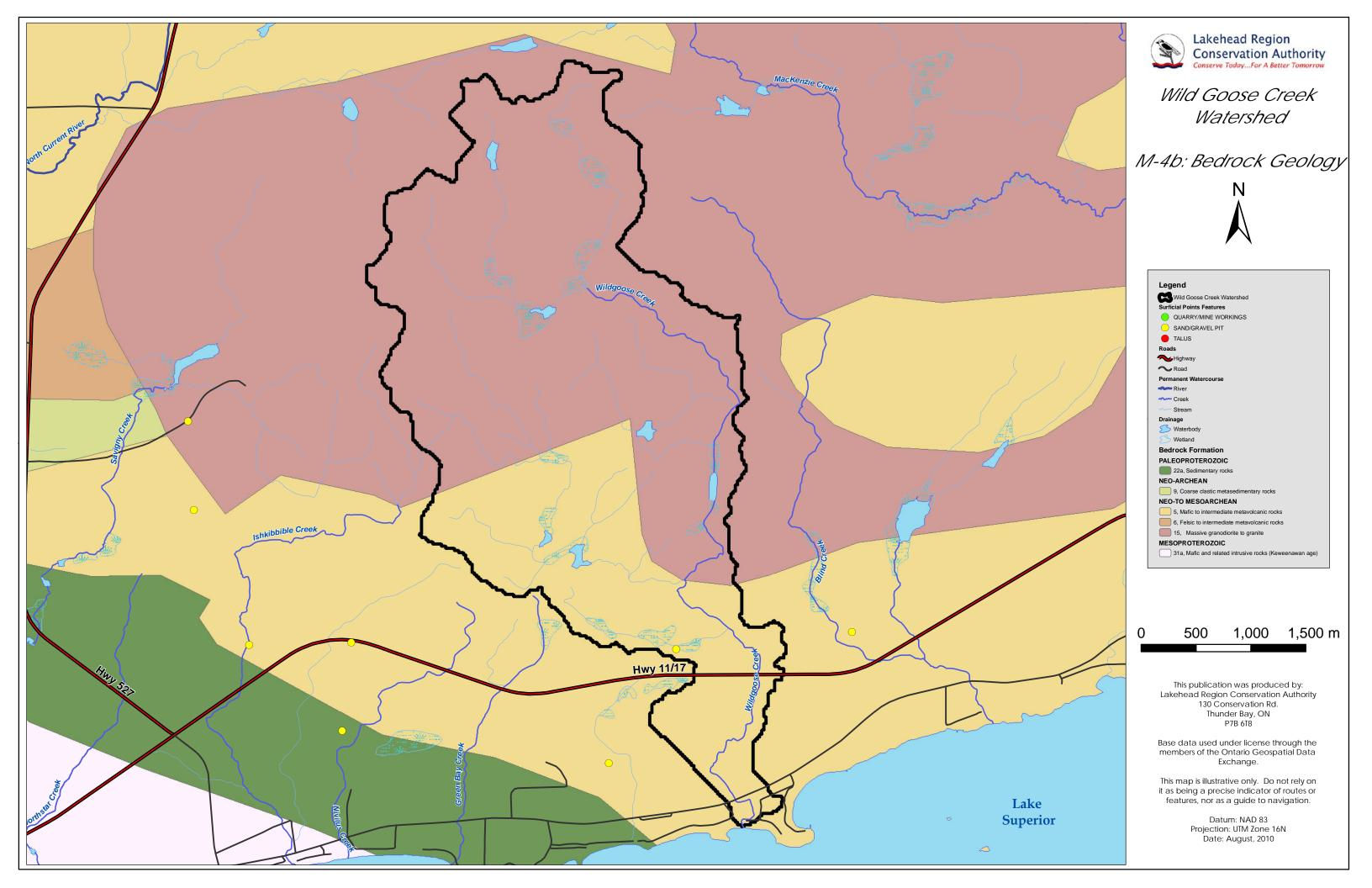
Datum: NAD 83 Projection: UTM Zone 16N Date: August, 2010

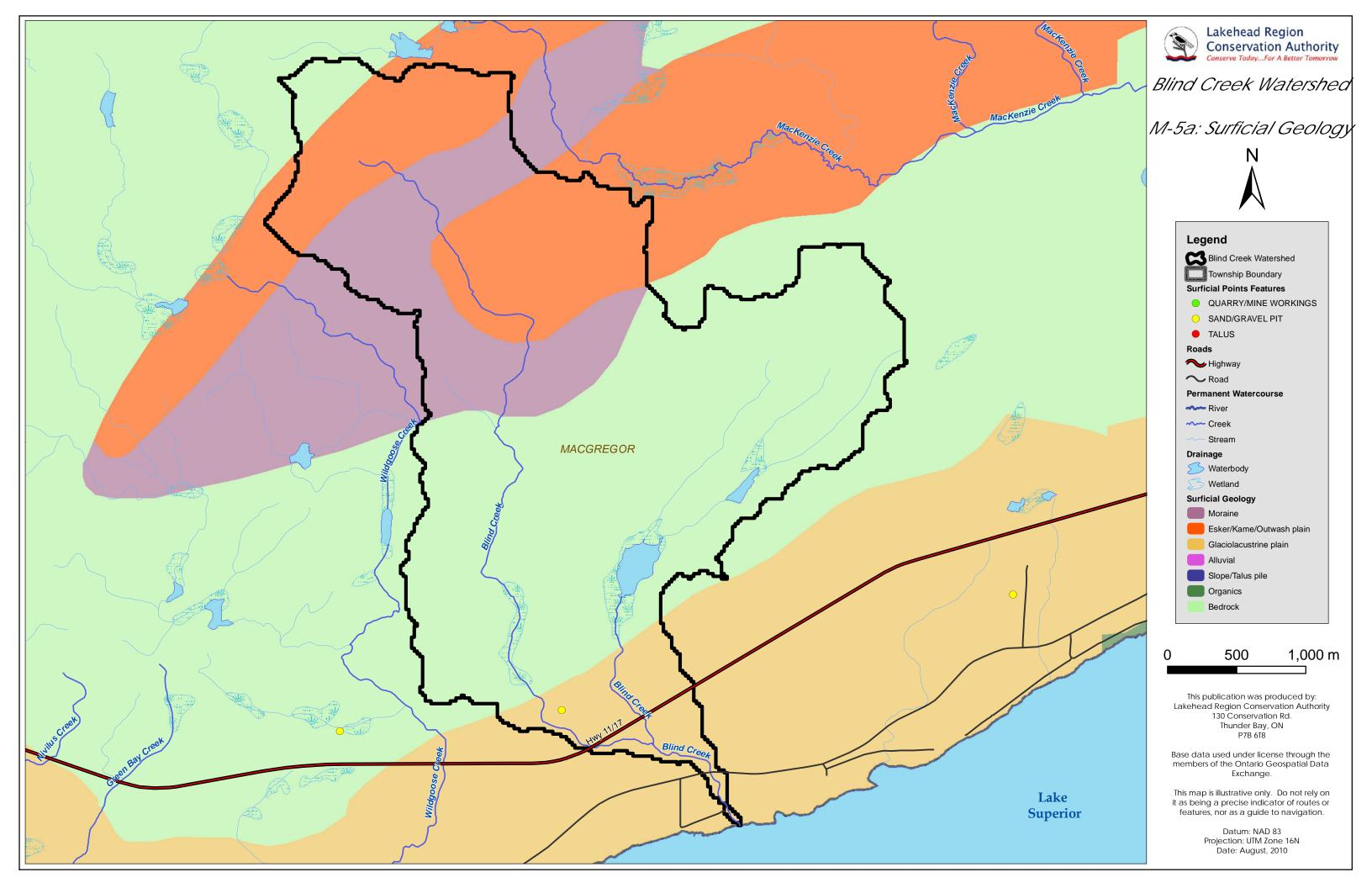


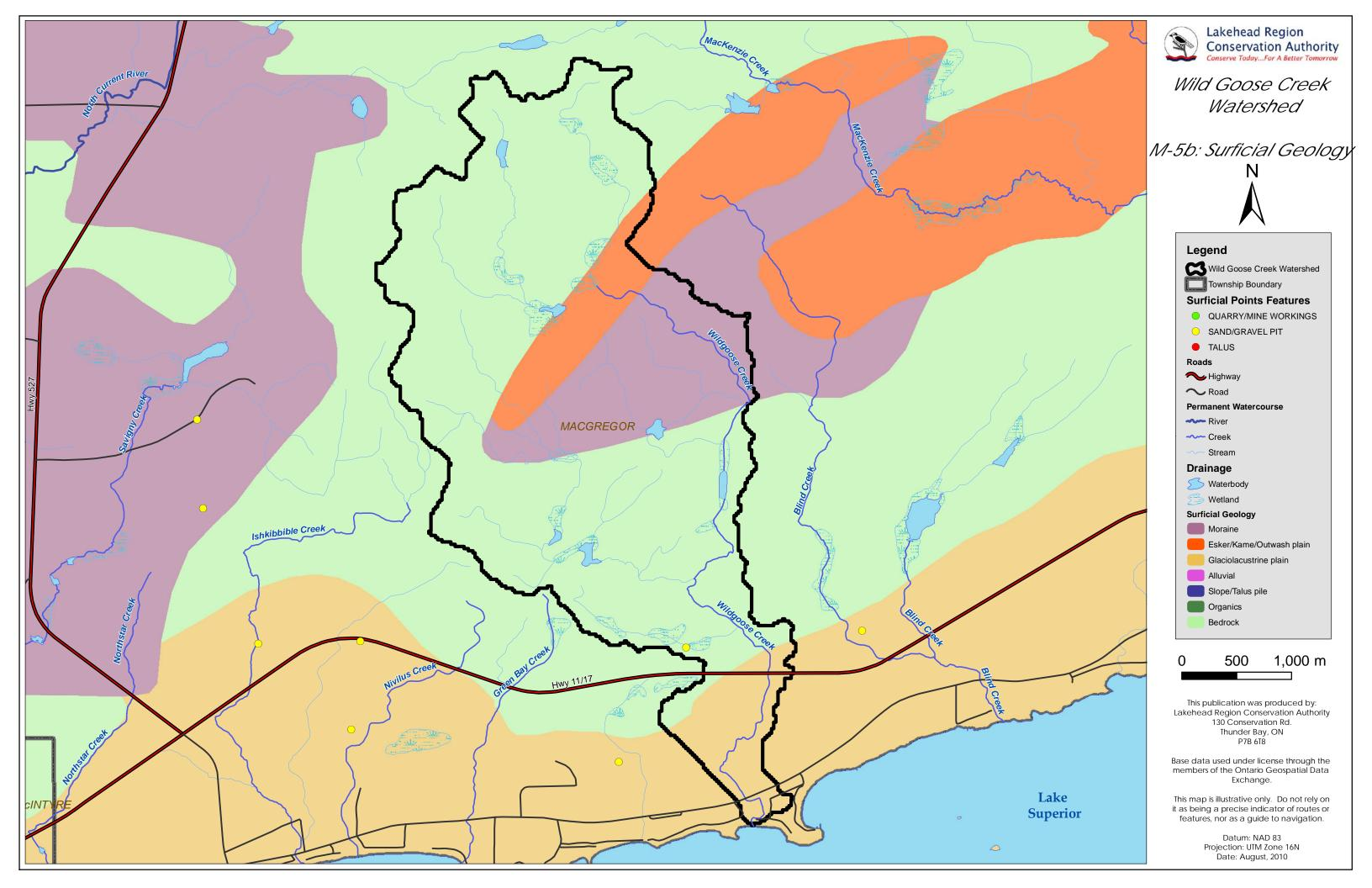


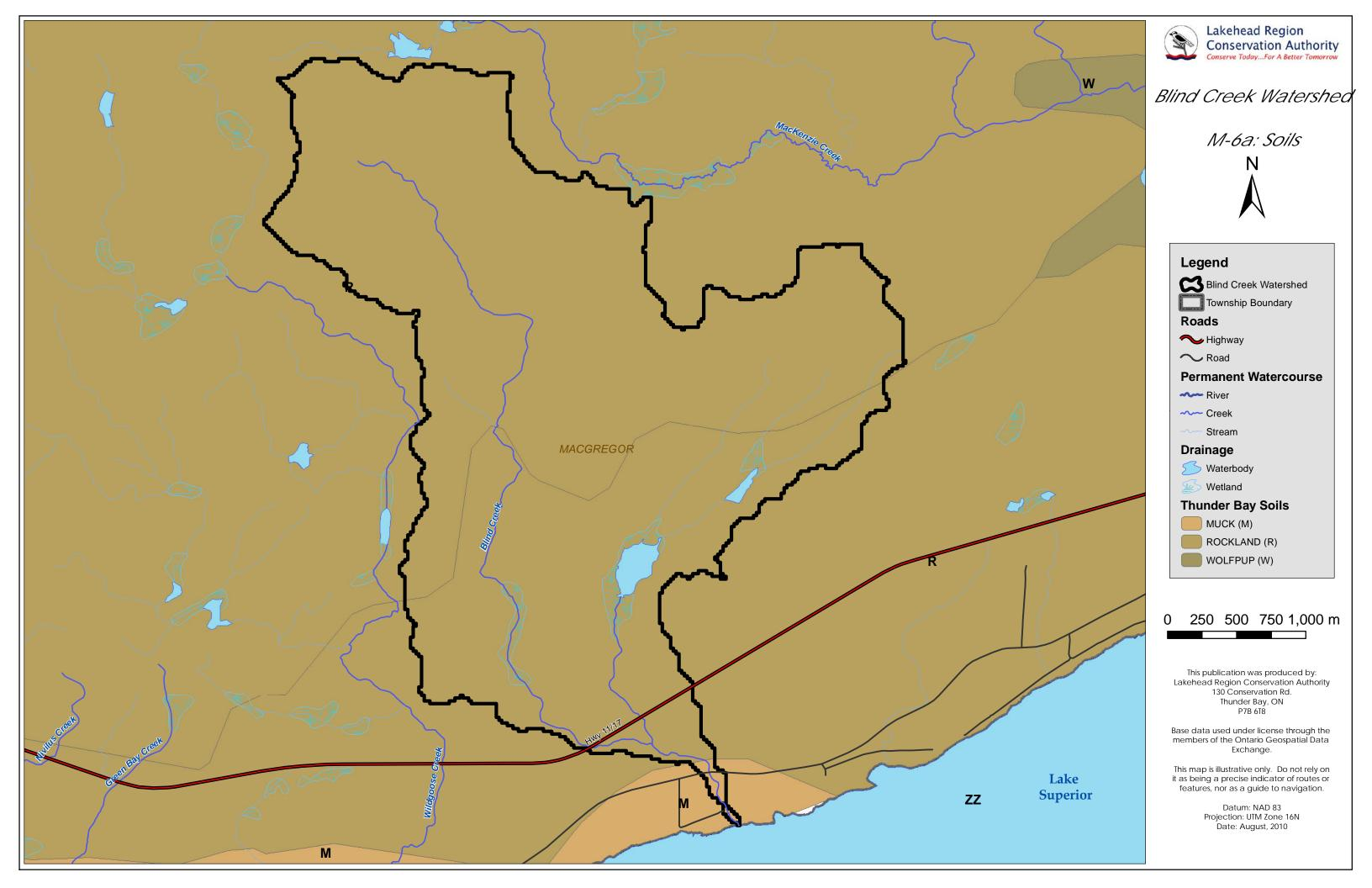


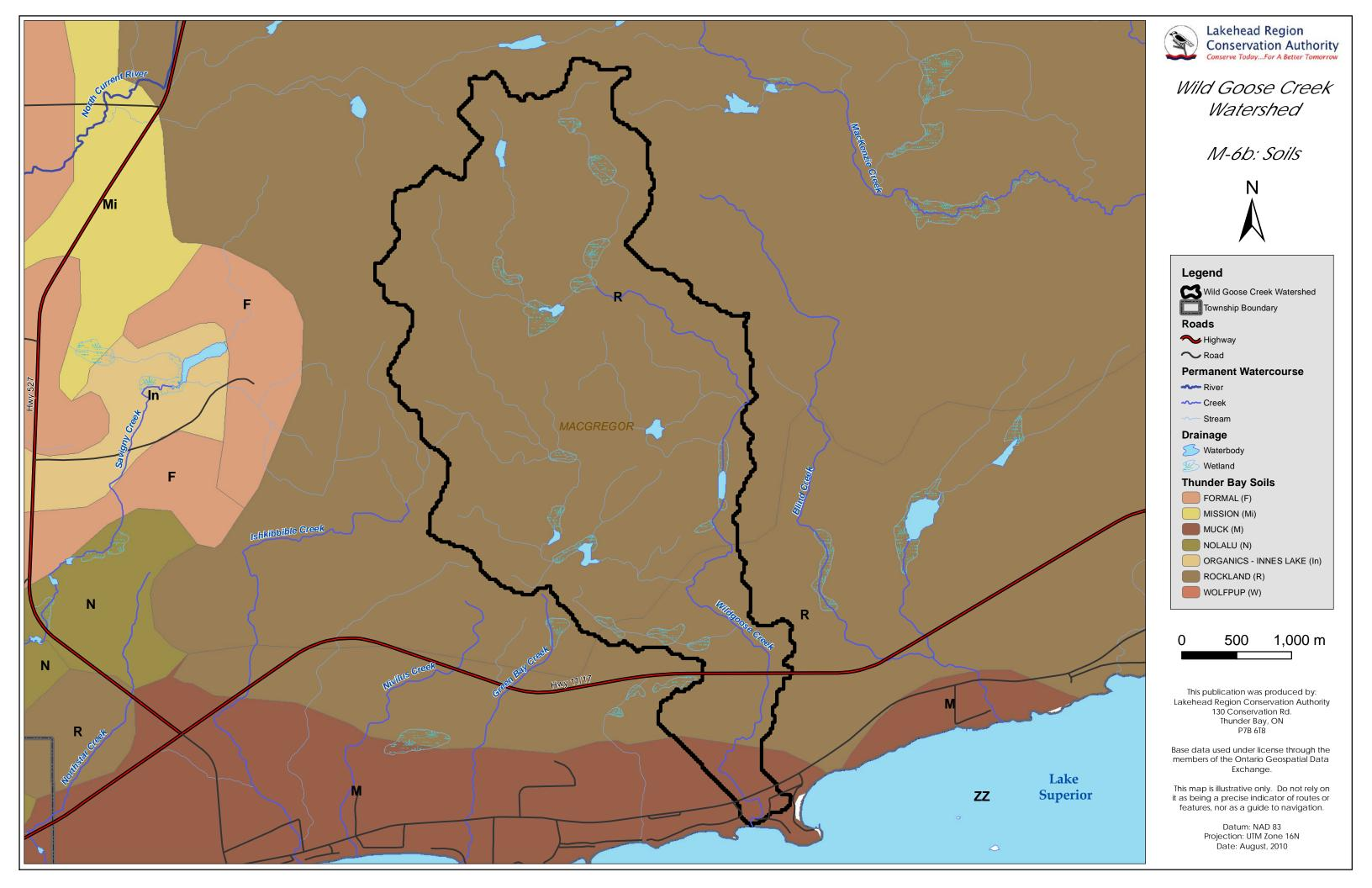


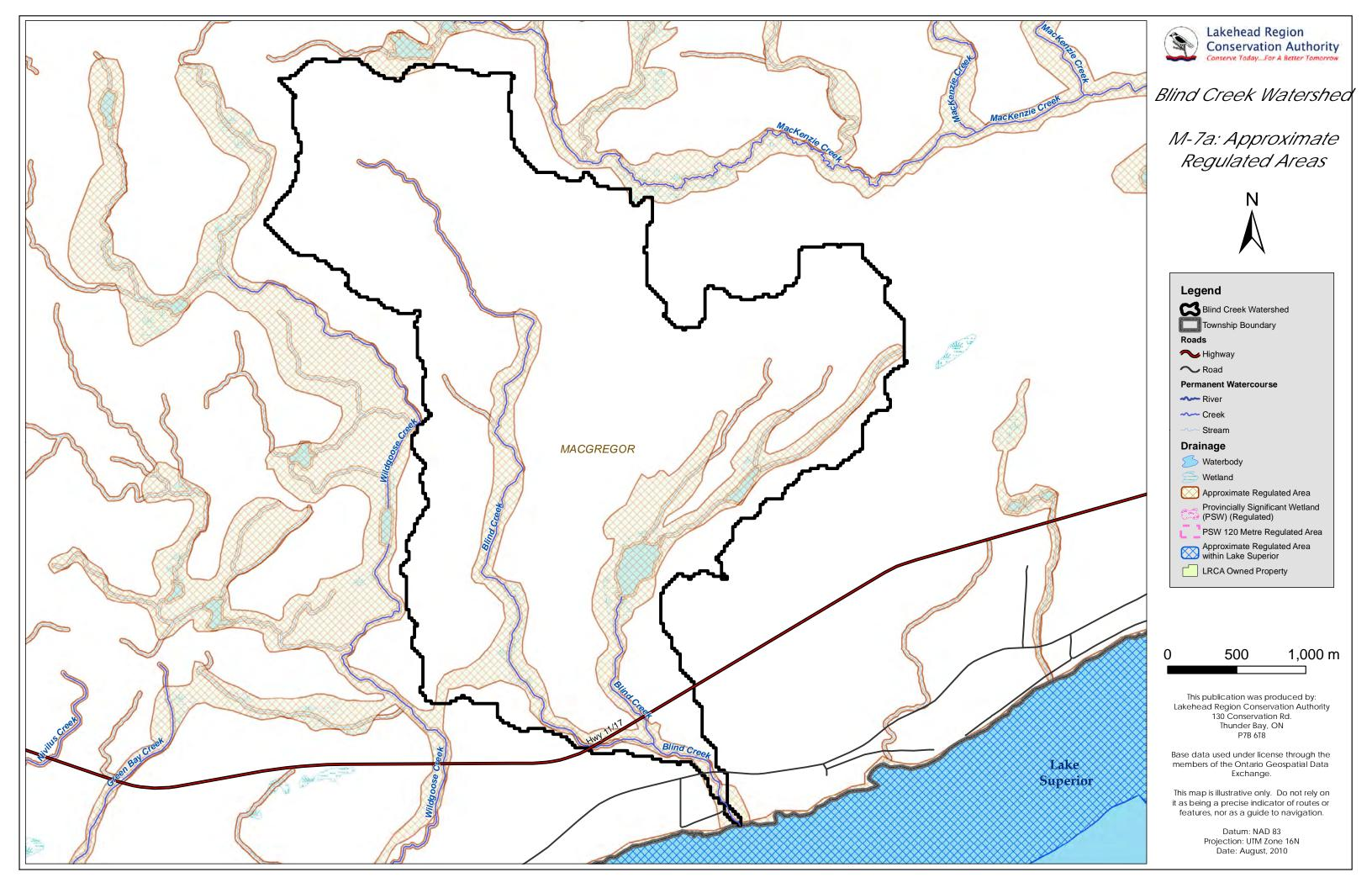


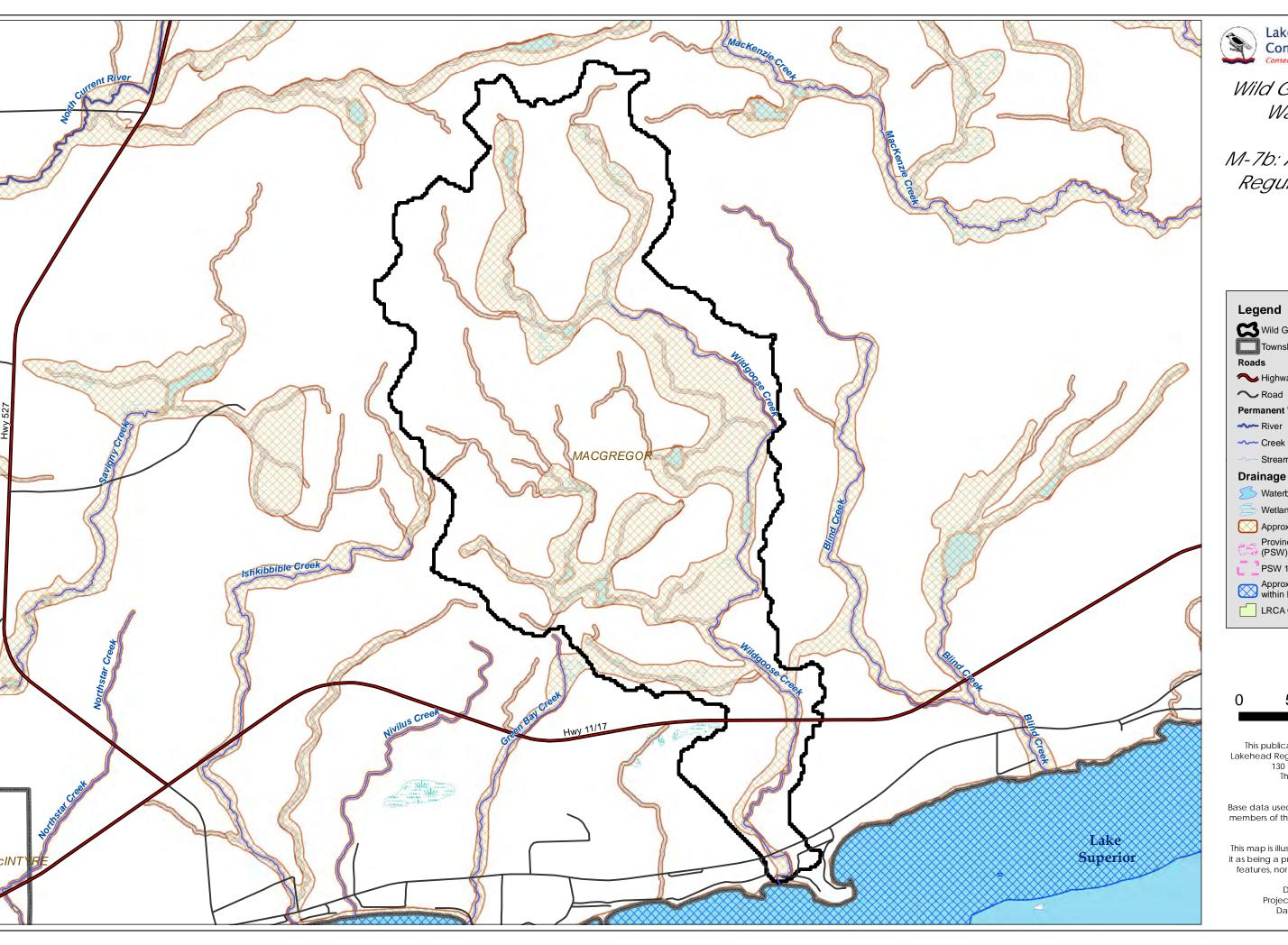














Wild Goose Creek Watershed

M-7b: Approximate Regulated Areas





Wild Goose Creek Watershed
Township Boundary

Roads

∼ Highway

∼ Road

Permanent Watercourse

~~~ River

Stream

Drainage

Waterbody

Wetland Wetland

Approximate Regulated Area

Provincially Significant Wetland (PSW) (Regulated)

PSW 120 Metre Regulated Area

Approximate Regulated Area within Lake Superior

LRCA Owned Property

1,000 m

This publication was produced by: Lakehead Region Conservation Authority 130 Conservation Rd. Thunder Bay, ON P7B 6T8

Base data used under license through the members of the Ontario Geospatial Data Exchange.

This map is illustrative only. Do not rely on it as being a precise indicator of routes or features, nor as a guide to navigation.

Datum: NAD 83 Projection: UTM Zone 16N Date: August, 2010

# APPENDIX A:

# TECHNIQUES FOR DATA COLLECTION



# **Appendix A: Techniques for Data Collection**

#### Location

The sample sites were chosen using a 1:50,000 scale topographic map. The sample sites were also described in terms of road access and road crossings.

# Latitude, Longitude, and Elevation

The Universal Transverse Mercator (UTM) coordinates for each site were measured with a Trimble Geo XH 2005 hand held GPS unit.

#### **Photographs**

Photographs were taken at each site using both the Stylus 1030SW shock and water proof camera and the Capilo 500SE GPS Camera. Upstream and downstream photographs as well as culvert, bridge and outstanding litter or erosion photographs were all taken at each site. Substrate photographs were attempted at each with the waterproof camera.

# Channel width & depth

The width of the Stream was done using a 100 m fibreglass measuring tape. Channel depth was measured by using a stainless steel meter stick.

#### **Flow**

The velocity of river flow at sites was measured using a bobber and 100 m fibreglass measuring tape. Distances measured varied depending upon stream obstructions and variable depth. The flow was then calculated using the equation  $\mathbf{Q}=\mathbf{V}*\mathbf{A}$ , where  $\mathbf{Q}$  is flow/discharge,  $\mathbf{V}$  is velocity (distance divided by time), and  $\mathbf{A}$  is the cross sectional area of the stream.

#### Air Temperature

The air temperature was measured with a basic mercury thermometer.

# **Water Temperature**

Water temperature was measured with the YSI 600 QS. The readings were taken after the probe was submerged and all variables on the meter were stabilized.

# **Conductivity**

Conductivity was measured with the YSI 600 QS. The accuracy of the reading was  $\pm 0.001$  mS/cm or  $\pm 1.0\%$ ; whichever was greater. The readings were recorded once the probe was completely submerged and all readings stabilized. In addition to conductivity readings taken in the field, laboratory analysis of the samples provided a second reading of conductivity which is included within the results.

#### **Total Dissolved Solids**

The total dissolved solids (TDS) were measured in laboratory.



# **Dissolved Oxygen**

The YSI 600 QS measured dissolved oxygen for the samples. The readings were recorded once the probe was submerged in the water and all variables were stabilized.

#### Tree, Shrub & Herb Species

Identification was made in the vicinity of the sample sites, no transects were made. Observations made approximately 50 metres from either stream edge were taken.

# **Aquatic Plants**

Aquatic plants were determined through careful observation and identification via a field guide.

# **OBBN In-Stream Materials Key**

# **Stream Bed Description**

The bed description was given a set of categories of varying grain sizes.

| Grain Size | Description                                 |  |  |
|------------|---------------------------------------------|--|--|
| Boulder    | > 25.6 cm in diameter                       |  |  |
| Cobbles    | 6.4 - 25.6 cm in diameter                   |  |  |
| Gravel     | 0.2 - 6.4 cm in diameter                    |  |  |
| Sand       | < 0.2 cm in diameter                        |  |  |
| Silt       | Finer inorganic material than sand          |  |  |
| Muck       | Mainly organic combination of silt and clay |  |  |
| Clay       | Inorganic origin with no apparent structure |  |  |

#### **Stream Cover**

Stream cover describes the vegetation density along the river bank no more than 5 metres from the water's edge. Stream cover was divided into three categories of density:

| Description | % Cover                  |
|-------------|--------------------------|
| Dense       | 75-100% shaded by canopy |
| Partly Open | 25-75% shaded by canopy  |
| Open        | 0-25% shaded by canopy   |

# Soil Type

Like stream bed description, soil type on land will impact vegetation and erosion potential. Soil type was categorized based on its grain size using the FEC Manual for North Western Ontario.

# **APPENDIX B:**

# WATER QUALITY PARAMETERS



# **Appendix B: Water Quality Parameters**

# **Temperature**

Water temperature is important because it dictates the kind of aquatic life that can live in a stream. Fish, insects, plankton and other aquatic species all have a preferred temperature range. If the temperature goes too far above or below their preferred range, then the number of species will decrease until there is none. Temperature also influences water chemistry which in turn affects biological activity. Chemical reactions generally speed up with warmer temperatures. Temperature is important, as warmer water holds less dissolved oxygen and warmer water will allow bacteria to reproduce and grow more quickly. Temperature can vary depending on the source of the water, depth and velocity of the stream, sunlight intensity and the amount of shade by the shoreline vegetation.

# **Dissolved Oxygen**

Like terrestrial animals, fish and other aquatic species require oxygen to breath. It is not the mere presence of dissolved oxygen that is important, the gas has to be above a certain concentration in order to sustain life. As well, oxygen is required to decompose organic matter in the stream. Dissolved oxygen levels will be highest if the water is colder, turbulent (a lot of mixing at the air-water interface) and during the day when aquatic plants have had time to produce oxygen during photosynthesis. PWQO's have an acceptable range for dissolved oxygen in water dependent upon temperature. At 20 degrees Celsius the minimum amount of dissolved oxygen is 5 milligrams per liter.

#### рH

The pH measures the concentration of hydrogen ions in the water based on a logarithmic scale of 0 to 14. Lower pH is acidic (many free hydrogen ions) and higher pH is alkaline (few free hydrogen ions). The pH of water determines the solubility and biological availability of chemicals constituents such as nutrients (eg. nitrogen, phosphorus) and heavy metals (eg. lead, copper). Geology of the watershed can give the river some buffering capacity to resist changes in pH but overall the range has to stay between 6.5 and 8.5 to protect aquatic life.

#### **Total Dissolved Solids**

Total dissolved solids (TDS) measure the amount of inorganic salts and small amounts of organic matter that is dissolved in water. The principal constituents are usually calcium, magnesium, sodium, potassium, carbonate, bicarbonate, chloride, sulphate, and nitrate (from agricultural use). Most of these originate from natural geological sources yet high levels may indicate runoff from of road salts, runoff from agricultural and erosion from exposed soil/no stream bank vegetation. There is no PWQO for TDS.

#### **Conductivity**

Conductivity is the measure of the ability of water to carry an electrical current expressed in micro seimens per centimeter. The reading is used to determine the total dissolved solids (TDS) in the water sample. There is no PWQO for conductivity.



# **Turbidity**

Turbidity is the measure of the relative clarity of water. Turbidity in water is caused by suspended matter such as silt, clay and algae that scatter the sunlight. The diversity of species will be affected by how far the sunlight can penetrate the water column. Fish gills will become clogged with a lot of suspended material, as well the material can settle on top of fish spawning grounds (and their eggs). Highly turbid water will appear murky or dirty. Turbidity will be higher after heavy rainfall, but high levels may also indicate soil erosion.

#### **Nutrients**

Like terrestrial plants, aquatic plants and algae require nutrients for growth and productivity. The main nutrients of concern are phosphorus and nitrogen.

# **Phosphorus**

Total phosphorus gives a measurement of all forms of phosphorus in the water, but the most important form within this measurement is soluble inorganic phosphate ( $PO_4$ ) or orthophosphate ion ( $PO_4^{-3}$ ) because it is the fraction utilized by aquatic plants.

While phosphorus is essential to life, too much of it will increase algae growth attached to rocks in the river. Excessive growths of attached algae can use up all the dissolved oxygen leaving other species, like fish, with anoxic (no oxygen) conditions. Nutrient loading may cause a decrease in biodiversity and a decrease in the most ecologically sensitive species. Natural decomposition of organic matter such as leaves, twigs, grass that is washed into the stream during the winter does constitute an important source of nutrients. However, high levels of phosphorus may indicate unnatural sources such as detergent, pesticide and fertilizer runoff from developed watersheds. Milkhouse waste from dairy farms is also a large source of phosphorus and has become one of the main environmental issues surrounding dairy farming.

# Nitrogen

Nitrogen (N) is one of the most common gases in our atmosphere. It makes up approximately 78% of the earth's atmosphere. Like phosphorus, these nutrients are often applied to agricultural crops as fertilizers and having too much in the river can increase plant growth and productivity to unhealthy levels. Nitrogen is constantly being recycled through the environment through decomposition, etc. The most important forms that plants can readily use are ammonia, nitrate (NO<sub>3</sub>) and nitrite (NO<sub>2</sub>). There are many different ways to report nitrogen so it is necessary to note that the results from ALS Laboratory Group were given in Total ammonia-nitrogen (mg/L), Nitrate-nitrogen (NO<sub>3</sub>-N mg/L), and Nitrite-nitrogen (NO<sub>2</sub>-N mg/L).

#### Bacteria

Escherichia coli (E. coli) are naturally found in the intestines of humans and warm-blooded animals. Unlike other bacteria in this family, E. coli does not usually occur naturally on plants or in soil and water. The inability of E. coli to grow in water combined with its short survival time in water environments means that the detection of E. coli in a



water system is a good indicator of recent fecal contamination. Potential sources of *E. coli* include: leaking septic systems, runoff from manure storage facilities or wild animal waste (i.e. beavers and Canadian Geese). These bacteria can cause irritation of the skin and eyes when contact is made and can cause gastro-intestinal disorders.

#### **Metals**

The following is a complete list of the total metal scan performed on the water samples:

Aluminum (Al) Molybdenum (Mo) Nickel (Ni) Antimony (Sb) Arsenic (As) Selenium (Se) Barium (Ba) Silicon (Si) Beryllium (Be) Silver (Ag) Bismuth (Bi) Strontium (Sr) Thallium (TI) Boron (B) Cadmium\* (Cd) Tin (Sn) Chromium (Cr) Titanium (Ti) Cobalt (Co) Tungsten (W) Copper (Cu) Uranium (U) Vanadium (V) Iron (Fe) Lead (Pb) Zinc (Zn) Manganese (Mn) Zirconium (Zr)

Most of these metals are found naturally within the earth's crust and weathering of rock can transport them into surface water.

#### Aluminum

Aluminum is the most abundant metal on Earth, comprising about 8% of the Earth's crust. It is found in a variety of minerals, such as feldspars and micas, which, with time, weather to clays and exposure is inevitable. High levels of aluminum will put strain on the kidneys of animals when they attempt to excrete it but it is not normally fatal. Aluminum and its compounds are often used in food as additives, in drugs, in consumer products and in the treatment of drinking water. Aluminum poisoning has been linked to neurological dementia in kidney dialysis patients and, in recent years, its role in Alzheimer's disease, Parkinson's disease and Lou Gehrig's disease. The intake of large amounts of aluminum can also cause anaemia, osteomalacia (brittle or soft bones), glucose intolerance, and cardiac arrest in humans. The PWQO guideline for aluminum varies with pH, the maximum concentration being 75 µg/L.

#### Antimony

Antimony is a metallic element that is a blue-white colour in its stable form. Acute intoxication is characterized by abdominal pain, vomiting, diarrhea, dehydration, muscular pain, shock, haemoglobinuria, anuria and uraemia. In addition, severe myocardial symptoms and convulsions have been observed with acute doses of



antimonials, as well some deaths were attributed to liver necrosis. The maximum concentration of antimony under PWQO guidelines is 20 µg/L.

#### Arsenic

Arsenic is a natural element abundantly found within the earth's crust. It may be found in some drinking water supplies, including wells. Long-term exposure (over many years or decades) to high levels of arsenic in drinking water may cause thickening and discoloration of the skin; nausea and diarrhea; decreased production of blood cells; abnormal heart rhythm and blood vessel damage, or numbness in the hands and feet. Short term exposure (days/weeks) to very high levels of arsenic can result in abdominal pain, vomiting and diarrhea, muscular cramping or pain, weakness and flushing of skin, skin rash, numbness, burning or tingling sensation on the palms of the hands and soles of the feet, or loss of movement and sensory response. The maximum concentration of arsenic under PWQO guidelines is 5 µg/L.

#### **Barium**

Barium is present as a trace element in both igneous and sedimentary rocks. Although it is not found free in nature, barium occurs in a number of compounds. Barium compounds have a wide variety of industrial applications. They are used in the plastics, rubber, electronics and textiles industries. At high concentrations, barium causes strong vasoconstriction by its direct stimulation of arterial muscle, peristalsis due to the violent stimulation of smooth muscle, and convulsions and paralysis following stimulation of the central nervous system. Depending on the dose and solubility of the barium salt, death may occur in a few hours or a few days. There are currently no PWQO guidelines for barium.

#### Beryllium

Beryllium is a hard grey metal that is extracted from the earth, refined and reduced to a very fine powder. It occurs as a chemical component of certain rocks, coal and oil, soil, and volcanic dust. People exposed to beryllium are at risk of developing serious debilitating diseases. Chronic beryllium disease (CBD or berylliosis) is a painful scarring of the lung tissue. Less common than CBD, acute (short—term) beryllium disease, causes lung inflammation resembling pneumonia. In severe cases, both diseases may be fatal. The maximum concentration of beryllium under PWQO guidelines depends on hardness. If CaCO<sub>3</sub> is >75 mg/L the maximum concentration of beryllium is 1100  $\mu$ g/L and if the CaCO<sub>3</sub> is <75 mg/L the maximum concentration of Beryllium is 11  $\mu$ g/L.

#### **Bismuth**

Bismuth is a brittle metal with a pinkish colour, often found in its native form. Exposure to bismuth at low doses may cause gastrointestinal disorders, low stomach acid, heartburn, bloating, calcification, warts, diarrhea, and gastric ulcers. At large doses it may cause mental confusion, memory problems, tremors, staggering gait, muscle twitching, slurring speech, joint problems, hypoadrenalism, hearing and visual disturbances, hallucinations and coma. There are currently no PWQO guidelines limiting the intake of bismuth.



#### Boron

Boron is a non-metallic element that is not found in nature in its elemental form but can be found in a number of compounds. Exposure to boron in small doses may cause irritation to the nose, throat and eyes. In larger doses, boron can affect the stomach, liver, kidneys and brain, and may eventually lead to death. The maximum level of boron under PWQO guidelines is  $200 \, \mu g/L$ .

#### Cadmium

Cadmium is an extremely toxic metal even in low concentrations. It is used commercially as a stabilizer in plastic, fungicides for golf courses, television picture tube phosphors, nickel–cadmium batteries, motor oils, and curing agents for rubber. Cadmium poisoning can lead to itai-itai disease, which initiates bone softening, joint pain and kidney failure. The maximum concentration of cadmium under PWQO guidelines is  $0.2~\mu g/L$ . The interim PWQO guideline states if hardness as CaCO<sub>3</sub> is 0-100 the maximum cadmium concentration is  $0.1~\mu g/L$  and if hardness is >100, the maximum cadmium concentration is  $0.5~\mu g/L$ .

#### Calcium

Calcium is the third most abundant metal in the Earth's crust. Calcium is also the most abundant metal in the human body and is the main constituent of bones. Calcium is a dietary requirement and there are no adverse health effects from intake of large doses of calcium. There are currently no PWQO guidelines for calcium.

#### Chromium

Chromium is a lustrous, hard metal. Chromium (III) is an essential nutrient, but higher intake may cause skin rashes. Chromium (VI) is know to cause various health effects such as skin rashes, upset stomachs and ulcers, respiratory problems, weakened immune systems, kidney and liver damage, alteration of genetic material, lung cancer and death. The maximum concentration of chromium under PWQO guidelines is 1  $\mu$ g/L for Chromium (VI) and 8.9  $\mu$ g/L for Chromium (III).

#### Cobalt

Cobalt is a hard, lustrous, silver-grey metal and is found in various ores. Health effects resulting from exposure to high concentrations include vomiting and nausea, vision problems, heart problems and thyroid damage. The maximum concentration of cobalt under PWQO guidelines is  $0.9 \,\mu\text{g/L}$ .

#### Copper

Copper occurs in nature as a metal and in minerals. Copper is an essential element to human metabolism, although intake at higher doses can cause adverse health effects. Acute copper poisoning health effects include vomiting, diarrhea, jaundice, haemolysis, haemoglobinuria, haematuria, and oliguria. In severe cases, the stool and saliva may



appear green or blue. In the terminal phases, anuria, hypotension, and coma precede death. The maximum concentration of copper under PWQO guidelines is  $5 \mu g/L$ .

#### Iron

Iron is also an abundant metal found in rock. The precipitation of excessive iron creates an objectionable reddish-brown colour to water. Iron may also stain laundry and plumbing fixtures, produce undesirable tastes in beverages, and promote the growth of certain iron-bacteria, leading to the deposition of a slimy coating in water distribution pipes. The PWQO guideline stipulates that the levels of iron in the water must be below  $300~\mu g/L$ .

#### Lead

Lead is a very toxic metal to all forms of life, causing neurological damage and even death. Although natural occurrences can occur from precipitation and the weathering of ores, the majority of lead in watercourses comes from anthropogenic sources. The PWQO requirement for lead varies with different alkalinity as  $CaCO_3$  (mg/L). The maximum lead concentration is  $25~\mu g/L$ .

#### Magnesium

Magnesium is very abundant in nature and is found in many minerals. It is a dietary requirement, but too much can lead to muscle weakness, lethargy and confusion. There are no current PWQO guidelines for magnesium.

#### Manganese

Manganese is a very common compound that can be found everywhere on earth. It is essential for humans to survive, but toxic when concentrations in the body are too high. Manganese can cause Parkinson, lung embolism and bronchitis. There are currently no PWQO guidelines for manganese.

#### Molybdenum

Molybdenum is a by-product of copper and tungsten mining. It is used as an alloy for various metals and occurs naturally in soil and rock. Potential health impacts associated with molybdenum include neurotoxicity and reproductive toxicity. The maximum concentration of molybdenum under PWQO guidelines is  $40 \mu g/L$ .

#### Nickel

Nickel is a compound that occurs in the environment only at very low levels. An uptake of large quantities of nickel may cause higher risks of cancer, respiratory failure, birth defects and heart disorders. The maximum concentration of nickel under PWQO guidelines is  $25 \,\mu g/L$ .

#### **Potassium:**

Potassium is a soft silvery white metal, which is a key plant element and is found in most fertilizers. Potassium is also a dietary requirement, but many potassium compounds may



cause adverse health effects. Such compounds include potassium alum or potassium cyanide. There are currently no PWQO guidelines for potassium.

#### Selenium

Selenium is one of the rarer elements on the surface of the earth. It occurs naturally in the environment and is also released by human activities. The health effects of various forms of selenium can vary from brittle hair and deformed nails, to rashes, heat, swelling of the skin and severe pains. Selenium poisoning may become so severe in some cases that it can even cause death. The maximum concentration of selenium under PWQO guidelines is  $100~\mu g/L$ .

#### **Silicon**

Silicon is the most abundant element on earth after oxygen. In drinking water only silicic acid is present, which is relatively safe. However, there are a number of silicon compounds that are carcinogenic. There are currently no PWQO guidelines for silicon.

#### Silver

Silver does not react with pure water. It is stable in both water and air. Moreover, it is acid and base resistant, but it corrodes when it comes in contact with sulphur compounds. Silver oxide is harmful upon swallowing, because it irritates the eyes, respiratory tract and skin. Silver nitrate is much more harmful, because it is a strong oxidant. It causes corrosion, and an oral uptake can lead to vomiting, dizziness and diarrhea. The maximum concentration of silver under PWQO guidelines is 0.1 µg/L.

#### Strontium

Strontium is a bright silvery metal that is softer than calcium and even more reactive in water. Acute effects of strontium include vomiting and diarrhea if ingested, and may also cause irritation to the skin. Chronic skin contact may cause dermatitis. There are currently no PWQO guidelines for strontium.

#### Thallium

Thallium is a silvery-grey metal that is very toxic by inhalation, ingestion and skin absorption. It may act as a systemic poison, neurotoxin, and may cause birth abnormalities. It is also a respiratory and eye irritant. The maximum concentration of thallium under PWQO guidelines is  $0.3~\mu g/L$ .

#### Tin

Tin is a soft, pliable, silvery-white metal. Acute effects of tin include skin or eye irritation, headaches, stomach aches, dizziness, and breathlessness. Long-term effects include liver damage, malfunctioning of immune systems, chromosomal damage, shortage of red blood cells, and brain damage. There are currently no PWQO guidelines limiting the intake of tin.



#### **Titanium**

Titanium is a white-silvery metallic colour and is always found bound to other elements in nature. There are no known health hazards of titanium in water, but it is known to have adverse health effects in powder form. There are currently no PWQO guidelines for titanium.

# Tungsten

Tungsten is a lustrous, silvery-white metal. Acute health effects include irritation to the skin and eyes causing watering and redness. There are no known long-term health effects. The maximum concentration of tungsten under PWQO guidelines is  $30~\mu g/L$ .

#### Uranium

Uranium is a hard, dense, malleable, ductile, silver-white, radioactive metal. No harmful radiation effects of natural levels of uranium have been found. However, chemical effects may occur after the uptake of large amounts of uranium, which can cause health effects such as kidney disease. Exposure to uranium radionuclides that form during radioactive decay may cause cancer. The maximum concentration of uranium under PWQO guidelines is  $5~\mu g/L$ .

#### Vanadium

Vanadium is a rare, soft, ductile grey-white element found combined in certain minerals and used mainly to produce certain alloys. The uptake of vanadium by humans mainly takes place through foodstuffs, such as buckwheat, soy beans, olive oil, sunflower oil, apples and eggs. Some acute health effects associated with the high intake of vanadium include inflammation of stomach and intestines, sickness and headaches, dizziness, skin rashes, nosebleeds and throat pain. Chronic exposure may cause eye, skin and respiratory problems. The maximum concentration of vanadium under PWQO guidelines is 6  $\mu$ g/L.

#### Zinc

Zinc is a lustrous bluish-white metal. Overdoses do not occur very often. Symptoms include nausea, vomiting, dizziness, fevers and diarrhea. The maximum concentration of zinc under PWQO guidelines is 20 μg/L.

#### Zirconium

Zirconium is a very strong, malleable, ductile, lustrous silver-grey metal. Zirconium and its salts generally have low systemic toxicity. The maximum concentration of Zinc under PWQO guidelines is  $4 \mu g/L$ .

# **APPENDIX C:**

# WATER QUALITY GUIDELINES



# **Appendix C: Water Quality Guidelines**

The following are taken from the Ministry of the Environment water quality guidelines, Provincial Water Quality Objectives (PWQO), July 1994.

#### **Physical**

# Alkalinity:

Alkalinity should not be decreased by more than 25% of the natural concentration.

# Dissolved oxygen:

Dissolved oxygen concentrations should not be less than the values specified below for cold water biota (e.g. salmonid fish communities) and warm water biota (e.g. centrarchid fish communities):

| Dissolved Oxygen Concentration |                  |      |                  |      |  |  |
|--------------------------------|------------------|------|------------------|------|--|--|
| Temperature                    | Cold Water Biota |      | Warm Water Biota |      |  |  |
| °C                             | % Saturation     | mg/L | % Saturation     | mg/L |  |  |
| 0                              | 54               | 8    | 47               | 7    |  |  |
| 5                              | 54               | 7    | 47               | 6    |  |  |
| 10                             | 54               | 6    | 47               | 5    |  |  |
| 15                             | 54               | 6    | 47               | 5    |  |  |
| 20                             | 57               | 5    | 47               | 4    |  |  |
| 25                             | 63               | 5    | 48               | 4    |  |  |

In waters inhabited by sensitive biological communities, or in situations where additional physical or chemical stressors are operating, more stringent criteria may be required. For example, a sensitive species such as lake trout may require more specific water quality objectives.

In some hypolimnetic waters, dissolved oxygen is naturally lower than the concentrations specified in the above table. Such a condition should not be altered by adding oxygen-demanding materials causing a depletion of oxygen.

# pH:

The pH should be maintained in the range of 6.5 - 8.5:

- to protect aquatic life
- both alkaline and acidic waters may cause irritation to anyone using the water for recreational purposes



#### Temperature:

The natural thermal regime of any body of water shall not be altered so as to impair the quality of the natural environment. In particular, the diversity, distribution and abundance of plant and animal life shall not be significantly changed.

#### Waste Heat Discharge

#### 1. Ambient Temperature Changes

The temperature at the edge of a mixing zone shall not exceed the natural ambient water temperature at a representative control location by more than 10°C (18°F). However, in special circumstances, local conditions may require a significantly lower temperature difference than 10°C (18°F). Potential dischargers are to apply to the MOEE for guidance as to the allowable temperature rise for each thermal discharge. This ministry will also specify the nature of the mixing zone and the procedure for the establishment of a representative control location for temperature recording on a case-by-case basis.

#### 2. Discharge Temperature Permitted

The maximum temperature of the receiving body of water, at any point in the thermal plume outside a mixing zone, shall not exceed 30°C (86°F) or the temperature of a representative control location plus 10°C (18°F) or the allowed temperature difference, whichever is the lesser temperature. These maximum temperatures are to be measured on a mean daily basis from continuous records.

#### 3. Taking and Discharging of Cooling Water

Users of cooling water shall meet both the Objectives for temperature outlined above and the "Procedures for the Taking and Discharge of Cooling Water" as outlined in the MOEE publication *Deriving Receiving-Water Based, Point-Source Effluent Requirements for Ontario Waters* (1994).



#### Turbidity:

Suspended matter should not be added to surface water in concentrations that will change the natural Secchi disc reading by more than **10 percent**.

#### **Nutrients**

#### Ammonia (un-ionized):

The amount of un-ionized ammonia should not exceed 20 µg/L.

The percentages of un-ionized ammonia (NH3) in aqueous ammonia solution for different temperature and pH conditions are listed in the table below. For example, at 20°C and pH of 8.0, a total ammonia concentration of 500  $\mu$ g/L would give an un-ionized ammonia concentration of 500 x 3.8/100 = 19  $\mu$ g/L which is less than the un-ionized ammonia Objective of 20  $\mu$ g/L.

The table below is taken from Emerson et al. 197511 but percentages are rounded to two significant figures. The equations given by Emerson et al. may be used to interpolate values between those given in the table:

$$f = 1/(10^{\text{pKa-pH}} + 1)$$
, where f is the fraction of NH3

pKa = 0.09018 + 2729.92/T, where T = ambient water temperature in Kelvin (K =  $^{\circ}$ C + 273.16)

Results should be converted to percent and rounded to two significant figures. Extrapolations should not be made beyond the ranges of the table.

Note: Under certain temperature and pH conditions, the total ammonia criteria for the protection of aquatic life may be less stringent than the criteria for other beneficial uses (e.g. public water supply).

Percent NH3 in aqueous ammonia solutions for 0-30 °C and pH 6-10

| Temp. | pH    |      |      |     |     |     |     |     |      |
|-------|-------|------|------|-----|-----|-----|-----|-----|------|
|       | 6.0   | 6.5  | 7.0  | 7.5 | 8.0 | 8.5 | 9.0 | 9.5 | 10.0 |
| 0     | .0083 | .026 | .083 | .26 | .82 | 2.6 | 7.6 | 21. | 45.  |
| 1     | .0090 | .028 | .090 | .28 | .89 | 2.8 | 8.3 | 22. | 47.  |
| 2     | .0098 | .031 | .098 | .31 | .97 | 3.0 | 8.9 | 24. | 49.  |
| 3     | .011  | .034 | .11  | .34 | 1.1 | 3.3 | 9.6 | 25. | 52.  |
| 4     | .012  | .036 | .12  | .36 | 1.1 | 3.5 | 10. | 27. | 54.  |
| 5     | .013  | .040 | .13  | .39 | 1.2 | 3.8 | 11. | 28. | 56.  |
| 6     | .014  | .043 | .14  | .43 | 1.3 | 4.1 | 12. | 30. | 58.  |
| 7     | .015  | .046 | .15  | .46 | 1.5 | 4.4 | 13. | 32. | 60.  |
| 8     | .016  | .050 | .16  | .50 | 1.6 | 4.8 | 14. | 34. | 61.  |



| Temp. | pН   |      |     |     |     |     |     |     |      |
|-------|------|------|-----|-----|-----|-----|-----|-----|------|
| °C    | 6.0  | 6.5  | 7.0 | 7.5 | 8.0 | 8.5 | 9.0 | 9.5 | 10.0 |
| 9     | .017 | .054 | .17 | .54 | 1.7 | 5.2 | 15. | 35. | 63.  |
| 10    | .019 | .059 | .19 | .59 | 1.8 | 5.6 | 16. | 37. | 65.  |
| 11    | .020 | .064 | .20 | .63 | 2.0 | 6.0 | 17. | 39. | 67.  |
| 12    | .022 | .069 | .22 | .68 | 2.1 | 6.4 | 18. | 41. | 69.  |
| 13    | .024 | .074 | .24 | .74 | 2.3 | 6.9 | 19. | 43. | 70.  |
| 14    | .025 | .080 | .25 | .80 | 2.5 | 7.4 | 20. | 45. | 72.  |
| 15    | .027 | .087 | .27 | .86 | 2.7 | 8.0 | 22. | 46. | 73.  |
| 16    | .030 | .093 | .29 | .93 | 2.9 | 8.5 | 23. | 48. | 75.  |
| 17    | .032 | .10  | .32 | 1.0 | 3.1 | 9.1 | 24. | 50. | 76.  |
| 18    | .034 | .11  | .34 | 1.1 | 3.3 | 9.8 | 26. | 52. | 77.  |
| 19    | .037 | .11  | .37 | 1.2 | 3.6 | 11. | 27. | 54. | 79.  |
| 20    | .040 | .13  | .40 | 1.2 | 3.8 | 11. | 28. | 56. | 80.  |
| 21    | .043 | .14  | .43 | 1.3 | 4.1 | 12. | 30. | 58. | 81.  |
| 22    | .046 | .15  | .46 | 1.4 | 4.4 | 13. | 32. | 59. | 82.  |
| 23    | .049 | .16  | .49 | 1.5 | 4.7 | 14. | 33. | 61. | 83.  |
| 24    | .053 | .17  | .53 | 1.7 | 5.0 | 14. | 35. | 63. | 84.  |
| 25    | .057 | .18  | .57 | 1.8 | 5.4 | 15. | 36. | 64. | 85.  |
| 26    | .061 | .19  | .61 | 1.9 | 5.8 | 16. | 38. | 66. | 86.  |
| 27    | .065 | .21  | .65 | 2.0 | 6.2 | 17. | 40. | 67. | 87.  |
| 28    | .070 | .22  | .70 | 2.2 | 6.6 | 18. | 41. | 69. | 88.  |
| 29    | .075 | .24  | .75 | 2.3 | 7.0 | 19. | 43. | 70. | 88.  |
| 30    | .081 | .25  | .80 | 2.5 | 7.5 | 20. | 45. | 72. | 89.  |

#### Phosphorus:

Current scientific evidence is insufficient to develop a firm Objective at this time. Accordingly, the following phosphorus concentrations should be considered as general guidelines, which should be supplemented by site-specific studies:

To avoid nuisance concentrations of algae in lakes, average total phosphorus concentrations for the ice-free period should not exceed 20  $\mu$ g/L;

A high level of protection against aesthetic deterioration will be provided by a total phosphorus concentration for the ice-free period of 10  $\mu$ g/L or less. This should apply to all lakes naturally below this value.

Excessive plant growth in rivers and streams should be eliminated at a total phosphorus concentration below 30  $\mu g/L$ .



#### **Bacteriological**

#### Escherichia coli:

The amount of *Escherichia coli* should not exceed 100 counts per 100 mL of water (based on a geometric mean of at least 5 samples).

Based on a recreational water quality guideline published by the Ontario Ministry of Health in 1992, this Ministry of Health guideline was specifically intended for application by the local Medical Officer of Health to swimming and bathing beaches. It is based upon a geometric mean of levels of *E. coli* determined from a minimum of 5 samples per site taken within a given swimming area and collected within a one month period. If the geometric mean *E. coli* level for the sample series at a given site exceeds 100 per 100 mL, the site should be considered unsuitable for swimming and bathing. *E. coli* was selected for the guideline because studies have determined that, among bacteria of the coliform group, *E. coli* is the most suitable and specific indicator of fecal contamination.

An analytical test with a high degree of specificity for *E. coli* regardless of water sample source, requiring no confirmation procedures, and which produces results in 21 hours has been developed and adopted by both the Ministry of Health, and Ministry of Environment and Energy laboratories.

Where testing indicates sewage or fecal contamination, a site-specific judgment must be made as to the severity of the problem and the appropriate course of action.

As of May 1, 1994, MOEE staff has been advised to base all **new** compliance, enforcement and monitoring activities on the *E. coli* test. Some water managers may find it necessary to continue testing for fecal coliforms or total coliforms. For example, where testing at a long term water quality monitoring station requires a continuous record of results using either the fecal or total coliform test to monitor trends in water quality. As a benchmark for the long term monitoring results, the former objectives for fecal coliforms and total coliforms are referenced for your information. For fecal coliforms the objective was 100 counts per 100 ml (based on a geometric mean density for a series of water samples). For total coliforms the objective was 1000 counts per 100 ml (based on a geometric mean density for a series of water samples).

#### Metals

#### Aluminum:

Aluminum amounts should not exceed the following:

| PH values    | Interim PWQO (µg/L)                     |
|--------------|-----------------------------------------|
| 4.5 to 5.5   | 15                                      |
| >5.5 to 6.5  | No more than 10 % of natural background |
| > 6.5 to 9.0 | 75                                      |

#### Antimony:

The amount of Antimony should not exceed 20 µg/L.



#### Arsenic:

The amount of Arsenic should not exceed 5 µg/L.

#### Barium:

There are currently no PWQO guidelines for Barium.

#### Beryllium:

Beryllium amounts should not exceed the following:

| Hardness as CaCO3 (mg/L) | Interim PWQO (µg/L) |
|--------------------------|---------------------|
| < 75                     | 11                  |
| >75                      | 1100                |

#### Boron:

The amount of Boron should not exceed 200 µg/L.

#### Bismuth:

There are currently no PWQO guidelines for Bismuth.

#### Cadmium:

Cadmium amounts should not exceed 0.2 µg/L.

| Hardness as CaCO3 (mg/L) | Interim PWQO (µg/L) |
|--------------------------|---------------------|
| 0 - 100                  | 0.1                 |
| >100                     | 0.5                 |

#### Calcium:

There are currently no PWQO guidelines for Calcium.

#### Chromium:

Chromium amounts should not exceed the following:

|                             | Interim PWQO (µg/L) |
|-----------------------------|---------------------|
| Hexavalent Chromium (Cr VI) | 1                   |
| Trivalent Chromium (Cr III) | 8.9                 |

#### Cobalt:

The amount of Cobalt should not exceed 0.9 µg/L.

#### Copper:

The amount of Copper should not exceed 5 µg/L.

| Hardness as CaCO3 (mg/L) | Interim PWQO (µg/L) |
|--------------------------|---------------------|
| 0-20                     | 1                   |
| >20                      | 5                   |

#### Iron:

The amount of Iron should not exceed 300µg/L.



#### Lead:

Lead amounts should not exceed the following:

| Hardness as CaCO3 (mg/L) | Interim PWQO (µg/L) |
|--------------------------|---------------------|
| < 30                     | 1                   |
| 30 to 80                 | 3                   |
| > 80                     | 5                   |

#### Magnesium:

There are currently no PWQO guidelines limiting the intake of Magnesium.

#### Manganese:

There are currently no PWQO guidelines for Manganese.

#### Molybdenum:

The amount of Molybdenum should not exceed 40 µg/L.

#### Nickel:

The amount of Nickel should not exceed 25 µg/L.

#### Potassium:

There are currently no PWQO guidelines for Potassium.

#### Selenium:

The amount of Selenium should not exceed 100 µg/L.

#### Silicon:

There are currently no PWQO guidelines for Silicon.

#### Silver:

The amount of Silver should not exceed 0.1 µg/L.

#### Strontium:

There are currently no PWQO guidelines for Strontium.

#### Thallium:

The amount of Thallium should not exceed 0.3 µg/L.

#### Tin:

There are currently no PWQO guidelines for Tin.

#### Titanium:

There are currently no PWQO guidelines for Titanium.



#### Tungsten:

The amount of Tungsten should not exceed 30 µg/L.

#### Uranium:

The amount of Uranium should not exceed 5 µg/L.

#### Vanadium:

The amount of Vanadium should not exceed 6 μg/L.

#### Zinc:

The amount of Zinc should not exceed 20 µg/L.

#### Zirconium:

The amount of Zirconium should not exceed 4 µg/L.

The following are taken from the Canadian Council of Resource and Environment Ministers (CCREM) Canadian water quality guidelines for the protection of aquatic life: Summary table, September 2007.

The information in these guidelines and supporting text is used to complement the Provincial Water Quality Objectives and Interim Objectives.

#### Nitrate:

The amount of nitrate in freshwater should not exceed 2900 µg NO<sub>3</sub>-N/L.

For protection from direct toxic effects: the guidelines do not consider indirect effects due to eutrophication.

#### Nitrite:

The amount of nitrite in freshwater should not exceed 60 µg NO<sub>2</sub>-N/L.

For protection from direct toxic effects: the guidelines do not consider indirect effects due to eutrophication.

## APPENDIX D:

# LABORATORY WATER QUALITY RESULTS



#### 2010 Blind Creek Laboratory Results

| Blind Creek Laboratory Results: Site 9-Highway 11/17 West Tributary |           |                      |            |  |  |
|---------------------------------------------------------------------|-----------|----------------------|------------|--|--|
| Parameter                                                           | Units     | PWQO                 | 04-AUG-10  |  |  |
| Physical Tests                                                      |           |                      | 13:00      |  |  |
| Conductivity (EC)                                                   | uS/cm     | n/a                  | 191        |  |  |
| Total Dissolved Solids                                              | mg/L      | n/a                  | 135        |  |  |
| Turbidity                                                           | NTU       | <10% of natural      | 1.62       |  |  |
| <u> </u>                                                            | 1,10      |                      | 1102       |  |  |
| Anions and Nutrients                                                |           |                      |            |  |  |
| Ammonia-N, Total                                                    | mg/L      | n/a                  | < 0.020    |  |  |
| Chloride (Cl)                                                       | mg/L      | n/a                  | 3.28       |  |  |
| Nitrate-N (NO3-N)                                                   | mg/L      | n/a                  | < 0.030    |  |  |
| Nitrite-N (NO2-N)                                                   | mg/L      | n/a                  | < 0.020    |  |  |
| Phosphorus (P)-Total                                                | mg/L      | 0.03                 | 0.0086     |  |  |
| Sulphate (SO4)                                                      | mg/L      | n/a                  | 1.50       |  |  |
| 1                                                                   | 8         |                      |            |  |  |
| Bacteriological Tests                                               |           |                      |            |  |  |
| Escherichia Coli                                                    | MPN/100mL | 100                  | 88         |  |  |
| Total Coliforms                                                     | MPN/100mL | 1000 (prior to 1994) | > 2420     |  |  |
|                                                                     |           |                      |            |  |  |
| Total Metals                                                        |           |                      |            |  |  |
| Aluminum (Al)                                                       | mg/L      | 0.075                | 0.038      |  |  |
| Antimony (Sb)                                                       | mg/L      | 0.02                 | < 0.0050   |  |  |
| Arsenic (As)                                                        | mg/L      | 0.005 (interim)      | < 0.0010   |  |  |
| Barium (Ba)                                                         | mg/L      | n/a                  | 0.039      |  |  |
| Beryllium (Be)                                                      | mg/L      | 0.011                | < 0.0010   |  |  |
| Bismuth (Bi)                                                        | mg/L      | n/a                  | < 0.0010   |  |  |
| Boron (B)                                                           | mg/L      | 0.2                  | < 0.050    |  |  |
| Cadmium (Cd)                                                        | mg/L      | 0.0001 (interim)     | < 0.000090 |  |  |
| Calcium (Ca)                                                        | mg/L      | n/a                  | 27.4       |  |  |
| Chromium (Cr)                                                       | mg/L      | 0.001 for Cr(VI)     | < 0.0010   |  |  |
| Cobalt (Co)                                                         | mg/L      | 0.0009               | < 0.00050  |  |  |
| Copper (Cu)                                                         | mg/L      | 0.005 (interim)      | < 0.0010   |  |  |
| Iron (Fe)                                                           | mg/L      | 0.3                  | 0.418      |  |  |
| Lead (Pb)                                                           | mg/L      | 0.001 (interim)      | < 0.0010   |  |  |
| Magnesium (Mg)                                                      | mg/L      | n/a                  | 8.51       |  |  |
| Manganese (Mn)                                                      | mg/L      | n/a                  | 0.0470     |  |  |
| Molybdenum (Mo)                                                     | mg/L      | 0.04                 | < 0.0010   |  |  |
| Nickel (Ni)                                                         | mg/L      | 0.025                | < 0.0020   |  |  |
| Potassium (K)                                                       | mg/L      | n/a                  | 1.6        |  |  |
| Selenium (Se)                                                       | mg/L      | 0.1                  | < 0.00040  |  |  |
| Silicon (Si)                                                        | mg/L      | n/a                  | 7.2        |  |  |
| Silver (Ag)                                                         | mg/L      | 0.0001               | < 0.00010  |  |  |
| Strontium (Sr)                                                      | mg/L      | n/a                  | 0.0771     |  |  |
| Thallium (Tl)                                                       | mg/L      | 0.0003               | <0.00030   |  |  |
| Tin (Sn)                                                            | mg/L      | n/a                  | <0.0010    |  |  |
| Titanium (Ti)                                                       | mg/L      | n/a                  | <0.0020    |  |  |
| Tungsten (W)                                                        | mg/L      | 0.03                 | <0.010     |  |  |
| Uranium (U)                                                         | mg/L      | 0.005                | <0.0050    |  |  |
| Vanadium (V)                                                        | mg/L      | 0.006                | 0.0015     |  |  |
| Zinc (Zn)                                                           | mg/L      | 0.02 (interim)       | <0.0030    |  |  |
| Zirconium (Zr)                                                      | mg/L      | 0.02 (interim)       | <0.0030    |  |  |

<sup>\*</sup>Bold #'s Indicate Exceedance of PWQO Guidelines



| Parameter                   | Units          | lite 10 Highway 11/17, F<br>PWQO | 04-AUG-10 |
|-----------------------------|----------------|----------------------------------|-----------|
|                             | Cints          | 11100                            | 14:10     |
| Physical Tests              | C./            | /-                               |           |
| Conductivity (EC)           | uS/cm          | n/a                              | 118       |
| Total Dissolved Solids      | mg/L           | n/a                              | 90        |
| Turbidity                   | NTU            | <10% of natural                  | 1.16      |
| A                           |                |                                  |           |
| Anions and Nutrients        | /7             | 1                                | 0.020     |
| Ammonia-N, Total            | mg/L           | n/a                              | <0.020    |
| Chloride (Cl)               | mg/L           | n/a                              | 2.31      |
| Nitrate-N (NO3-N)           | mg/L           | n/a                              | 0.126     |
| Nitrite-N (NO2-N)           | mg/L           | n/a                              | < 0.020   |
| Phosphorus (P)-Total        | mg/L           | 0.03                             | 0.0110    |
| Sulphate (SO4)              | mg/L           | n/a                              | 1.56      |
| Bacteriological Tests       |                |                                  |           |
| Escherichia Coli            | MPN/100mL      | 100                              | 110       |
| Total Coliforms             | MPN/100mL      | 1000 (prior to 1994)             | > 2420    |
| Total Comornis              | WII IN/ TOOTHL | 1000 (prior to 1774)             | > 2420    |
| Total Metals                |                |                                  |           |
| Aluminum (Al)               | mg/L           | 0.075                            | 0.017     |
| Antimony (Sb)               | mg/L           | 0.02                             | < 0.0050  |
| Arsenic (As)                | mg/L           | 0.005 (interim)                  | < 0.0010  |
| Barium (Ba)                 | mg/L           | n/a                              | 0.026     |
| Beryllium (Be)              | mg/L           | 0.011                            | < 0.0010  |
| Bismuth (Bi)                | mg/L           | n/a                              | < 0.0010  |
| Boron (B)                   | mg/L           | 0.2                              | < 0.050   |
| Cadmium (Cd)                | mg/L           | 0.0001 (interim)                 | <0.000090 |
| Calcium (Ca)                | mg/L           | n/a                              | 13.7      |
| Chromium (Cr)               | mg/L           | 0.001 for Cr(VI)                 | < 0.0010  |
| Cobalt (Co)                 | mg/L           | 0.0009                           | < 0.00050 |
| Copper (Cu)                 | mg/L           | 0.005 (interim)                  | < 0.0010  |
| Iron (Fe)                   | mg/L           | 0.3                              | 0.229     |
| Lead (Pb)                   | mg/L           | 0.001 (interim)                  | < 0.0010  |
| Magnesium (Mg)              | mg/L           | n/a                              | 5.10      |
| Manganese (Mn)              | mg/L           | n/a                              | 0.0578    |
| Molybdenum (Mo)             | mg/L           | 0.04                             | < 0.0010  |
| Nickel (Ni)                 | mg/L           | 0.025                            | 0.0021    |
| Potassium (K)               | mg/L           | n/a                              | 2.2       |
| Selenium (Se)               | mg/L           | 0.1                              | 0.00084   |
|                             |                | n/a                              | 4.0       |
| Silicon (Si)<br>Silver (Ag) | mg/L<br>mg/L   | 0.0001                           | <0.00010  |
| Strontium (Sr)              |                | n/a                              | 0.0542    |
| ` '                         | mg/L           | 0.0003                           | <0.00030  |
| Thallium (Tl)               | mg/L           | n/a                              | <0.00030  |
| Tin (Sn)                    | mg/L           | n/a                              |           |
| Titanium (Ti)               | mg/L           |                                  | <0.0020   |
| Tungsten (W)                | mg/L           | 0.03                             | <0.010    |
| Uranium (U)                 | mg/L           | 0.005                            | <0.0050   |
| Vanadium (V)                | mg/L           | 0.006                            | <0.0010   |
| Zinc (Zn)                   | mg/L           | 0.02 (interim)                   | < 0.0030  |

<sup>\*</sup>Bold #'s Indicate Exceedance of PWQO Guidelines



| Blind Creek Laboratory Results: Site 11 Lakeshore Drive, Downstream |                  |                                         |                 |  |  |
|---------------------------------------------------------------------|------------------|-----------------------------------------|-----------------|--|--|
| Parameter                                                           | Units            | PWQO                                    | 04-AUG-10       |  |  |
| Physical Tests                                                      |                  |                                         | 12:30           |  |  |
| Conductivity (EC)                                                   | uS/cm            | n/a                                     | 192             |  |  |
| Total Dissolved Solids                                              | mg/L             | n/a                                     | 138             |  |  |
| Turbidity                                                           | NTU              | <10% of natural                         | 1.67            |  |  |
| •                                                                   |                  |                                         |                 |  |  |
| Anions and Nutrients                                                |                  |                                         |                 |  |  |
| Ammonia-N, Total                                                    | mg/L             | n/a                                     | < 0.020         |  |  |
| Chloride (Cl)                                                       | mg/L             | n/a                                     | 5.24            |  |  |
| Nitrate-N (NO3-N)                                                   | mg/L             | n/a                                     | 0.042           |  |  |
| Nitrite-N (NO2-N)                                                   | mg/L             | n/a                                     | < 0.020         |  |  |
| Phosphorus (P)-Total                                                | mg/L             | 0.03                                    | 0.0119          |  |  |
| Sulphate (SO4)                                                      | mg/L             | n/a                                     | 1.59            |  |  |
|                                                                     | 8                |                                         |                 |  |  |
| Bacteriological Tests                                               |                  |                                         |                 |  |  |
| Escherichia Coli                                                    | MPN/100mL        | 100                                     | 110             |  |  |
| Total Coliforms                                                     | MPN/100mL        | 1000 (prior to 1994)                    | > 2420          |  |  |
| Town Commonne                                                       | 1111111110111111 | ,                                       | 7 2 12 0        |  |  |
| Total Metals                                                        |                  |                                         |                 |  |  |
| Aluminum (Al)                                                       | mg/L             | 0.075                                   | 0.039           |  |  |
| Antimony (Sb)                                                       | mg/L             | 0.02                                    | <0.0050         |  |  |
| Arsenic (As)                                                        | mg/L             | 0.005 (interim)                         | 0.0010          |  |  |
| Barium (Ba)                                                         | mg/L             | n/a                                     | 0.040           |  |  |
| Beryllium (Be)                                                      | mg/L             | 0.011                                   | <0.0010         |  |  |
| Bismuth (Bi)                                                        | mg/L             | n/a                                     | <0.0010         |  |  |
| Boron (B)                                                           | mg/L             | 0.2                                     | <0.050          |  |  |
| Cadmium (Cd)                                                        | mg/L             | 0.2001 (interim)                        | <0.00090        |  |  |
| Calcium (Ca)                                                        | mg/L             | n/a                                     | 26.1            |  |  |
| Chromium (Cr)                                                       |                  | 0.001 for Cr(VI)                        | <0.0010         |  |  |
| Cobalt (Co)                                                         | mg/L             | 0.0009                                  | <0.0010         |  |  |
| Copper (Cu)                                                         | mg/L             | 0.005 (interim)                         | 0.00030         |  |  |
|                                                                     | mg/L             | 0.003 (Internit)                        |                 |  |  |
| Iron (Fe)                                                           | mg/L             |                                         | 0.562           |  |  |
| Lead (Pb)                                                           | mg/L             | 0.001 (interim)<br>n/a                  | <0.0010<br>8.15 |  |  |
| Magnesium (Mg)                                                      | mg/L             | * * * * * * * * * * * * * * * * * * * * | 0.119           |  |  |
| Manganese (Mn)                                                      | mg/L             | n/a<br>0.04                             |                 |  |  |
| Molybdenum (Mo)                                                     | mg/L             | 0.04                                    | <0.0010         |  |  |
| Nickel (Ni)                                                         | mg/L             |                                         | <0.0020         |  |  |
| Potassium (K)                                                       | mg/L             | n/a                                     | 1.6             |  |  |
| Selenium (Se)                                                       | mg/L             | 0.1                                     | 0.00095         |  |  |
| Silicon (Si)                                                        | mg/L             | n/a                                     | 6.9             |  |  |
| Silver (Ag)                                                         | mg/L             | 0.0001                                  | <0.00010        |  |  |
| Strontium (Sr)                                                      | mg/L             | n/a                                     | 0.0721          |  |  |
| Thallium (Tl)                                                       | mg/L             | 0.0003                                  | <0.00030        |  |  |
| Tin (Sn)                                                            | mg/L             | n/a                                     | <0.0010         |  |  |
| Titanium (Ti)                                                       | mg/L             | n/a                                     | <0.0020         |  |  |
| Tungsten (W)                                                        | mg/L             | 0.03                                    | <0.010          |  |  |
| Uranium (U)                                                         | mg/L             | 0.005                                   | <0.0050         |  |  |
| Vanadium (V)                                                        | mg/L             | 0.006                                   | 0.0018          |  |  |
| Zinc (Zn)                                                           | mg/L             | 0.02 (interim)                          | < 0.0030        |  |  |
| Zirconium (Zr)                                                      | mg/L             | 0.004                                   | < 0.0040        |  |  |

\*Bold #'s Indicate Exceedance of PWQO Guidelines



| Blind Creek Laboratory Results: Site 12- Lake Superior Outlet |                |                      |           |  |  |
|---------------------------------------------------------------|----------------|----------------------|-----------|--|--|
| Parameter                                                     | Units          | PWQO                 | 09-AUG-10 |  |  |
| Physical Tests                                                |                |                      | 11:45     |  |  |
| Conductivity (EC)                                             | uS/cm          | n/a                  | 215       |  |  |
| Total Dissolved Solids                                        | mg/L           | n/a                  | 149       |  |  |
| Turbidity                                                     | NTU            | <10% of natural      | 0.65      |  |  |
|                                                               |                |                      |           |  |  |
| Anions and Nutrients                                          |                |                      |           |  |  |
| Ammonia-N, Total                                              | mg/L           | n/a                  | < 0.020   |  |  |
| Chloride (Cl)                                                 | mg/L           | n/a                  | 6.52      |  |  |
| Nitrate-N (NO3-N)                                             | mg/L           | n/a                  | 0.103     |  |  |
| Nitrite-N (NO2-N)                                             | mg/L           | n/a                  | < 0.020   |  |  |
| Phosphorus (P)-Total                                          | mg/L           | 0.03                 | 0.0051    |  |  |
| Sulphate (SO4)                                                | mg/L           | n/a                  | 1.39      |  |  |
| Sulphate (BO 1)                                               | mg/L           | 11/ 00               | 1.57      |  |  |
| Bacteriological Tests                                         |                |                      |           |  |  |
| Escherichia Coli                                              | MPN/100mL      | 100                  | 26        |  |  |
| Total Coliforms                                               | MPN/100mL      | 1000 (prior to 1994) | > 2420    |  |  |
| Total Comornio                                                | III I W TOOTHE | 1000 (1101 to 1571)  | × 2120    |  |  |
| Total Metals                                                  |                |                      |           |  |  |
| Aluminum (Al)                                                 | mg/L           | 0.075                | 0.014     |  |  |
| Antimony (Sb)                                                 | mg/L           | 0.02                 | < 0.0050  |  |  |
| Arsenic (As)                                                  | mg/L           | 0.005 (interim)      | < 0.0010  |  |  |
| Barium (Ba)                                                   | mg/L           | n/a                  | 0.040     |  |  |
| Beryllium (Be)                                                | mg/L           | 0.011                | < 0.0010  |  |  |
| Bismuth (Bi)                                                  | mg/L           | n/a                  | <0.0010   |  |  |
| Boron (B)                                                     | mg/L           | 0.2                  | < 0.050   |  |  |
| Cadmium (Cd)                                                  | mg/L           | 0.0001 (interim)     | <0.000090 |  |  |
| Calcium (Ca)                                                  | mg/L           | n/a                  | 27.2      |  |  |
| Chromium (Cr)                                                 | mg/L           | 0.001 for Cr(VI)     | < 0.0010  |  |  |
| Cobalt (Co)                                                   | mg/L           | 0.0009               | <0.0010   |  |  |
| Copper (Cu)                                                   | mg/L           | 0.005 (interim)      | 0.0017    |  |  |
| Iron (Fe)                                                     | mg/L           | 0.3                  | 0.156     |  |  |
| Lead (Pb)                                                     | mg/L           | 0.001 (interim)      | <0.0010   |  |  |
| Magnesium (Mg)                                                |                | n/a                  | 8.35      |  |  |
|                                                               | mg/L           | n/a                  | 0.0308    |  |  |
| Manganese (Mn) Molybdenum (Mo)                                | mg/L           | 0.04                 | <0.0010   |  |  |
| Nickel (Ni)                                                   | mg/L           | 0.025                | <0.0010   |  |  |
| Potassium (K)                                                 | mg/L           |                      | 1.5       |  |  |
| . ,                                                           | mg/L           | n/a<br>              |           |  |  |
| Selenium (Se)                                                 | mg/L<br>mg/L   |                      | <0.00040  |  |  |
| Silver (Ag)                                                   |                | n/a<br>0.0001        | 6.5       |  |  |
| Silver (Ag)<br>Strontium (Sr)                                 | mg/L           | 0.0001               | <0.00010  |  |  |
| ` /                                                           | mg/L           | n/a                  | 0.0698    |  |  |
| Thallium (Tl)                                                 | mg/L           | 0.0003               | <0.00030  |  |  |
| Tin (Sn)                                                      | mg/L           | n/a                  | <0.0010   |  |  |
| Titanium (Ti)                                                 | mg/L           | n/a                  | <0.0020   |  |  |
| Tungsten (W)                                                  | mg/L           | 0.03                 | <0.010    |  |  |
| Uranium (U)                                                   | mg/L           | 0.005                | <0.0050   |  |  |
| Vanadium (V)                                                  | mg/L           | 0.006                | < 0.0010  |  |  |
| Zinc (Zn)                                                     | mg/L           | 0.02 (interim)       | < 0.0030  |  |  |
| Zirconium (Zr)                                                | mg/L           | 0.004                | < 0.0040  |  |  |

<sup>\*</sup>Bold #'s Indicate Exceedance of PWQO Guidelines



#### Wild Goose Creek Laboratory Results

| Parameter                                                                                                                                                                                                                                                                                                                                                                                                                                                                                                                                                                                                                                                                                                                                                                                                                                                                                                                                                                                                                                                                                                                                                                                                                                                                                                                                                                                                                                                                    | Wild Goose Creek L    | aboratory Resul | ts: Site 7- Lake Superior ( | Outlet     |
|------------------------------------------------------------------------------------------------------------------------------------------------------------------------------------------------------------------------------------------------------------------------------------------------------------------------------------------------------------------------------------------------------------------------------------------------------------------------------------------------------------------------------------------------------------------------------------------------------------------------------------------------------------------------------------------------------------------------------------------------------------------------------------------------------------------------------------------------------------------------------------------------------------------------------------------------------------------------------------------------------------------------------------------------------------------------------------------------------------------------------------------------------------------------------------------------------------------------------------------------------------------------------------------------------------------------------------------------------------------------------------------------------------------------------------------------------------------------------|-----------------------|-----------------|-----------------------------|------------|
| Physical Tests         11:15           Conductivity (EC)         us/cm         n/a         172           Total Dissolved Solids         mg/L         n/a         114           Turbidity         NTU         <10% of natural         0.42           Anions and Nutrients                                                                                                                                                                                                                                                                                                                                                                                                                                                                                                                                                                                                                                                                                                                                                                                                                                                                                                                                                                                                                                                                                                                                                                                                     |                       | <del></del>     |                             |            |
| Conductivity (EC)         us/cm         n/a         172           Total Dissolved Solids         mg/L         n/a         114           Turbidity         NTU         <10% of natural                                                                                                                                                                                                                                                                                                                                                                                                                                                                                                                                                                                                                                                                                                                                                                                                                                                                                                                                                                                                                                                                                                                                                                                                                                                                                        |                       |                 |                             |            |
| Total Dissolved Solids                                                                                                                                                                                                                                                                                                                                                                                                                                                                                                                                                                                                                                                                                                                                                                                                                                                                                                                                                                                                                                                                                                                                                                                                                                                                                                                                                                                                                                                       |                       | uS/cm           | n/a                         |            |
| NTU                                                                                                                                                                                                                                                                                                                                                                                                                                                                                                                                                                                                                                                                                                                                                                                                                                                                                                                                                                                                                                                                                                                                                                                                                                                                                                                                                                                                                                                                          |                       |                 |                             |            |
| Anions and Nutrients Ammonia-N, Total mg/L n/a 6.76 Nitrate-N (NO3-N) mg/L n/a 0.057 Nitrite-N (NO2-N) mg/L n/a 0.03 0.0000 Phosphorus (P)-Total mg/L n/a 1.66  Bacteriological Tests Escherichia Coli MPN/100mL 1000 31 Total Metals Aluminum (Al) mg/L 0.02 0.005 Barlum (Ba) mg/L 0.005 (interim) 0.0010 Barium (Ba) mg/L 0.011 0.0010 Barium (Ba) mg/L 0.011 0.000 Barium (Ba) mg/L 0.001 0.0000 Barium (Ca) mg/L 0.001 (interim) 0.00010 Barium (Ca) mg/L 0.001 (interim) 0.00010 Barium (Ca) mg/L 0.001 (interim) 0.00010 Boron (B) mg/L 0.001 (interim) 0.000000 Copper (Cu) mg/L 0.001 (interim) 0.00010 Magnesium (Mg) mg/L 0.001 (interim) 0.00017 Iron (Fe) mg/L 0.001 (interim) 0.00017 Iron (Fe) mg/L 0.001 (interim) 0.00017 Magnesium (Mg) mg/L 0.002 0.005 0.0050 Magnesium (Mg) mg/L 0.001 (interim) 0.00017 Nickel (Ni) mg/L 0.002 0.0050 Silicon (Si) mg/L 0.001 (interim) 0.00010 Strontium (Se) mg/L 0.001 (interim) 0.00010 Strontium (Sr) mg/L 0.025 0.0020 Total mg/L 0.001 mg/L 0.003 0.00050 Tin (Sn) mg/L 0.0005 0.00050 Tin (Sn) mg/L 0.0005 0.00050 Tin (Sn) mg/L 0.0005 0.00050 Tin (Sn) mg/L 0.0006 0.00050 Tin (Sn) mg/L 0.0006 0.00050 Tin (Cn) mg/L 0.0006 0.00050 |                       |                 | * **                        |            |
| Ammonia-N, Total         mg/L         n/a         <0.020           Chloride (Cl)         mg/L         n/a         6.76           Nitrate-N (NO3-N)         mg/L         n/a         0.057           Nitrite-N (NO2-N)         mg/L         n/a         <0.020                                                                                                                                                                                                                                                                                                                                                                                                                                                                                                                                                                                                                                                                                                                                                                                                                                                                                                                                                                                                                                                                                                                                                                                                                | Turbianty             | 1,10            | 17070 01 11414141           | 02         |
| Chloride (CI)         mg/L         n/a         6.76           Nitrate-N (NO3-N)         mg/L         n/a         0.057           Nitrite-N (NO2-N)         mg/L         n/a         <0.020                                                                                                                                                                                                                                                                                                                                                                                                                                                                                                                                                                                                                                                                                                                                                                                                                                                                                                                                                                                                                                                                                                                                                                                                                                                                                   | Anions and Nutrients  |                 |                             |            |
| Nitrate-N (NO3-N)         mg/L         n/a         0.057           Nitrite-N (NO2-N)         mg/L         n/a         <0.020                                                                                                                                                                                                                                                                                                                                                                                                                                                                                                                                                                                                                                                                                                                                                                                                                                                                                                                                                                                                                                                                                                                                                                                                                                                                                                                                                 | Ammonia-N, Total      | mg/L            | n/a                         | < 0.020    |
| Nitrate-N (NO3-N)         mg/L         n/a         0.057           Nitrite-N (NO2-N)         mg/L         n/a         <0.020                                                                                                                                                                                                                                                                                                                                                                                                                                                                                                                                                                                                                                                                                                                                                                                                                                                                                                                                                                                                                                                                                                                                                                                                                                                                                                                                                 |                       |                 | n/a                         | 6.76       |
| Nitrite-N (NO2-N)                                                                                                                                                                                                                                                                                                                                                                                                                                                                                                                                                                                                                                                                                                                                                                                                                                                                                                                                                                                                                                                                                                                                                                                                                                                                                                                                                                                                                                                            | 1 1                   |                 | n/a                         | 0.057      |
| Phosphorus (P)-Total   mg/L   mg/L   n/a   1.66                                                                                                                                                                                                                                                                                                                                                                                                                                                                                                                                                                                                                                                                                                                                                                                                                                                                                                                                                                                                                                                                                                                                                                                                                                                                                                                                                                                                                              | ` '                   |                 | n/a                         | < 0.020    |
| Sulphate (SO4)   mg/L   n/a   1.66                                                                                                                                                                                                                                                                                                                                                                                                                                                                                                                                                                                                                                                                                                                                                                                                                                                                                                                                                                                                                                                                                                                                                                                                                                                                                                                                                                                                                                           |                       |                 | 0.03                        | < 0.0050   |
| Bacteriological Tests   Escherichia Coli   MPN/100mL   1000   31   Total Coliforms   MPN/100mL   1000 (prior to 1994)   > 2420                                                                                                                                                                                                                                                                                                                                                                                                                                                                                                                                                                                                                                                                                                                                                                                                                                                                                                                                                                                                                                                                                                                                                                                                                                                                                                                                               |                       |                 | n/a                         | 1.66       |
| Escherichia Coli                                                                                                                                                                                                                                                                                                                                                                                                                                                                                                                                                                                                                                                                                                                                                                                                                                                                                                                                                                                                                                                                                                                                                                                                                                                                                                                                                                                                                                                             | (4 4 1)               | 8               |                             |            |
| Total Coliforms         MPN/100mL         1000 (prior to 1994)         > 2420           Total Metals         Aluminum (Al)         mg/L         0.075         0.014           Antimony (Sb)         mg/L         0.002         <0.0050                                                                                                                                                                                                                                                                                                                                                                                                                                                                                                                                                                                                                                                                                                                                                                                                                                                                                                                                                                                                                                                                                                                                                                                                                                       | Bacteriological Tests |                 |                             |            |
| Total Metals                                                                                                                                                                                                                                                                                                                                                                                                                                                                                                                                                                                                                                                                                                                                                                                                                                                                                                                                                                                                                                                                                                                                                                                                                                                                                                                                                                                                                                                                 | Escherichia Coli      | MPN/100mL       | 100                         | 31         |
| Aluminum (Al)         mg/L         0.075         0.014           Antimony (Sb)         mg/L         0.02         <0.0050                                                                                                                                                                                                                                                                                                                                                                                                                                                                                                                                                                                                                                                                                                                                                                                                                                                                                                                                                                                                                                                                                                                                                                                                                                                                                                                                                     | Total Coliforms       | MPN/100mL       | 1000 (prior to 1994)        | > 2420     |
| Aluminum (Al)         mg/L         0.075         0.014           Antimony (Sb)         mg/L         0.02         <0.0050                                                                                                                                                                                                                                                                                                                                                                                                                                                                                                                                                                                                                                                                                                                                                                                                                                                                                                                                                                                                                                                                                                                                                                                                                                                                                                                                                     |                       |                 |                             |            |
| Antimony (Sb)         mg/L         0.02         <0.0050           Arsenic (As)         mg/L         0.005 (interim)         <0.0010                                                                                                                                                                                                                                                                                                                                                                                                                                                                                                                                                                                                                                                                                                                                                                                                                                                                                                                                                                                                                                                                                                                                                                                                                                                                                                                                          | <b>Total Metals</b>   |                 |                             |            |
| Arsenic (As)         mg/L         0.005 (interim)         <0.0010           Barium (Ba)         mg/L         n/a         0.029           Beryllium (Be)         mg/L         0.011         <0.0010                                                                                                                                                                                                                                                                                                                                                                                                                                                                                                                                                                                                                                                                                                                                                                                                                                                                                                                                                                                                                                                                                                                                                                                                                                                                           | Aluminum (Al)         | mg/L            | 0.075                       | 0.014      |
| Arsenic (As)         mg/L         0.005 (interim)         <0.0010           Barium (Ba)         mg/L         n/a         0.029           Beryllium (Be)         mg/L         0.011         <0.0010                                                                                                                                                                                                                                                                                                                                                                                                                                                                                                                                                                                                                                                                                                                                                                                                                                                                                                                                                                                                                                                                                                                                                                                                                                                                           | Antimony (Sb)         | mg/L            | 0.02                        | < 0.0050   |
| Barium (Ba)         mg/L         n/a         0.029           Beryllium (Be)         mg/L         0.011         <0.0010                                                                                                                                                                                                                                                                                                                                                                                                                                                                                                                                                                                                                                                                                                                                                                                                                                                                                                                                                                                                                                                                                                                                                                                                                                                                                                                                                       |                       | mg/L            | 0.005 (interim)             | < 0.0010   |
| Beryllium (Be)         mg/L         0.011         <0.0010           Bismuth (Bi)         mg/L         n/a         <0.0010                                                                                                                                                                                                                                                                                                                                                                                                                                                                                                                                                                                                                                                                                                                                                                                                                                                                                                                                                                                                                                                                                                                                                                                                                                                                                                                                                    | Barium (Ba)           |                 | n/a                         | 0.029      |
| Bismuth (Bi)         mg/L         n/a         <0.0010           Boron (B)         mg/L         0.2         <0.050                                                                                                                                                                                                                                                                                                                                                                                                                                                                                                                                                                                                                                                                                                                                                                                                                                                                                                                                                                                                                                                                                                                                                                                                                                                                                                                                                            |                       |                 | 0.011                       | < 0.0010   |
| Boron (B)         mg/L         0.2         <0.050           Cadmium (Cd)         mg/L         0.0001 (interim)         <0.000090                                                                                                                                                                                                                                                                                                                                                                                                                                                                                                                                                                                                                                                                                                                                                                                                                                                                                                                                                                                                                                                                                                                                                                                                                                                                                                                                             | · · ·                 | mg/L            | n/a                         | < 0.0010   |
| Cadmium (Cd)         mg/L         0.0001 (interim)         <0.000090           Calcium (Ca)         mg/L         n/a         21.8           Chromium (Cr)         mg/L         0.001 for Cr(VI)         <0.0010                                                                                                                                                                                                                                                                                                                                                                                                                                                                                                                                                                                                                                                                                                                                                                                                                                                                                                                                                                                                                                                                                                                                                                                                                                                              | 1 1                   |                 | 0.2                         | < 0.050    |
| Calcium (Ca)         mg/L         n/a         21.8           Chromium (Cr)         mg/L         0.001 for Cr(VI)         <0.0010                                                                                                                                                                                                                                                                                                                                                                                                                                                                                                                                                                                                                                                                                                                                                                                                                                                                                                                                                                                                                                                                                                                                                                                                                                                                                                                                             |                       |                 | 0.0001 (interim)            | < 0.000090 |
| Chromium (Cr)         mg/L         0.001 for Cr(VI)         <0.0010           Cobalt (Co)         mg/L         0.0009         <0.00050                                                                                                                                                                                                                                                                                                                                                                                                                                                                                                                                                                                                                                                                                                                                                                                                                                                                                                                                                                                                                                                                                                                                                                                                                                                                                                                                       | · · · ·               |                 |                             |            |
| Cobalt (Co)         mg/L         0.0009         <0.00050           Copper (Cu)         mg/L         0.005 (interim)         0.0017           Iron (Fe)         mg/L         0.3         <0.050                                                                                                                                                                                                                                                                                                                                                                                                                                                                                                                                                                                                                                                                                                                                                                                                                                                                                                                                                                                                                                                                                                                                                                                                                                                                               |                       |                 | 0.001 for Cr(VI)            | < 0.0010   |
| Copper (Cu)         mg/L         0.005 (interim)         0.0017           Iron (Fe)         mg/L         0.3         <0.050                                                                                                                                                                                                                                                                                                                                                                                                                                                                                                                                                                                                                                                                                                                                                                                                                                                                                                                                                                                                                                                                                                                                                                                                                                                                                                                                                  |                       |                 |                             |            |
| Iron (Fe)         mg/L         0.3         <0.050           Lead (Pb)         mg/L         0.001 (interim)         <0.0010                                                                                                                                                                                                                                                                                                                                                                                                                                                                                                                                                                                                                                                                                                                                                                                                                                                                                                                                                                                                                                                                                                                                                                                                                                                                                                                                                   | 1 1                   |                 |                             | 0.0017     |
| Lead (Pb)         mg/L         0.001 (interim)         <0.0010           Magnesium (Mg)         mg/L         n/a         7.17           Manganese (Mn)         mg/L         n/a         0.0232           Molybdenum (Mo)         mg/L         0.04         <0.0010                                                                                                                                                                                                                                                                                                                                                                                                                                                                                                                                                                                                                                                                                                                                                                                                                                                                                                                                                                                                                                                                                                                                                                                                           |                       |                 |                             | < 0.050    |
| Magnesium (Mg)         mg/L         n/a         7.17           Manganese (Mn)         mg/L         n/a         0.0232           Molybdenum (Mo)         mg/L         0.04         <0.0010                                                                                                                                                                                                                                                                                                                                                                                                                                                                                                                                                                                                                                                                                                                                                                                                                                                                                                                                                                                                                                                                                                                                                                                                                                                                                    |                       |                 | 0.001 (interim)             | < 0.0010   |
| Manganese (Mn)         mg/L         n/a         0.0232           Molybdenum (Mo)         mg/L         0.04         <0.0010                                                                                                                                                                                                                                                                                                                                                                                                                                                                                                                                                                                                                                                                                                                                                                                                                                                                                                                                                                                                                                                                                                                                                                                                                                                                                                                                                   |                       |                 |                             | 7.17       |
| Molybdenum (Mo)         mg/L         0.04         <0.0010           Nickel (Ni)         mg/L         0.025         <0.0020                                                                                                                                                                                                                                                                                                                                                                                                                                                                                                                                                                                                                                                                                                                                                                                                                                                                                                                                                                                                                                                                                                                                                                                                                                                                                                                                                   |                       |                 | n/a                         | 0.0232     |
| Nickel (Ni)         mg/L         0.025         <0.0020           Potassium (K)         mg/L         n/a         1.4           Selenium (Se)         mg/L         0.1         0.00088           Silicon (Si)         mg/L         n/a         5.8           Silver (Ag)         mg/L         0.0001         <0.00010                                                                                                                                                                                                                                                                                                                                                                                                                                                                                                                                                                                                                                                                                                                                                                                                                                                                                                                                                                                                                                                                                                                                                          |                       |                 | 0.04                        | < 0.0010   |
| Potassium (K)         mg/L         n/a         1.4           Selenium (Se)         mg/L         0.1         0.00088           Silicon (Si)         mg/L         n/a         5.8           Silver (Ag)         mg/L         0.0001         <0.00010                                                                                                                                                                                                                                                                                                                                                                                                                                                                                                                                                                                                                                                                                                                                                                                                                                                                                                                                                                                                                                                                                                                                                                                                                           |                       |                 | 0.025                       | < 0.0020   |
| Selenium (Se)         mg/L         0.1         0.00088           Silicon (Si)         mg/L         n/a         5.8           Silver (Ag)         mg/L         0.0001         <0.00010                                                                                                                                                                                                                                                                                                                                                                                                                                                                                                                                                                                                                                                                                                                                                                                                                                                                                                                                                                                                                                                                                                                                                                                                                                                                                        |                       |                 | n/a                         |            |
| Silicon (Si)         mg/L         n/a         5.8           Silver (Ag)         mg/L         0.0001         <0.00010                                                                                                                                                                                                                                                                                                                                                                                                                                                                                                                                                                                                                                                                                                                                                                                                                                                                                                                                                                                                                                                                                                                                                                                                                                                                                                                                                         | ` '                   |                 |                             |            |
| Silver (Ag)         mg/L         0.0001         <0.00010           Strontium (Sr)         mg/L         n/a         0.0468           Thallium (Tl)         mg/L         0.0003         <0.00030                                                                                                                                                                                                                                                                                                                                                                                                                                                                                                                                                                                                                                                                                                                                                                                                                                                                                                                                                                                                                                                                                                                                                                                                                                                                               |                       |                 |                             |            |
| Strontium (Sr)         mg/L         n/a         0.0468           Thallium (Tl)         mg/L         0.0003         <0.00030                                                                                                                                                                                                                                                                                                                                                                                                                                                                                                                                                                                                                                                                                                                                                                                                                                                                                                                                                                                                                                                                                                                                                                                                                                                                                                                                                  | ( )                   |                 |                             |            |
| Thallium (TI)         mg/L         0.0003         <0.00030           Tin (Sn)         mg/L         n/a         <0.0010                                                                                                                                                                                                                                                                                                                                                                                                                                                                                                                                                                                                                                                                                                                                                                                                                                                                                                                                                                                                                                                                                                                                                                                                                                                                                                                                                       |                       |                 |                             |            |
| Tin (Sn)         mg/L         n/a         <0.0010           Titanium (Ti)         mg/L         n/a         <0.0020                                                                                                                                                                                                                                                                                                                                                                                                                                                                                                                                                                                                                                                                                                                                                                                                                                                                                                                                                                                                                                                                                                                                                                                                                                                                                                                                                           |                       |                 |                             |            |
| Titanium (Ti)         mg/L         n/a         <0.0020           Tungsten (W)         mg/L         0.03         <0.010                                                                                                                                                                                                                                                                                                                                                                                                                                                                                                                                                                                                                                                                                                                                                                                                                                                                                                                                                                                                                                                                                                                                                                                                                                                                                                                                                       |                       |                 |                             |            |
| Tungsten (W)         mg/L         0.03         <0.010           Uranium (U)         mg/L         0.005         <0.0050                                                                                                                                                                                                                                                                                                                                                                                                                                                                                                                                                                                                                                                                                                                                                                                                                                                                                                                                                                                                                                                                                                                                                                                                                                                                                                                                                       |                       |                 |                             |            |
| Uranium (U)         mg/L         0.005         <0.0050           Vanadium (V)         mg/L         0.006         <0.0010                                                                                                                                                                                                                                                                                                                                                                                                                                                                                                                                                                                                                                                                                                                                                                                                                                                                                                                                                                                                                                                                                                                                                                                                                                                                                                                                                     |                       |                 |                             |            |
| Vanadium (V)         mg/L         0.006         <0.0010           Zinc (Zn)         mg/L         0.02 (interim)         <0.0030                                                                                                                                                                                                                                                                                                                                                                                                                                                                                                                                                                                                                                                                                                                                                                                                                                                                                                                                                                                                                                                                                                                                                                                                                                                                                                                                              |                       |                 |                             |            |
| Zinc (Zn) mg/L 0.02 (interim) <0.0030                                                                                                                                                                                                                                                                                                                                                                                                                                                                                                                                                                                                                                                                                                                                                                                                                                                                                                                                                                                                                                                                                                                                                                                                                                                                                                                                                                                                                                        | ` '                   |                 |                             |            |
|                                                                                                                                                                                                                                                                                                                                                                                                                                                                                                                                                                                                                                                                                                                                                                                                                                                                                                                                                                                                                                                                                                                                                                                                                                                                                                                                                                                                                                                                              |                       | · · · · · ·     |                             |            |
|                                                                                                                                                                                                                                                                                                                                                                                                                                                                                                                                                                                                                                                                                                                                                                                                                                                                                                                                                                                                                                                                                                                                                                                                                                                                                                                                                                                                                                                                              | Zirconium (Zr)        | mg/L            | 0.004                       | <0.0040    |

<sup>\*</sup>Bold #'s Indicate Exceedance of PWQO Guidelines



| Wild Goose Creek I      | Laboratory Result | s: Site 8- Lakeshore Driv | ve, Downstream |  |
|-------------------------|-------------------|---------------------------|----------------|--|
| Parameter               | Units             | PWQO                      | 04-AUG-10      |  |
| Physical Tests          | •                 |                           | 11:15          |  |
| Conductivity (EC)       | uS/cm             | n/a                       | 172            |  |
| Total Dissolved Solids  | mg/L              | n/a                       | 114            |  |
| Turbidity               | NTU               | <10% of natural           | 0.42           |  |
|                         |                   |                           |                |  |
| Anions and Nutrients    |                   |                           |                |  |
| Ammonia-N, Total        | mg/L              | n/a                       | < 0.020        |  |
| Chloride (Cl)           | mg/L              | n/a                       | 6.76           |  |
| Nitrate-N (NO3-N)       | mg/L              | n/a                       | 0.057          |  |
| Nitrite-N (NO2-N)       | mg/L              | n/a                       | < 0.020        |  |
| Phosphorus (P)-Total    | mg/L              | 0.03                      | < 0.0050       |  |
| Sulphate (SO4)          | mg/L              | n/a                       | 1.66           |  |
|                         | 8                 |                           |                |  |
| Bacteriological Tests   |                   |                           |                |  |
| Escherichia Coli        | MPN/100mL         | 100                       | 31             |  |
| Total Coliforms         | MPN/100mL         | 1000 (prior to 1994)      | > 2420         |  |
|                         |                   | 4                         | , = ==         |  |
| Total Metals            |                   |                           |                |  |
| Aluminum (Al)           | mg/L              | 0.075                     | 0.014          |  |
| Antimony (Sb)           | mg/L              | 0.02                      | < 0.0050       |  |
| Arsenic (As)            | mg/L              | 0.005 (interim)           | < 0.0010       |  |
| Barium (Ba)             | mg/L              | n/a                       | 0.029          |  |
| Beryllium (Be)          | mg/L              | 0.011                     | < 0.0010       |  |
| Bismuth (Bi)            | mg/L              | n/a                       | < 0.0010       |  |
| Boron (B)               | mg/L              | 0.2                       | <0.050         |  |
| Cadmium (Cd)            | mg/L              | 0.0001 (interim)          | <0.00090       |  |
| Calcium (Ca)            | mg/L              | n/a                       | 21.8           |  |
| Chromium (Cr)           | mg/L              | 0.001 for Cr(VI)          | <0.0010        |  |
| Cobalt (Co)             | mg/L              | 0.0009                    | < 0.00050      |  |
| Copper (Cu)             | mg/L              | 0.005 (interim)           | 0.0017         |  |
| Iron (Fe)               | mg/L              | 0.3                       | < 0.050        |  |
| Lead (Pb)               | mg/L              | 0.001 (interim)           | < 0.0010       |  |
| Magnesium (Mg)          | mg/L              | n/a                       | 7.17           |  |
| Manganese (Mn)          | mg/L              | n/a                       | 0.0232         |  |
| Molybdenum (Mo)         | mg/L              | 0.04                      | < 0.0010       |  |
| Nickel (Ni)             | mg/L              | 0.025                     | <0.0020        |  |
| Potassium (K)           | mg/L              | n/a                       | 1.4            |  |
| Selenium (Se)           | mg/L              | 0.1                       | 0.00088        |  |
| Silicon (Si)            | mg/L              | n/a                       | 5.8            |  |
| Silver (Ag)             | mg/L              | 0.0001                    | <0.00010       |  |
| Strontium (Sr)          | mg/L              | n/a                       | 0.0468         |  |
| Thallium (Tl)           | mg/L              | 0.0003                    | <0.00030       |  |
| Tin (Sn)                | mg/L              | n/a                       | < 0.0010       |  |
| Titanium (Ti)           | mg/L              | n/a                       | <0.0020        |  |
| Tungsten (W)            | mg/L              | 0.03                      | <0.010         |  |
| Uranium (U)             | mg/L              | 0.005                     | <0.0050        |  |
| Vanadium (V)            | mg/L              | 0.005                     | <0.0010        |  |
| Zinc (Zn)               | mg/L              | 0.000<br>0.02 (interim)   | <0.0010        |  |
| Zirconium (Zr)          | mg/L              | 0.02 (internit)<br>0.004  | <0.0030        |  |
| *Dold #'s Indicate Even | mg/L              | 0.004                     | <0.0040        |  |

<sup>\*</sup>Bold #'s Indicate Exceedance of PWQO Guidelines



| Wild Goose Creek I     | aboratory Resu | lts: Site 9- Highway 11/17, | Downstream |
|------------------------|----------------|-----------------------------|------------|
| Parameter              | Units          | PWQO                        | 09-AUG-10  |
| Physical Tests         | U === 0.0      |                             | 13:40      |
| Conductivity (EC)      | uS/cm          | n/a                         | 161        |
| Total Dissolved Solids | mg/L           | n/a                         | 137        |
| Turbidity              | NTU            | <10% of natural             | 1.63       |
| Turorany               | 1110           |                             | 1.00       |
| Anions and Nutrients   |                |                             |            |
| Ammonia-N, Total       | mg/L           | n/a                         | < 0.020    |
| Chloride (Cl)          | mg/L           | n/a                         | 2.68       |
| Nitrate-N (NO3-N)      | mg/L           | n/a                         | 0.057      |
| Nitrite-N (NO2-N)      | mg/L           | n/a                         | < 0.020    |
| Phosphorus (P)-Total   | mg/L           | 0.03                        | 0.0206     |
| Sulphate (SO4)         | mg/L           | n/a                         | 0.67       |
| Surprime (SS 1)        | mg/ 2          |                             | 0.07       |
| Bacteriological Tests  |                |                             |            |
| Escherichia Coli       | MPN/100mL      | 100                         | 8          |
| Total Coliforms        | MPN/100mL      | 1000 (prior to 1994)        | 1700       |
|                        |                | -                           |            |
| Total Metals           |                |                             |            |
| Aluminum (Al)          | mg/L           | 0.075                       | 0.027      |
| Antimony (Sb)          | mg/L           | 0.02                        | < 0.0050   |
| Arsenic (As)           | mg/L           | 0.005 (interim)             | < 0.0010   |
| Barium (Ba)            | mg/L           | n/a                         | 0.027      |
| Beryllium (Be)         | mg/L           | 0.011                       | < 0.0010   |
| Bismuth (Bi)           | mg/L           | n/a                         | < 0.0010   |
| Boron (B)              | mg/L           | 0.2                         | < 0.050    |
| Cadmium (Cd)           | mg/L           | 0.0001 (interim)            | < 0.000090 |
| Calcium (Ca)           | mg/L           | n/a                         | 21.2       |
| Chromium (Cr)          | mg/L           | 0.001 for Cr(VI)            | 0.0011     |
| Cobalt (Co)            | mg/L           | 0.0009                      | < 0.00050  |
| Copper (Cu)            | mg/L           | 0.005 (interim)             | < 0.0010   |
| Iron (Fe)              | mg/L           | 0.3                         | 1.18       |
| Lead (Pb)              | mg/L           | 0.001 (interim)             | < 0.0010   |
| Magnesium (Mg)         | mg/L           | n/a                         | 6.32       |
| Manganese (Mn)         | mg/L           | n/a                         | 0.0826     |
| Molybdenum (Mo)        | mg/L           | 0.04                        | < 0.0010   |
| Nickel (Ni)            | mg/L           | 0.025                       | 0.0023     |
| Potassium (K)          | mg/L           | n/a                         | 1.4        |
| Selenium (Se)          | mg/L           | 0.1                         | <0.00040   |
| Silicon (Si)           | mg/L           | n/a                         | 5.6        |
| Silver (Ag)            | mg/L           | 0.0001                      | < 0.00010  |
| Strontium (Sr)         | mg/L           | n/a                         | 0.0506     |
| Thallium (Tl)          | mg/L           | 0.0003                      | <0.00030   |
| Tin (Sn)               | mg/L           | n/a                         | < 0.0010   |
| Titanium (Ti)          | mg/L           | n/a                         | <0.0020    |
| Tungsten (W)           | mg/L           | 0.03                        | < 0.010    |
| Uranium (U)            | mg/L           | 0.005                       | <0.0050    |
| Vanadium (V)           | mg/L           | 0.005                       | 0.0011     |
| Zinc (Zn)              | mg/L           | 0.00 (interim)              | <0.0030    |
| Zirconium (Zr)         |                | 0.02 (interini)             | <0.0030    |
| Zircomuni (ZI)         | mg/L           | 0.004                       | <u> </u>   |

<sup>\*</sup>Bold #'s Indicate Exceedance of PWQO Guidelines

## APPENDIX E:

## 1999 RESULTS



|           |                 | Wild       | Goose Cre | ek Water S           | Sampling –             | - July 21 | 1, 1999        |                            |
|-----------|-----------------|------------|-----------|----------------------|------------------------|-----------|----------------|----------------------------|
| Site<br># | Time<br>Sampled | Flow (m/s) | Depth (m) | Air<br>Temp.<br>(°C) | Water<br>Temp.<br>(°C) | PH        | D.O.<br>(mg/L) | Conductivity<br>(µmhos/cm) |
| 1         | 1:10 pm         | 0.25       | 0.30      | 30                   | 25.5                   | 8.87      | 8.1            | 175                        |
| 2         | 1:45 pm         | 0.3        | 0.13      | 25.1                 | 22.7                   | 8.18      | 8.3            | 200                        |
| 3         | 11:45 am        | 0.33       | 0.36      | 32                   | 24.7                   | 7.43      | 7.0            | 205                        |
| 4         | 11:40 am        | 0.15       | 0.46      | 32                   | 24.1                   | 6.93      | 5.6            | 340                        |
| 5         | 11:25 am        | 0.17       | 0.18      | 32                   | 25                     | 7.55      | 7.7            | 455                        |
| 6         | 10:45 am        | 0.3        | 0.17      | 31                   | 22                     | 7.4       | 8.6            | 80                         |

|        | Wild Goose Creek Water Sampling – July 28, 1999 |            |           |                      |                        |      |                |                            |  |  |  |  |
|--------|-------------------------------------------------|------------|-----------|----------------------|------------------------|------|----------------|----------------------------|--|--|--|--|
| Site # | Time<br>Sampled                                 | Flow (m/s) | Depth (m) | Air<br>Temp.<br>(°C) | Water<br>Temp.<br>(°C) | PH   | D.O.<br>(mg/L) | Conductivity<br>(µmhos/cm) |  |  |  |  |
| 1      | 2:05 pm                                         | 0.75       | 0.25      | 32                   | 23.6                   | 7.76 | 8.2            | 145                        |  |  |  |  |
| 2      | 2:45 pm                                         | 0.25       | 0.1       | 32.1                 | 23.1                   | 7.54 | 8.1            | 125                        |  |  |  |  |
| 3      | 11:31 am                                        | 0.37       | 0.21      | 32                   | 22.5                   | 6.96 | 7.2            | 120                        |  |  |  |  |
| 4      | 10:30 am                                        | 0.18       | 0.10      | 26                   | 20.6                   | 6.29 | 5.3            | 145                        |  |  |  |  |
| 5      | 10:20 am                                        | 0.19       | 0.19      | 26                   | 20.1                   | 6.55 | 7.1            | 105                        |  |  |  |  |
| 6      | 1:30 pm                                         | 0.33       | 0.17      | 32                   | 20                     | 7.21 | 8.7            | 100                        |  |  |  |  |

|                              | Wild Goose Creek Water Sampling – July 28, 1999 |          |          |          |          |          |        |          |  |  |  |  |  |
|------------------------------|-------------------------------------------------|----------|----------|----------|----------|----------|--------|----------|--|--|--|--|--|
| Analytical parameters        | Units                                           | Site 1   | Site 3   | Site 4   | Site 5   | Site 6   | Range  | Average  |  |  |  |  |  |
| Cadmium<br>(Cd)              | mg/L                                            | < 0.0002 | < 0.0002 | < 0.0002 | < 0.0002 | < 0.0002 | 0      | < 0.0002 |  |  |  |  |  |
| Iron (Fe)                    | mg/L                                            | 0.21     | 1.07     | 2.40     | 0.26     | 1.43     | 2.19   | 1.074    |  |  |  |  |  |
| Lead (Pb)                    | mg/L                                            | < 0.0001 | 0.0002   | 0.0004   | 0.0002   | 0.0001   | 0.0004 | 0.00018  |  |  |  |  |  |
| Total<br>Alkalinity          | mg/L                                            | 60.5     | 57       | 50       | 40       | 42.5     | 20.5   | 50       |  |  |  |  |  |
| Total<br>Phosphorus          | mg/L                                            | 0.15     | 0.04     | 0.02     | < 0.01   | < 0.01   | 0.15   | 0.046    |  |  |  |  |  |
| Total<br>Suspended<br>Solids | mg/L                                            | 1.5      | >0.1     | 4.5      | 4.0      | 1.5      | 4.5    | 2.32     |  |  |  |  |  |
| Turbidity                    | NTU                                             | 0.33     | 1.60     | 4.44     | 1.36     | 1.60     | 4.11   | 1.866    |  |  |  |  |  |
| E. Coli                      | #/ 100 ml                                       | 20       | 20       | 30       | 10       | 10       | 20     | 18       |  |  |  |  |  |



|           |                 | Wild       | Goose Cre | eek Water            | Sampling -             | - Aug. 6 | 5, 1999        |                            |
|-----------|-----------------|------------|-----------|----------------------|------------------------|----------|----------------|----------------------------|
| Site<br># | Time<br>Sampled | Flow (m/s) | Depth (m) | Air<br>Temp.<br>(°C) | Water<br>Temp.<br>(°C) | PH       | D.O.<br>(mg/L) | Conductivity<br>(µmhos/cm) |
| 1         | 1:15 pm         | 0.29       | 0.28      | 24                   | 18.5                   | 7.82     | 11.0           | 165                        |
| 2         | 1:50 pm         | 0.33       | 0.14      | 28                   | 19.1                   | 7.78     | 9.4            | 150                        |
| 3         | 11:05 am        | 0.34       | 0.25      | 25                   | 19.6                   | 7.06     | 9.0            | 140                        |
| 4         | 10:25 am        | 0.17       | 0.46      | 24                   | 16.3                   | 6.54     | 7.0            | 100                        |
| 5         | 10:10 am        | 0.17       | 0.11      | 24                   | 17.4                   | 7.09     | 9.1            | 100                        |
| 6         | 2:25 pm         | 0.35       | 0.17      | 25                   | 16.5                   | 7.37     | 11.3           | 110                        |

|           | Wild Goose Creek Sampling - Aug. 12, 1999 |            |           |                      |                        |      |                |                            |  |  |  |  |  |
|-----------|-------------------------------------------|------------|-----------|----------------------|------------------------|------|----------------|----------------------------|--|--|--|--|--|
| Site<br># | Time<br>Sampled                           | Flow (m/s) | Depth (m) | Air<br>Temp.<br>(°C) | Water<br>Temp.<br>(°C) | РН   | D.O.<br>(mg/L) | Conductivity<br>(µmhos/cm) |  |  |  |  |  |
| 1         | 10:55 am                                  | 0.33       | 0.3       | 16                   | 15.5                   | 7.45 | 13             | 125                        |  |  |  |  |  |
| 2         | 10:16 am                                  | 0.33       | 0.16      | 16                   | 15.4                   | 7.19 | 12             | 130                        |  |  |  |  |  |
| 3         | 10:35 am                                  | 0.38       | 0.26      | 15                   | 16.3                   | 6.71 | 11.3           | 115                        |  |  |  |  |  |
| 4         | 2:15 pm                                   | 0.21       | 0.46      | 17                   | 15.5                   | 6.41 | 7.9            | 95                         |  |  |  |  |  |
| 5         | 1:45 pm                                   | 0.2        | 0.15      | 17                   | 14.4                   | 6.36 | 9.6            | 100                        |  |  |  |  |  |
| 6         | 9:30 am                                   | 0.37       | 0.21      | 16                   | 13.5                   | 6.80 | 11.8           | 85                         |  |  |  |  |  |

|                              |           | Wild Go | ose Creek | Analysis # | <sup>2</sup> 2 - Aug. 1 | 2, 1999 |       |         |
|------------------------------|-----------|---------|-----------|------------|-------------------------|---------|-------|---------|
| Analytical parameters        | Units     | Site 1  | Site 3    | Site 4     | Site 5                  | Site 6  | Range | Average |
| Cadmium<br>(Cd)              | mg/L      | NA      | NA        | NA         | NA                      | NA      | NA    | NA      |
| Iron (Fe)                    | mg/L      | 0.28    | 0.91      | 0.60       | 0.23                    | 0.97    | 74    | 0.598   |
| Lead (Pb)                    | mg/L      | NA      | NA        | NA         | NA                      | NA      | NA    | NA      |
| Total<br>Alkalinity          | mg/L      | 57      | 50.5      | 36         | 35.5                    | 38      | 21    | 43.4    |
| Total<br>Phosphorus          | mg/L      | 0.01    | 0.01      | 0.01       | 0.01                    | >0.01   | 0.01  | 0.008   |
| Total<br>Suspended<br>Solids | mg/L      | 1.0     | >0.1      | 3.5        | 4.0                     | 2.0     | 4.0   | 2.12    |
| Turbidity                    | NTU       | 0.55    | 1.89      | 1.67       | 0.87                    | 1.6     | 1.43  | 1.316   |
| E. Coli                      | #/ 100 ml | 10      | 10        | <10        | 30                      | 70      | 70    | 25      |



|        | P                                                                       | Physical Attributes                                             | of Wild Goose C                                                                                                                           | reek, 1999                                                            |
|--------|-------------------------------------------------------------------------|-----------------------------------------------------------------|-------------------------------------------------------------------------------------------------------------------------------------------|-----------------------------------------------------------------------|
| Site # | In Creek<br>Materials                                                   | Creek Bed<br>Characteristics                                    | Bank Stability                                                                                                                            | Terrain Characteristics                                               |
| 1      | Large rocks,<br>bedrock, no<br>growth                                   | Sand deposits                                                   | Some erosion on south side of culvert, mainly stable                                                                                      | Poplar, White Pine, Birch, Willows,<br>Speckled Alder                 |
| 2      | Grass, slime,<br>generally free of<br>debris                            | Small rocks, pebbles                                            | Bank erosion<br>from high water<br>levels,<br>replacement<br>cement blocks<br>placed in the<br>middle of<br>culvert to<br>maintain height | Trembling Aspen, Poplar, Mountain Maple, Birch                        |
| 3      | Small to large rocks                                                    | Very rocky, some boulders                                       | Stable, some gravel, some rock sliding from road                                                                                          | Birch, Speckled Alder, Dogwood,<br>Trembling Aspen, Poplar            |
| 4      | Some debris,<br>trees in creek,<br>water plant<br>growth                | Small – large rock, sand                                        | Erosion from<br>road, culvert<br>blocked with<br>debris                                                                                   | Mountain Ash, Poplar, Birch, forest debris piles surrounding the area |
| 5      | Large slash pile<br>directly on top<br>of creek's<br>natural path       | Large rocks,<br>coarse sand, creek<br>runs over logging<br>road | Stable banks,<br>except the<br>segment that<br>runs over the<br>road                                                                      | Dogwood, Balsam Fir, White Birch                                      |
| 6      | Minimal increek vegetation, covered cable running through & under creek | Small rocks,<br>boulders, sand                                  | Stable                                                                                                                                    | Speckled Alder, Birch, Balsam Fir                                     |



|        | Blind Creek Water Quality Analysis #1 - July 22, 1999 |          |           |                    |                  |      |                |                         |  |  |  |  |  |
|--------|-------------------------------------------------------|----------|-----------|--------------------|------------------|------|----------------|-------------------------|--|--|--|--|--|
| Site # | Time<br>Sampled                                       | Flow m/s | Depth (m) | Air<br>Temp.<br>°C | Water<br>Temp °C | pН   | D.O.<br>(mg/L) | Conductivity<br>(µmhos) |  |  |  |  |  |
| A      | 10:00 am                                              | 0.19     | 0.05      | 29                 | 15.9             | 7.76 | 10.9           | 300                     |  |  |  |  |  |
| В      | 10:20 am                                              | 0.21     | 0.19      | 28                 | 23.2             | 7.55 | 6.6            | 100                     |  |  |  |  |  |
| С      | 11:00 am                                              | 0.40     | 0.29      | 30                 | 22.8             | 8.02 | 8.2            | 365                     |  |  |  |  |  |
| D      | 2:55 pm                                               | 0.41     | 0.15      | 29                 | 26.4             | 6.84 | 6.5            | 225                     |  |  |  |  |  |
| Е      | 2:15 pm                                               | 0.09     | 0.09      | 31                 | 23.6             | 6.78 | 6.7            | 325                     |  |  |  |  |  |
| F      | 2:35 pm                                               | 0.11     | 0.12      | 31                 | 23.7             | 7.26 | 4.0            | 225                     |  |  |  |  |  |
| G      | 11:25 am                                              | 0.29     | 0.30      | 29                 | 21.3             | 7.77 | 9.0            | 160                     |  |  |  |  |  |
| Н      | 1:00 pm                                               | 0.34     | 0.11      | 32                 | 25.0             | 7.95 | 8.3            | 150                     |  |  |  |  |  |

|        | Blind Creek Water Quality Analysis #2 - July 27, 1999 |             |           |                    |                      |      |                |                         |  |  |  |  |  |
|--------|-------------------------------------------------------|-------------|-----------|--------------------|----------------------|------|----------------|-------------------------|--|--|--|--|--|
| Site # | Time<br>Sampled                                       | Flow<br>m/s | Depth (m) | Air<br>Temp.<br>°C | Water<br>Temp.<br>°C | pН   | D.O.<br>(mg/L) | Conductivity<br>(µmhos) |  |  |  |  |  |
| A      | 9:30 am                                               | 0.21        | 0.06      | 31                 | 17.2                 | 7.39 | 10.2           | 200                     |  |  |  |  |  |
| В      | 2:30 pm                                               | 0.2         | 0.17      | 33                 | 23.4                 | 7.49 | 6.7            | 125                     |  |  |  |  |  |
| С      | 10:05 am                                              | 0.41        | 0.28      | 31                 | 23.1                 | 7.79 | 7.9            | 350                     |  |  |  |  |  |
| D      | 10:45 am                                              | 0.38        | 0.13      | 31                 | 22.7                 | 6.91 | 7.2            | 235                     |  |  |  |  |  |
| Е      | 1:30 pm                                               | 0.1         | 0.1       | 33                 | 23.2                 | 6.69 | 4.6            | 195                     |  |  |  |  |  |
| F      | 1:50 pm                                               | 0.11        | 0.11      | 34                 | 22.9                 | 6.74 | 4.5            | 195                     |  |  |  |  |  |
| G      | 1:15 pm                                               | 0.33        | 0.28      | 34                 | 21.4                 | 7.43 | 12.6           | 90                      |  |  |  |  |  |
| Н      | 11:15 am                                              | 0.31        | 0.1       | 33                 | 22.4                 | 7.74 | 11.5           | 165                     |  |  |  |  |  |

| Blind Creek Water Quality Analysis #3 - August 3, 1999 |                 |          |           |                    |                  |      |                |                         |
|--------------------------------------------------------|-----------------|----------|-----------|--------------------|------------------|------|----------------|-------------------------|
| Site #                                                 | Time<br>Sampled | Flow m/s | Depth (m) | Air<br>Temp.<br>°C | Water<br>Temp °C | pН   | D.O.<br>(mg/L) | Conductivity<br>(umhos) |
| A                                                      | 9:45 am         | 0.17     | 0.04      | 19                 | 11.5             | 7.52 | 11.6           | 180                     |
| В                                                      | 10:20 am        | 0.2      | 0.17      | 19                 | 18.3             | 6.59 | 7.2            | 125                     |
| С                                                      | 10:45 pm        | 0.42     | 0.27      | 22                 | 19.5             | 7.42 | 8.4            | 180                     |
| D                                                      | 11:15 pm        | 0.45     | 0.14      | 30                 | 22.6             | 7.01 | 7.0            | 175                     |
| Е                                                      | 2:10 am         | 0.04     | 0.09      | 23                 | 19.9             | 6.48 | 3.0            | 180                     |
| F                                                      | 1:50 pm         | 0.10     | 0.1       | 26                 | 19.3             | 6.56 | 4.9            | 180                     |
| G                                                      | 1:20 pm         | 0.27     | 0.27      | 24                 | 20.1             | 7.55 | 9.1            | 80                      |
| Н                                                      | 1:00 pm         | 0.35     | 0.09      | 24                 | 23.1             | 7.90 | 8.0            | 160                     |



|        | Blind Creek Water Quality Analysis #4 - August 10, 1999 |             |           |                    |                      |      |                |                         |
|--------|---------------------------------------------------------|-------------|-----------|--------------------|----------------------|------|----------------|-------------------------|
| Site # | Timed<br>Sampled                                        | Flow<br>m/s | Depth (m) | Air<br>Temp.<br>°C | Water<br>Temp.<br>°C | pН   | D.O.<br>(mg/L) | Conductivity<br>(µmhos) |
| A      | 11:40 am                                                | 0.36        | 0.06      | 19                 | 10.9                 | 7.24 | 13.8           | 200                     |
| В      | 12:00 pm                                                | 0.22        | 0.21      | 19                 | 17.0                 | 6.82 | 9.9            | 80                      |
| C      | 12:05 pm                                                | 0.46        | 0.33      | 19                 | 16                   | 7.28 | 9.2            | 150                     |
| D      | 1:45 pm                                                 | 0.47        | 0.20      | 18                 | 16.9                 | 7.02 | 7.5            | 145                     |
| Е      | 1:00 pm                                                 | 0.07        | 0.12      | 19                 | 16.7                 | 6.66 | 6.9            | 165                     |
| F      | 1:15 pm                                                 | 0.11        | 0.11      | 19                 | 16.2                 | 6.60 | 5.5            | 180                     |
| G      | 2:05 pm                                                 | 0.32        | 0.31      | 18                 | 16.3                 | 7.31 | 9.6            | 80                      |
| Н      | 3:10 pm                                                 | 0.39        | 0.09      | 18                 | 17.4                 | 7.81 | 9.0            | 155                     |

|                              | Blind Creek Water Chemical Analysis #1 - July 27, 1999 |          |          |          |          |          |          |          |
|------------------------------|--------------------------------------------------------|----------|----------|----------|----------|----------|----------|----------|
| Analytical                   | Units                                                  | Site A   | Site B   | Site D   | Site E   | Site F   | Site G   | Site H   |
| <b>Parameters</b>            |                                                        |          |          |          |          |          |          |          |
| Cadmium<br>(Cd)              | mg/L                                                   | < 0.0002 | < 0.0002 | < 0.0002 | < 0.0002 | < 0.0002 | <0.0002  | < 0.0002 |
| Iron (Fe)                    | mg/L                                                   | 0.08     | 1.98     | 1.12     | 2.29     | 3.30     | 0.62     | 0.34     |
| Lead (Pb)                    | mg/L                                                   | < 0.0001 | 0.0002   | 0.0002   | 0.0002   | < 0.0001 | < 0.0001 | < 0.0001 |
| Total<br>Alkalinity          | mg/L                                                   | 92.0     | 49.0     | 72.5     | 85.0     | 97.5     | 39.5     | 70.0     |
| Total<br>Phosphorus<br>(P)   | mg/L                                                   | 0.08     | 0.15     | 0.11     | <0.01    | 0.11     | 0.13     | 0.09     |
| Total<br>Suspended<br>Solids | mg/L                                                   | 0.40     | 0.80     | <0.10    | 0.40     | 0.10     | <0.10    | <0.10    |
| Turbidity                    | NTU                                                    | 0.39     | 4.54     | 1.75     | 2.75     | 10.1     | 0.98     | 0.53     |
| E. coli                      | #/100mL                                                | NA       |

|                              | Blind Creek Water Chemical Analysis #2 August 10, 1999 |          |          |          |          |          |         |          |
|------------------------------|--------------------------------------------------------|----------|----------|----------|----------|----------|---------|----------|
| Analytical                   | Units                                                  | Site A   | Site B   | Site D   | Site E   | Site F   | Site G  | Site H   |
| <b>Parameters</b>            |                                                        |          |          |          |          |          |         |          |
| Cadmium<br>(Cd)              | mg/L                                                   | < 0.0001 | < 0.0001 | < 0.0001 | < 0.0001 | < 0.0001 | <0.0001 | <0.0001  |
| Iron (Fe)                    | mg/L                                                   | 0.09     | 1.58     | 0.58     | 2.61     | 3.30     | 0.63    | 0.33     |
| Lead (Pb)                    | mg/L                                                   | < 0.0001 | 0.0002   | 0.0001   | 0.0001   | < 0.0001 | 0.0001  | < 0.0001 |
| Total<br>Alkalinity          | mg/L                                                   | 88       | 36       | 64.7     | 75       | 90       | 33      | 32       |
| Total<br>Phosphorus          | mg/L                                                   | 0.01     | 0.01     | 0.01     | 0.05     | 0.09     | >0.01   | >0.01    |
| Total<br>Suspended<br>Solids | mg/L                                                   | <0.10    | <0.10    | <0.10    | <0.10    | 1.0      | <0.10   | <0.10    |
| Turbidity                    | NTU                                                    | 0.61     | 4.80     | 1.71     | 6.79     | 4.4      | 1.87    | 0.82     |
| E. coli                      | #/100mL                                                | 10       | 10       | 10       | 60       | 180      | 150     | 40       |



|        | Physical Attributes of Blind Creek, 1999                                                                                                                                                     |                                                                 |                                                                                             |                            |                 |  |  |
|--------|----------------------------------------------------------------------------------------------------------------------------------------------------------------------------------------------|-----------------------------------------------------------------|---------------------------------------------------------------------------------------------|----------------------------|-----------------|--|--|
| Site # | In Creek<br>Materials                                                                                                                                                                        | Creek Bed<br>Materials                                          | Bank Stability                                                                              | Terrain<br>Characteristics | Creek Cover     |  |  |
| A      | Beaver dam,<br>horsetails, dead/<br>dying trees in<br>creek                                                                                                                                  | Few pebbles, deep organic muck                                  | unstable                                                                                    | Low land Swamp             | 25 – 75%        |  |  |
| В      | Fallen trees<br>downstream                                                                                                                                                                   | Pebbles to<br>boulders                                          | Culvert washed<br>out, creek bed<br>stable<br>disregarding the<br>washed out culvert        | Cut area                   | 25 – 75%        |  |  |
| С      | Many fallen trees,<br>logs in creek, no<br>veg in water                                                                                                                                      | Sand, pebbles,<br>boulders, bedrock                             | Erosion around culvert, undercutting, unstable in high water                                | Mixed wood                 | 75 – 100%       |  |  |
| D      | Minimal grass in creek                                                                                                                                                                       | Boulders,<br>bedrock, sand                                      | Erosion around culvert, undercutting downstream, otherwise stable                           | Mainly hardwood            | 75 – 100%       |  |  |
| E      | Decaying organic<br>materials, reeds,<br>fallen trees, oil<br>residue on surface                                                                                                             | Mucky, detritus,<br>rocks and gravel<br>downstream              | stable                                                                                      | Lowland swamp              | 25 – 75%        |  |  |
| F      | Oily film on creek<br>surface, reeds and<br>bull rushes<br>overgrowing into<br>creek                                                                                                         | Detritus bottom,<br>mucky bottom,<br>rocks, pebbles and<br>sand | Erosion from road<br>around culvert,<br>otherwise stable                                    | Cut area/lowland<br>swamp  | 0 – 25%<br>open |  |  |
| G      | Fallen trees, logs, culvert support material erodes into creek, south side of culvert has an area of pebble and rock buildup (the creek apparently flows over it when water levels are high) | Bedrock<br>upstream, pebbles<br>down- stream                    | Undercutting<br>downstream,<br>severe erosion on<br>east bank,<br>unstable in high<br>water | Mixed wood                 | 0 – 25%<br>open |  |  |
| Н      | Water grasses,<br>rocks, pebbles                                                                                                                                                             | Boulders, rocks, sand                                           | Stable, some<br>erosion on east<br>bank due to high<br>water levels                         | Mixed wood                 | 25 – 75%        |  |  |

## **APPENDIX F:**

## FOREST ECOSYSTEM CLASSIFICATION



#### **Appendix F: Forest Ecosystem Classification**

#### **Blind Creek FEC:**

Site 9: V-6: Trembling Aspen (White Birch) - Balsam Fir/ Mountain Maple

Site 10: NA

Site 11: V-4: White Birch Hardwood and Mixedwood Site 12: V-19 Black Spruce Mixedwood/ Herb Rich

#### Wild Goose Creek FEC:

Site 7: NA

Site 8: V-1 Balsam Poplar Hardwood and Mixedwood

Site 9: V-9 Trembling Aspen Mixedwood

#### V-1 Balsam Poplar Hardwood and Mixedwood

**Description:** Hardwood and mixedwood stands containing balsam poplar in the overstory. The understory is typically herb and shrub rich with a broad diversity of species. Occurring on deep, fresh to moist mineral soils, often of lacustrine origin.

#### V-4 White Birch Hardwood and Mixedwood

**Description:** Mixedwood stands, often with a tall overstory of white pine and a secondary canopy of other tree species. The understory is typically shrub and herb rich. Occurring on deep, fresh, non-calcareous, coarse-textured, upland mineral sites.

#### V-6 Trembling Aspen (White Birch) – Balsam Fir/Mountain Maple

**Description:** Hardwood mixedwood stands with balsam fir as the main conifer tree species. The canopy is typically diffuse and two-tiered with aspen or aspen-birch in the overstory and balsam fir constituting a secondary stratum.

#### V-9 Trembling Aspen Mixedwood

**Description:** Hardwood mixedwoods with a shrub and herb rich understory. Typically, trembling aspen is the main tree species. Occurs mainly on deep, fresh, well drained mineral soils.

#### V-19 Black Spruce Mixedwood/Herb Rich

**Description:** A black spruce mixedwood type with several potential species in the overstory. The understory is typically dominated by a rich herb/dwarf layer. The shrub stratum ranges from dense to open, usually with balsam fir and black spruce as important components.

## APPENDIX G:

# PLANT SPECIES COMMON AND LATIN NAMES



#### Appendix G: Common and Latin Names of Identified Species

#### **Common and Latin Names of Identified Plants**

| Trees                  |                        |
|------------------------|------------------------|
| Common Names           | Latin Names            |
| Balsam Fir             | Abies balsamea         |
| Balsam Poplar          | Populus balsamifera    |
| Black Ash              | Fraxinus nigra         |
| Black Spruce           | Picea mariana          |
| Eastern White Cedar    | Thuja occidentalis     |
| Jack Pine              | Pinus banksiana        |
| Manitoba Maple         | Acer negundo           |
| Mountain Ash           | Sorbus americana       |
| Mountain Maple         | Acer spicatum          |
| Red Ash                | Fraxinus pennsylvanica |
| Red Pine               | Pinus resinosa         |
| Speckled Alder         | Alnus rugosa           |
| Tamarack/Eastern Larch | Larix laricina         |
| Trembling Aspen        | Populus tremuloides    |
| White Birch            | Betula papyrifera      |
| White Pine             | Pinus strobus          |
| White Spruce           | Picea glauca           |

| Shrubs              |                         |
|---------------------|-------------------------|
| Common Names        | Latin Names             |
| Balsam Poplar       | Populus balsamifera     |
| Beaked Hazel        | Corylus cornuta         |
| Bear Berry          | Arctostaphylos uva-ursi |
| Buffalo Berry       | Shepherdia canadensis   |
| Bush Honeysuckle    | Diervilla lonicera      |
| Canada Elderberry   | Sambucus canadensis     |
| Chokecherry         | Prunus virginiana       |
| Currant Spp.        | Ribes spp.              |
| Gooseberry          | Ribes spp.              |
| Hairy Honeysuckle   | Lonicera hispidula      |
| High-bush Cranberry | Viburnum trilobum       |
| Honeysuckle Spp.    | Lonicera spp.           |



| Ninebark                 | Physocarpus Spp.            |
|--------------------------|-----------------------------|
| Pincherry                | Prunus pensylvanica         |
| Prickly Wild rose        | Rosa acicularis             |
| Pussy Willow             | Salix discolor              |
| Red Berried Elder        | Sambucus racemosa           |
| Red-osier Dogwood        | Cornus stolonifera          |
| Saskatoon (serviceberry) | Amelanchier alnifolia       |
| Slender Willow           | Salix petiolaris            |
| Swamp Red Currant        | Ribes triste                |
| Sweet Gale               | Myrica gale                 |
| Wild Red Raspberry       | Rubus idaeus var. strigosus |
| Willow                   | Salix spp.                  |
| Leather Leaf             | Chamaedaphne calyculata     |

| Herbs                   |                         |  |  |  |
|-------------------------|-------------------------|--|--|--|
| Common Names            | Latin Names             |  |  |  |
| Aster                   | Symphyotrichum spp.     |  |  |  |
| Birdsfoot Trefoil       | Lotus cornicutatus      |  |  |  |
| Meadowsweet             | Latifolia               |  |  |  |
| Bunch Berry             | Cornus canadensis       |  |  |  |
| Buttercup               | Ranunculus repens       |  |  |  |
| Canada Anemone          | Anemone Canadensis      |  |  |  |
| Canada Goldenrod        | Solidago Canadensis     |  |  |  |
| Canada Mayflower        | Maianthemum             |  |  |  |
| Canada Thistle          | Cirsium arvense         |  |  |  |
| Common Evening Primose  | Oenothera biennis       |  |  |  |
| Common Plantain         | Plantago major          |  |  |  |
| Common Strawberry       | Fragaria virginiana     |  |  |  |
| Common Yarrow           | Achillea millefolium    |  |  |  |
| Corn Sow Thistle        | Sonchus arvensis        |  |  |  |
| Cow Parsnip             | Heracleum lanatum       |  |  |  |
| Cow Vetch               | Vivia cracca            |  |  |  |
| Cream Colored Vetchling | Lathyrus ochroleucus    |  |  |  |
| Creeping Bellflower     | Campanula rapunculoides |  |  |  |
| Crown Vetch             | Coronilla varia         |  |  |  |
| Dandelion               | Taraxacum officinale    |  |  |  |
| Dwarf Raspberry         | Rubus pubesiens         |  |  |  |
| Early Meadow-Rue        | Thalictrum dioicum      |  |  |  |



| Heal-All                 | Prunella vulgaris        |
|--------------------------|--------------------------|
| Hop Clover               | Trifolium aureum         |
| Kidney-leaved Violet     | Viola renifolia          |
| Jewelweed                | Impatiens capensis       |
| Large Leaf Aster         | Aster macrophyllus       |
| Fragrant Bedstraw        | Galium triflorum         |
| Golden Rod               | Solidago spp.            |
| Grasses                  | Poaceae spp.             |
| Lily                     | Liliaceace spp.          |
| Lupine                   | Lupinus polyphyllus      |
| Meadow-rue               | Thalictrum               |
| Mountain Blueeyed Grass  | Sisyrinchium montanum    |
| Naked Mitrewort          | Mitella nuda             |
| Narrowleaf Spirea        | Spiraea alba             |
| Northern Bluebell        | Mertensia paniculata     |
| Northern Blueflag        | Iris versicolor          |
| Northern Blue Violet     | Viola septentrionalis    |
| Northern Marsh Violet    | Viola epipsila           |
| Northern Sweet Coltsfoot | Petasites frigidus       |
| Nodding Trillum          | Trillium cernum          |
| Orange Hawkweed          | Hieracium aurantiacum    |
| Ox-eye Daisy             | Leucanthemum vulgare     |
| Pearly Everlasting       | Anaphalis margaritacea   |
| Pineapple Weed           | Matricaria discoidea     |
| Pink Pyrola              | Pyrola asarifolia        |
| Red Clover               | Trifolium pratense       |
| Rose-Twisted Stalk       | Streptopus amplexifolius |
| Wild Sasparilla          | Aralia nudicaulis        |
| Sedges                   | Cyperaceae spp.          |
| Silverwort               | Hepatica triloba         |
| Stone Crop               | Sedum spp.               |
| Sweet Coltsfoot          | Petasites frigidus       |
| Tall White Bog Orchid    | Platanthera dilotata     |
| Twin Flower              | Linnaea borealis         |
| Thyme Leaved Sandwort    | Arenaria serphyllifolia  |
| Violet                   | Viola spp.               |
| Water Horsetail          | Equisetum fluviatile     |
| Wild Columbine           | Aquilegia canadensis     |



| Wild Lily-of-the-valley | Maianthemum canadense |
|-------------------------|-----------------------|
| Wood Lily               | Lilium philadelphicum |
| White Baneberry         | Actaea pachypoda      |
| White Pea Spp.          | Lathyrus sativa       |
| White Sweet-Clover      | Melilotus alba        |
| Wild Chamomile          | Matricaria chamomilla |
| Wild Chives             | Allium schoenoprasum  |
| Wood Aneome             | Anemone quinquefolia  |
| Woodland Strawberry     | Fragaria Vesca        |

| Ferns/Mosses      |                           |  |
|-------------------|---------------------------|--|
| Common Names      | Latin Names               |  |
| Spike Moss        | Selaginella spp.          |  |
| Central Peat Moss | Sphagnum centrale         |  |
| Cinnamon Fern     | Osmunda cinnamomea        |  |
| Common Fern Moss  | Thuidium delicatulum      |  |
| Horsetail         | Equisetum spp.            |  |
| Lady Fern         | Athyrium filix-femina     |  |
| Meadow Horsetail  | Equisetum pratense        |  |
| Plume Moss        | Ptilium crista-castrensis |  |
| Sensitive Fern    | Onoclea sensibilis        |  |
| Stair Step Moss   | Hylocomium splendens      |  |
| Wavy Moss         | Dicranum polysetum        |  |
| Field Horsetail   | Equisetum arvense         |  |

| Aquatic Plants         |                          |
|------------------------|--------------------------|
| Common Names           | Latin Names              |
| Broad-leaved Arrowhead | Sagittaria latifolia     |
| Common Cattail         | Typha latifolia          |
| Green Algae            | Chlorophyta              |
| Pondweed               | Potamogeton spp.         |
| Water Smartweed        | Polygonum amphibium      |
| Yellow Pond Lily       | Nuphar lutea             |
| Common Bladderwort     | Utricularia vulgaris     |
| Water Plantain         | Alisma plantago-aquatica |
| Floating Arrowhead     | Saggitaria cuneata       |
| Broad Leaved Arrowhead | Saggitaria latifolia     |
| Water Arum, Wild Calla | Calla palustis           |



| Pickerelweed                | Pontederia cordata          |
|-----------------------------|-----------------------------|
| Floating Leaved Burreed     | Sparganium fluctuans        |
| Duckweed                    | Lemna spp                   |
| Large Leaved Pondweed       | Potamogeton amplifolius     |
| Floating Leaved Pondweed    | Potamogeton natans          |
| Submerged Water Starwort    | Callitriche hermaphroditica |
| Coontail                    | Ceratophyllum demersum      |
| Small Yellow Water Crowfoot | Ranunculus gmelinii         |


## APPENDIX H

## SITE PHOTOGRAPHY AND DESCRIPTIONS



#### **Appendix H: Site Photography and Descriptions**


#### **Blind Creek**



#### **Comments**


Site 9 for the Blind Creek watershed was located downstream of Highway 11/17. Parking was available one kilometre away from the site. The two upstream culverts were perched 30 centimetres above the water and algae growth was abundant on the downstream sides of the culverts. The creek was narrow with sweet gale and speckled alder on either side. There was swift flow in the relatively shallow channel and considerable suspended matter with large boulders and cobble somewhat obstructing flow. Bedrock was also visible in a portion of the channel.






Site 10 was located downstream of Highway 11/17 on the tributary east of Site 9. This site was characterized by a small drop from the concrete structure into the channel below. The water in the structure was shallow with almost no flow. This was likely in response to beaver activity upstream. Downstream from the structure there was a relatively deep, nearly stagnant pool. The pool then narrowed into a small channel where the sampling was conducted. The substrate consisted of sand with organic material and cobble. The terrestrial vegetation surrounding the site was thick and diverse relative to other locations with shrubs and sedges being the dominant vegetation and sweet gale being the dominant species. Emergent aquatic vegetation was also abundant at this site with water plantain and floating leaved pondweed surrounding the pool.





Site 11 of Blind Creek was characterized by a very large structure situated on bedrock. This site was relatively difficult to access due to private property on either side. The soil consisted of sand overlying bedrock. Speckled alder was the dominant terrestrial shrub with many herbs also present. Due to the bedrock substrate there was little aquatic vegetation at the site. Scattered patches of algae were the only aquatic plants observed.





Site 12, the Lake Superior confluence, was located on private property. This site was characterized by cobble and boulders both in the channel and on the banks adjacent to the site. The channel was shallow, with very little water flowing from the creek into Lake Superior. The substrate was nearly covered with thin filamentous algae. The vegetation above the cobble beach was unique to this location and not observed elsewhere at any of the 2010 watershed assessments. Shrub growth was thick and ninebark was the dominant species. Creeping bellflower was also abundant and black spruce was observed upstream from the site.




#### Wild Goose Creek



#### **Comments**

Site 7, the confluence with Lake Superior, was located on private property. This site was characterized by a large pool of water just before the confluence. On the west bank there was abundant shrub growth with some larger trees present. The substrate of the sampling site was entirely sand and silts causing the water to appear murky. Low water levels had caused sand to surround the mouth of the confluence, which reduced flow into a small channel cutting through the sand. While at the sight, one of the local residents also mentioned that swimmers itch was known to be present in the area





Site 8 of the Wild Goose Creek watershed was located off Lakeshore Drive. This site was characterized by a bedrock substrate upstream followed by a sandy cobble substrate downstream from the culvert. Vegetation at this site was approximately one metre back from the shore due to the presence of large boulders and cobble. The vegetation that was growing in the area was largely shrub dominated with slender willow and alder. Large quantities of brook trout and rainbow trout were observed. Flow was swift and the water was very clear. No photo documentation was collected in 1999.





### **Comments**

Site 9 was located downstream of Highway 11/17. This site was characterized by a small drop from the concrete structure into a large pool. The pool was nearly stagnant, flowing into the small channel where the sampling site was located. Substrate was characterized by silt covered boulders and an abundance of algae but low abundance of other aquatic vegetation. Boulders with woody debris trapped throughout were downstream from the sampling site. The vegetation consisted of grasses and sedges with birch, poplar and ash trees scattered throughout the area, providing little to no shade over the stream. Many of the poplars were dead, possibly due to a prior flood event. The water was slightly murky at the sampling site with no flow.

# APPENDIX I

# LABORATORY CERTIFICATES OF ANALYSIS AND ANALYTICAL REPORTS





### **Environmental Division**

**Certificate of Analysis** 

LAKEHEAD REGION CONSERVATION AUTHORITY Report Date: 16-AUG-10 15:09 (MT)

ATTN: TAMMY COOK Version: FINAL

130 CONSERVATION ROAD

P.O. BOX 10427

THUNDER BAY ON P7B 6T8

Lab Work Order #: L916676 Date Received: 05-AUG-10

Project P.O. #: NOT SUBMITTED

Job Reference:

Legal Site Desc:

CofC Numbers: L916676

Other Information:

Comments:



Richard Clara General Manager, Thunder Bay

THIS REPORT SHALL NOT BE REPRODUCED EXCEPT IN FULL WITHOUT THE WRITTEN AUTHORITY OF THE LABORATORY. ALL SAMPLES WILL BE DISPOSED OF AFTER 30 DAYS FOLLOWING ANALYSIS. PLEASE CONTACT THE LAB IF YOU REQUIRE ADDITIONAL SAMPLE STORAGE TIME.

ALS Canada Ltd.
Part of the ALS Laboratory Group
1081 Barton Street, Thunder Bay, ON P7B 5N3

Phone: +1 807 623 6463 Fax: +1 807 623 7598 www.alsglobal.com

A Campbell Brothers Limited Company

# ALS LABORATORY GROUP ANALYTICAL REPORT

|                          | Sample ID<br>Description<br>Sampled Date<br>Sampled Time<br>Client ID | L916676-1<br>WATER<br>04-AUG-10<br>11:15<br>WG2 WILD<br>GOOSE CREEK -<br>SITE #2 | L916676-2<br>WATER<br>04-AUG-10<br>12:30<br>BC11 BLIND<br>CREEK - SITE #11 | L916676-3<br>WATER<br>04-AUG-10<br>13:00<br>BC9 BLIND<br>CREEK - SITE #9 | L916676-4<br>WATER<br>04-AUG-10<br>14:10<br>BC10 BLIND<br>CREEK - SITE #10 |  |
|--------------------------|-----------------------------------------------------------------------|----------------------------------------------------------------------------------|----------------------------------------------------------------------------|--------------------------------------------------------------------------|----------------------------------------------------------------------------|--|
| Grouping                 | Analyte                                                               |                                                                                  |                                                                            |                                                                          |                                                                            |  |
| WATER                    |                                                                       |                                                                                  |                                                                            |                                                                          |                                                                            |  |
| Physical Tests           | Conductivity (EC) (uS/cm)                                             | 172                                                                              | 192                                                                        | 191                                                                      | 118                                                                        |  |
|                          | Total Dissolved Solids (mg/L)                                         | 114                                                                              | 138                                                                        | 135                                                                      | 90                                                                         |  |
|                          | Turbidity (NTU)                                                       | 0.42                                                                             | 1.67                                                                       | 1.62                                                                     | 1.16                                                                       |  |
| Anions and<br>Nutrients  | Ammonia-N, Total (mg/L)                                               | <0.020                                                                           | <0.020                                                                     | <0.020                                                                   | <0.020                                                                     |  |
|                          | Chloride (CI) (mg/L)                                                  | 6.76                                                                             | 5.24                                                                       | 3.28                                                                     | 2.31                                                                       |  |
|                          | Nitrate-N (NO3-N) (mg/L)                                              | 0.057                                                                            | 0.042                                                                      | <0.030                                                                   | 0.126                                                                      |  |
|                          | Nitrite-N (NO2-N) (mg/L)                                              | <0.020                                                                           | <0.020                                                                     | <0.020                                                                   | <0.020                                                                     |  |
|                          | Phosphorus (P)-Total (mg/L)                                           | <0.0050                                                                          | 0.0119                                                                     | 0.0086                                                                   | 0.0110                                                                     |  |
|                          | Sulphate (SO4) (mg/L)                                                 | 1.66                                                                             | 1.59                                                                       | 1.50                                                                     | 1.56                                                                       |  |
| Bacteriological<br>Tests | Escherichia Coli (MPN/100mL)                                          | 31                                                                               | 110                                                                        | 88                                                                       | 110                                                                        |  |
|                          | Total Coliforms (MPN/100mL)                                           | > 2420                                                                           | > 2420                                                                     | > 2420                                                                   | > 2420                                                                     |  |
| Total Metals             | Aluminum (Al) (mg/L)                                                  | 0.014                                                                            | 0.039                                                                      | 0.038                                                                    | 0.017                                                                      |  |
|                          | Antimony (Sb) (mg/L)                                                  | <0.0050                                                                          | <0.0050                                                                    | <0.0050                                                                  | <0.0050                                                                    |  |
|                          | Arsenic (As) (mg/L)                                                   | <0.0010                                                                          | 0.0010                                                                     | <0.0010                                                                  | <0.0010                                                                    |  |
|                          | Barium (Ba) (mg/L)                                                    | 0.029                                                                            | 0.040                                                                      | 0.039                                                                    | 0.026                                                                      |  |
|                          | Beryllium (Be) (mg/L)                                                 | <0.0010                                                                          | <0.0010                                                                    | <0.0010                                                                  | <0.0010                                                                    |  |
|                          | Bismuth (Bi) (mg/L)                                                   | <0.0010                                                                          | <0.0010                                                                    | <0.0010                                                                  | <0.0010                                                                    |  |
|                          | Boron (B) (mg/L)                                                      | <0.050                                                                           | <0.050                                                                     | <0.050                                                                   | <0.050                                                                     |  |
|                          | Cadmium (Cd) (mg/L)                                                   | <0.000090                                                                        | <0.000090                                                                  | <0.000090                                                                | <0.000090                                                                  |  |
|                          | Calcium (Ca) (mg/L)                                                   | 21.8                                                                             | 26.1                                                                       | 27.4                                                                     | 13.7                                                                       |  |
|                          | Chromium (Cr) (mg/L)                                                  | <0.0010                                                                          | <0.0010                                                                    | <0.0010                                                                  | <0.0010                                                                    |  |
|                          | Cobalt (Co) (mg/L)                                                    | <0.00050                                                                         | <0.00050                                                                   | <0.00050                                                                 | <0.00050                                                                   |  |
|                          | Copper (Cu) (mg/L)                                                    | 0.0017                                                                           | 0.0013                                                                     | <0.0010                                                                  | <0.0010                                                                    |  |
|                          | Iron (Fe) (mg/L)                                                      | <0.050                                                                           | 0.562                                                                      | 0.418                                                                    | 0.229                                                                      |  |
|                          | Lead (Pb) (mg/L)                                                      | <0.0010                                                                          | <0.0010                                                                    | <0.0010                                                                  | <0.0010                                                                    |  |
|                          | Magnesium (Mg) (mg/L)                                                 | 7.17                                                                             | 8.15                                                                       | 8.51                                                                     | 5.10                                                                       |  |
|                          | Manganese (Mn) (mg/L)                                                 | 0.0232                                                                           | 0.119                                                                      | 0.0470                                                                   | 0.0578                                                                     |  |
|                          | Molybdenum (Mo) (mg/L)                                                | <0.0010                                                                          | <0.0010                                                                    | <0.0010                                                                  | <0.0010                                                                    |  |
|                          | Nickel (Ni) (mg/L)                                                    | <0.0020                                                                          | <0.0020                                                                    | <0.0020                                                                  | 0.0021                                                                     |  |
|                          | Potassium (K) (mg/L)                                                  | 1.4                                                                              | 1.6                                                                        | 1.6                                                                      | 2.2                                                                        |  |
|                          | Selenium (Se) (mg/L)                                                  | 0.00088                                                                          | 0.00095                                                                    | <0.00040                                                                 | 0.00084                                                                    |  |
|                          | Silicon (Si) (mg/L)                                                   | 5.8                                                                              | 6.9                                                                        | 7.2                                                                      | 4.0                                                                        |  |
|                          | Silver (Ag) (mg/L)                                                    | <0.00010                                                                         | <0.00010                                                                   | <0.00010                                                                 | <0.00010                                                                   |  |
|                          | Strontium (Sr) (mg/L)                                                 | 0.0468                                                                           | 0.0721                                                                     | 0.0771                                                                   | 0.0542                                                                     |  |
|                          | Thallium (TI) (mg/L)                                                  | <0.00030                                                                         | <0.00030                                                                   | <0.00030                                                                 | <0.00030                                                                   |  |
|                          | Tin (Sn) (mg/L)                                                       | <0.0010                                                                          | <0.0010                                                                    | <0.0010                                                                  | <0.0010                                                                    |  |

# ALS LABORATORY GROUP ANALYTICAL REPORT

|              |                       | Sample ID<br>Description<br>Sampled Date<br>Sampled Time<br>Client ID | L916676-1 WATER 04-AUG-10 11:15 WG2 WILD GOOSE CREEK - SITE #2 | L916676-2<br>WATER<br>04-AUG-10<br>12:30<br>BC11 BLIND<br>CREEK - SITE #11 | L916676-3<br>WATER<br>04-AUG-10<br>13:00<br>BC9 BLIND<br>CREEK - SITE #9 | L916676-4 WATER 04-AUG-10 14:10 BC10 BLIND CREEK - SITE #10 |  |
|--------------|-----------------------|-----------------------------------------------------------------------|----------------------------------------------------------------|----------------------------------------------------------------------------|--------------------------------------------------------------------------|-------------------------------------------------------------|--|
| Grouping     | Analyte               |                                                                       |                                                                |                                                                            |                                                                          |                                                             |  |
| WATER        |                       |                                                                       |                                                                |                                                                            |                                                                          |                                                             |  |
| Total Metals | Titanium (Ti) (mg/L)  |                                                                       | <0.0020                                                        | <0.0020                                                                    | <0.0020                                                                  | <0.0020                                                     |  |
|              | Tungsten (W ) (mg/L)  |                                                                       | <0.010                                                         | <0.010                                                                     | <0.010                                                                   | <0.010                                                      |  |
|              | Uranium (U) (mg/L)    |                                                                       | <0.0050                                                        | <0.0050                                                                    | <0.0050                                                                  | <0.0050                                                     |  |
|              | Vanadium (V) (mg/L)   |                                                                       | <0.0010                                                        | 0.0018                                                                     | 0.0015                                                                   | <0.0010                                                     |  |
|              | Zinc (Zn) (mg/L)      |                                                                       | <0.0030                                                        | <0.0030                                                                    | <0.0030                                                                  | <0.0030                                                     |  |
|              | Zirconium (Zr) (mg/L) |                                                                       | <0.0040                                                        | <0.0040                                                                    | <0.0040                                                                  | <0.0040                                                     |  |
|              |                       |                                                                       |                                                                |                                                                            |                                                                          |                                                             |  |
|              |                       |                                                                       |                                                                |                                                                            |                                                                          |                                                             |  |

### **Reference Information**

### **Test Method References:**

| CL-TB<br>EC-CAP-TB<br>MET-ONT-PWQO-WT<br>NH4-TB | Matrix | Test Description          | Method Reference**             |
|-------------------------------------------------|--------|---------------------------|--------------------------------|
| MET-ONT-PWQO-WT                                 | Water  | Chloride (CI)             | APHA 4110 B-Ion Chromatography |
|                                                 | Water  | Conductivity (EC)         | APHA 2510 B-electrode          |
| NU4_TD                                          | Water  | Metals, Total PWQO        | EPA 200.8 (ICP/MS)             |
| NU4-10                                          | Water  | Ammonia-N, Total          | APHA 4500-NH3 G - Colourimetry |
| NO2-TB                                          | Water  | Nitrite-N                 | APHA 4110 B-Ion Chromatography |
| NO3-TB                                          | Water  | Nitrate-N                 | APHA 4110 B-Ion Chromatography |
| Р-ТОТ-ТВ                                        | Water  | Phosphorus (P)-Total      | APHA 4500-P B,F Colourimetry   |
| SO4-TB                                          | Water  | Sulphate (SO4)            | APHA 4110 B-Ion Chromatography |
| SOLIDS-TDS-TB                                   | Water  | Total Dissolved Solids    | APHA 2540 C                    |
| TC,EC-18QT97-TB                                 | Water  | Total Coliform and E.coli | APHA SM 9223B C-18             |
| TURBIDITY-TB                                    | Water  | Turbidity                 | APHA 2130 B-Nephelometer       |

<sup>\*\*</sup> ALS test methods may incorporate modifications from specified reference methods to improve performance.

The last two letters of the above test code(s) indicate the laboratory that performed analytical analysis for that test. Refer to the list below:

| <b>Laboratory Definition Code</b> | Laboratory Location                                 |
|-----------------------------------|-----------------------------------------------------|
| WT                                | ALS LABORATORY GROUP - WATERLOO, ONTARIO, CANADA    |
| ТВ                                | ALS LABORATORY GROUP - THUNDER BAY, ONTARIO, CANADA |

### **Chain of Custody Numbers:**

L916676

### **GLOSSARY OF REPORT TERMS**

Surrogate A compound that is similar in behaviour to target analyte(s), but that does not occur naturally in environmental samples. For applicable tests, surrogates are added to samples prior to analysis as a check on recovery.

mg/kg milligrams per kilogram based on dry weight of sample.

mg/kg wwt milligrams per kilogram based on wet weight of sample.

mg/kg lwt milligrams per kilogram based on lipid-adjusted weight of sample.

mg/L milligrams per litre.

< - Less than.

D.L. The reported Detection Limit, also known as the Limit of Reporting (LOR).

N/A Result not available. Refer to qualifier code and definition for explanation.

Test results reported relate only to the samples as received by the laboratory.

UNLESS OTHERWISE STATED, ALL SAMPLES WERE RECEIVED IN ACCEPTABLE CONDITION.

Analytical results in unsigned test reports with the DRAFT watermark are subject to change, pending final QC review.

|          | iq                                                            | 13.8/12.9                                                                                                                                                                                                                                                                                                                                                                                                                                                                                                                                                                                                                                                                                                                                                                                                                                                                                                                                                                                                                                                                                                                                                                                                                                                                                                                                                                                                                                                                                                                                                                                                                                                                                                                                                                                                                                                                                                                                                                                                                                                                                                                      |                                                                                                               |
|----------|---------------------------------------------------------------|--------------------------------------------------------------------------------------------------------------------------------------------------------------------------------------------------------------------------------------------------------------------------------------------------------------------------------------------------------------------------------------------------------------------------------------------------------------------------------------------------------------------------------------------------------------------------------------------------------------------------------------------------------------------------------------------------------------------------------------------------------------------------------------------------------------------------------------------------------------------------------------------------------------------------------------------------------------------------------------------------------------------------------------------------------------------------------------------------------------------------------------------------------------------------------------------------------------------------------------------------------------------------------------------------------------------------------------------------------------------------------------------------------------------------------------------------------------------------------------------------------------------------------------------------------------------------------------------------------------------------------------------------------------------------------------------------------------------------------------------------------------------------------------------------------------------------------------------------------------------------------------------------------------------------------------------------------------------------------------------------------------------------------------------------------------------------------------------------------------------------------|---------------------------------------------------------------------------------------------------------------|
| SIF      | ( ) Aug 5/0/2:35                                              | 5-AU6(0)2:15   13.4°C                                                                                                                                                                                                                                                                                                                                                                                                                                                                                                                                                                                                                                                                                                                                                                                                                                                                                                                                                                                                                                                                                                                                                                                                                                                                                                                                                                                                                                                                                                                                                                                                                                                                                                                                                                                                                                                                                                                                                                                                                                                                                                          | Released by:  Released by:  Dan Brazeau Aug 05, dold 14:18 Received by:                                       |
| ions:    | Me: Les<br>∏me:                                               | By the use of this form the user acknowledges and agrees with the Terms and Conditions as specimed on the back page of the minor of the user acknowledges and agrees with the Terms and Conditions as specimed on the back page of the minor of the user acknowledges and agrees with the Terms and Conditions as specimed on the back page of the minor of the user acknowledges and agrees with the Terms and Conditions as specimed on the back page of the minor of the user acknowledges and agrees with the Terms and Conditions as specimed on the back page of the minor of the user acknowledges and agrees with the Terms and Conditions as specimed on the back page of the minor of the user acknowledges and agrees with the Terms and Conditions as specimed on the back page of the minor of the user acknowledges and agrees with the Terms and Conditions as specimed on the back page of the minor of the user acknowledges and agrees with the Terms and Conditions as specimed on the back page of the minor of the user acknowledges and agrees with the user acknowledges and the user acknowledges are acknowledges and the user acknowledges and the user acknowledges and the user acknowledges and the user acknowledges acknowledge | By the use of this form the user acknowledges and                                                             |
|          | this form LEGIBLY.                                            | Eatiture to complete all portions of this form may delay analysis. Please fill in this form LEGIBLY.                                                                                                                                                                                                                                                                                                                                                                                                                                                                                                                                                                                                                                                                                                                                                                                                                                                                                                                                                                                                                                                                                                                                                                                                                                                                                                                                                                                                                                                                                                                                                                                                                                                                                                                                                                                                                                                                                                                                                                                                                           | Circle one - Note drinking water samples MUST USE DW Chain of Custody                                         |
|          |                                                               |                                                                                                                                                                                                                                                                                                                                                                                                                                                                                                                                                                                                                                                                                                                                                                                                                                                                                                                                                                                                                                                                                                                                                                                                                                                                                                                                                                                                                                                                                                                                                                                                                                                                                                                                                                                                                                                                                                                                                                                                                                                                                                                                | Reg 153 Table 1 2 3 TCLP MISA (PWGO) OTHER (please specify):                                                  |
|          |                                                               | Special Instructions / Regulations / Hazardous Details                                                                                                                                                                                                                                                                                                                                                                                                                                                                                                                                                                                                                                                                                                                                                                                                                                                                                                                                                                                                                                                                                                                                                                                                                                                                                                                                                                                                                                                                                                                                                                                                                                                                                                                                                                                                                                                                                                                                                                                                                                                                         | Spec                                                                                                          |
|          |                                                               |                                                                                                                                                                                                                                                                                                                                                                                                                                                                                                                                                                                                                                                                                                                                                                                                                                                                                                                                                                                                                                                                                                                                                                                                                                                                                                                                                                                                                                                                                                                                                                                                                                                                                                                                                                                                                                                                                                                                                                                                                                                                                                                                |                                                                                                               |
|          |                                                               |                                                                                                                                                                                                                                                                                                                                                                                                                                                                                                                                                                                                                                                                                                                                                                                                                                                                                                                                                                                                                                                                                                                                                                                                                                                                                                                                                                                                                                                                                                                                                                                                                                                                                                                                                                                                                                                                                                                                                                                                                                                                                                                                |                                                                                                               |
|          |                                                               |                                                                                                                                                                                                                                                                                                                                                                                                                                                                                                                                                                                                                                                                                                                                                                                                                                                                                                                                                                                                                                                                                                                                                                                                                                                                                                                                                                                                                                                                                                                                                                                                                                                                                                                                                                                                                                                                                                                                                                                                                                                                                                                                |                                                                                                               |
|          | NOT CONSUMED                                                  |                                                                                                                                                                                                                                                                                                                                                                                                                                                                                                                                                                                                                                                                                                                                                                                                                                                                                                                                                                                                                                                                                                                                                                                                                                                                                                                                                                                                                                                                                                                                                                                                                                                                                                                                                                                                                                                                                                                                                                                                                                                                                                                                |                                                                                                               |
|          |                                                               |                                                                                                                                                                                                                                                                                                                                                                                                                                                                                                                                                                                                                                                                                                                                                                                                                                                                                                                                                                                                                                                                                                                                                                                                                                                                                                                                                                                                                                                                                                                                                                                                                                                                                                                                                                                                                                                                                                                                                                                                                                                                                                                                |                                                                                                               |
|          |                                                               |                                                                                                                                                                                                                                                                                                                                                                                                                                                                                                                                                                                                                                                                                                                                                                                                                                                                                                                                                                                                                                                                                                                                                                                                                                                                                                                                                                                                                                                                                                                                                                                                                                                                                                                                                                                                                                                                                                                                                                                                                                                                                                                                |                                                                                                               |
|          |                                                               | 04-AUG-10 14:10 (2000)                                                                                                                                                                                                                                                                                                                                                                                                                                                                                                                                                                                                                                                                                                                                                                                                                                                                                                                                                                                                                                                                                                                                                                                                                                                                                                                                                                                                                                                                                                                                                                                                                                                                                                                                                                                                                                                                                                                                                                                                                                                                                                         | BC10 Blind Creek                                                                                              |
| <u>_</u> |                                                               |                                                                                                                                                                                                                                                                                                                                                                                                                                                                                                                                                                                                                                                                                                                                                                                                                                                                                                                                                                                                                                                                                                                                                                                                                                                                                                                                                                                                                                                                                                                                                                                                                                                                                                                                                                                                                                                                                                                                                                                                                                                                                                                                | B( Q                                                                                                          |
| T        | 0                                                             | 12'00                                                                                                                                                                                                                                                                                                                                                                                                                                                                                                                                                                                                                                                                                                                                                                                                                                                                                                                                                                                                                                                                                                                                                                                                                                                                                                                                                                                                                                                                                                                                                                                                                                                                                                                                                                                                                                                                                                                                                                                                                                                                                                                          | BC11 Blind Creek - Site                                                                                       |
| Ŧ        | 9                                                             | ? =                                                                                                                                                                                                                                                                                                                                                                                                                                                                                                                                                                                                                                                                                                                                                                                                                                                                                                                                                                                                                                                                                                                                                                                                                                                                                                                                                                                                                                                                                                                                                                                                                                                                                                                                                                                                                                                                                                                                                                                                                                                                                                                            | 1 MGD Wild Good Creek - Site * 17                                                                             |
| #        |                                                               | 21:11                                                                                                                                                                                                                                                                                                                                                                                                                                                                                                                                                                                                                                                                                                                                                                                                                                                                                                                                                                                                                                                                                                                                                                                                                                                                                                                                                                                                                                                                                                                                                                                                                                                                                                                                                                                                                                                                                                                                                                                                                                                                                                                          | (This description will appear on the rep                                                                      |
| Nur      | R. To                                                         | Date Time Sample Type                                                                                                                                                                                                                                                                                                                                                                                                                                                                                                                                                                                                                                                                                                                                                                                                                                                                                                                                                                                                                                                                                                                                                                                                                                                                                                                                                                                                                                                                                                                                                                                                                                                                                                                                                                                                                                                                                                                                                                                                                                                                                                          |                                                                                                               |
| nber of  | out<br>ital<br>utr                                            | Contact: Sampler: 0.8/07464                                                                                                                                                                                                                                                                                                                                                                                                                                                                                                                                                                                                                                                                                                                                                                                                                                                                                                                                                                                                                                                                                                                                                                                                                                                                                                                                                                                                                                                                                                                                                                                                                                                                                                                                                                                                                                                                                                                                                                                                                                                                                                    | Lab Work Order#                                                                                               |
| Cont     | lifar                                                         | Quote # Q33774                                                                                                                                                                                                                                                                                                                                                                                                                                                                                                                                                                                                                                                                                                                                                                                                                                                                                                                                                                                                                                                                                                                                                                                                                                                                                                                                                                                                                                                                                                                                                                                                                                                                                                                                                                                                                                                                                                                                                                                                                                                                                                                 |                                                                                                               |
| ainer    |                                                               | 100:                                                                                                                                                                                                                                                                                                                                                                                                                                                                                                                                                                                                                                                                                                                                                                                                                                                                                                                                                                                                                                                                                                                                                                                                                                                                                                                                                                                                                                                                                                                                                                                                                                                                                                                                                                                                                                                                                                                                                                                                                                                                                                                           | ed for this submission.                                                                                       |
| 5        | E                                                             | PO / AFE:                                                                                                                                                                                                                                                                                                                                                                                                                                                                                                                                                                                                                                                                                                                                                                                                                                                                                                                                                                                                                                                                                                                                                                                                                                                                                                                                                                                                                                                                                                                                                                                                                                                                                                                                                                                                                                                                                                                                                                                                                                                                                                                      |                                                                                                               |
|          | 1                                                             | Job #:                                                                                                                                                                                                                                                                                                                                                                                                                                                                                                                                                                                                                                                                                                                                                                                                                                                                                                                                                                                                                                                                                                                                                                                                                                                                                                                                                                                                                                                                                                                                                                                                                                                                                                                                                                                                                                                                                                                                                                                                                                                                                                                         | Invoice To Same as Report? Yes NO  THE CHIESTONS BELOW MUST BE ANSWERED FOR WATER SAMPLES (circle Yes or No.) |
|          | Please indicate below Filtered, Preserved or both (F, F, F/F) | Client / Project Information                                                                                                                                                                                                                                                                                                                                                                                                                                                                                                                                                                                                                                                                                                                                                                                                                                                                                                                                                                                                                                                                                                                                                                                                                                                                                                                                                                                                                                                                                                                                                                                                                                                                                                                                                                                                                                                                                                                                                                                                                                                                                                   | Fax: 345-4156                                                                                                 |
|          | Analysis Request                                              | Email 2:0 (C)   E   D)   A B C S S S S                                                                                                                                                                                                                                                                                                                                                                                                                                                                                                                                                                                                                                                                                                                                                                                                                                                                                                                                                                                                                                                                                                                                                                                                                                                                                                                                                                                                                                                                                                                                                                                                                                                                                                                                                                                                                                                                                                                                                                                                                                                                                         | BOY ON PTB 678                                                                                                |
| L        | For Emergency < 1 Day, ASAP or Weekend - Contact ALS          |                                                                                                                                                                                                                                                                                                                                                                                                                                                                                                                                                                                                                                                                                                                                                                                                                                                                                                                                                                                                                                                                                                                                                                                                                                                                                                                                                                                                                                                                                                                                                                                                                                                                                                                                                                                                                                                                                                                                                                                                                                                                                                                                |                                                                                                               |
| <u></u>  | Emergency (1 Business Day) - 100% Surcharge                   | V Box V Dym                                                                                                                                                                                                                                                                                                                                                                                                                                                                                                                                                                                                                                                                                                                                                                                                                                                                                                                                                                                                                                                                                                                                                                                                                                                                                                                                                                                                                                                                                                                                                                                                                                                                                                                                                                                                                                                                                                                                                                                                                                                                                                                    |                                                                                                               |
| <u> </u> | Priority (Specify Date Required → → ) Surcharges apply        | dard Other (specify):                                                                                                                                                                                                                                                                                                                                                                                                                                                                                                                                                                                                                                                                                                                                                                                                                                                                                                                                                                                                                                                                                                                                                                                                                                                                                                                                                                                                                                                                                                                                                                                                                                                                                                                                                                                                                                                                                                                                                                                                                                                                                                          | Company: Lake Nonion Conservation Authority                                                                   |
|          | Regular (Default)                                             | mat / Dis                                                                                                                                                                                                                                                                                                                                                                                                                                                                                                                                                                                                                                                                                                                                                                                                                                                                                                                                                                                                                                                                                                                                                                                                                                                                                                                                                                                                                                                                                                                                                                                                                                                                                                                                                                                                                                                                                                                                                                                                                                                                                                                      |                                                                                                               |





### **Environmental Division**

### **Certificate of Analysis**

LAKEHEAD REGION CONSERVATION AUTHORITY Report Date: 19-AUG-10 14:17 (MT)

ATTN: SCOTT DREBIT Version: FINAL

130 CONSERVATION ROAD

P.O. BOX 10427

THUNDER BAY ON P7B 6T8

Lab Work Order #: L918252 Date Received: 10-AUG-10

Project P.O. #: NOT SUBMITTED

Job Reference: Legal Site Desc:

CofC Numbers: 1918252

Other Information:

Comments:



Richard Clara General Manager, Thunder Bay

THIS REPORT SHALL NOT BE REPRODUCED EXCEPT IN FULL WITHOUT THE WRITTEN AUTHORITY OF THE LABORATORY. ALL SAMPLES WILL BE DISPOSED OF AFTER 30 DAYS FOLLOWING ANALYSIS. PLEASE CONTACT THE LAB IF YOU REQUIRE ADDITIONAL SAMPLE STORAGE TIME.

ALS Canada Ltd.
Part of the ALS Laboratory Group
1081 Barton Street, Thunder Bay, ON P7B 5N3

Phone: +1 807 623 6463 Fax: +1 807 623 7598 www.alsglobal.com

A Campbell Brothers Limited Company

# ALS LABORATORY GROUP ANALYTICAL REPORT 19-AUG-10 14:17 (MT)

|                          | Sample ID<br>Description<br>Sampled Date<br>Sampled Time<br>Client ID | L918252-1<br>WATER<br>09-AUG-10<br>11:45<br>BC12 BLIND<br>CREEK - SITE #12 | L918252-2<br>WATER<br>09-AUG-10<br>12:40<br>WG1 WILD<br>GOOSE CREEK -<br>SITE #1 | L918252-3 WATER 09-AUG-10 13:40 WG3 WILD GOOSE CREEK - SITE #3 |  |
|--------------------------|-----------------------------------------------------------------------|----------------------------------------------------------------------------|----------------------------------------------------------------------------------|----------------------------------------------------------------|--|
| Grouping                 | Analyte                                                               |                                                                            |                                                                                  |                                                                |  |
| WATER                    |                                                                       |                                                                            |                                                                                  |                                                                |  |
| Physical Tests           | Conductivity (EC) (uS/cm)                                             | 215                                                                        | 226                                                                              | 161                                                            |  |
|                          | Total Dissolved Solids (mg/L)                                         | 149                                                                        | 151                                                                              | 137                                                            |  |
|                          | Turbidity (NTU)                                                       | 0.65                                                                       | 1.63                                                                             | 1.63                                                           |  |
| Anions and<br>Nutrients  | Ammonia-N, Total (mg/L)                                               | <0.020                                                                     | <0.020                                                                           | <0.020                                                         |  |
|                          | Chloride (CI) (mg/L)                                                  | 6.52                                                                       | 11.7                                                                             | 2.68                                                           |  |
|                          | Nitrate-N (NO3-N) (mg/L)                                              | 0.103                                                                      | 0.050                                                                            | 0.057                                                          |  |
|                          | Nitrite-N (NO2-N) (mg/L)                                              | <0.020                                                                     | <0.020                                                                           | <0.020                                                         |  |
|                          | Phosphorus (P)-Total (mg/L)                                           | 0.0051                                                                     | 0.0140                                                                           | 0.0206                                                         |  |
|                          | Sulphate (SO4) (mg/L)                                                 | 1.39                                                                       | 2.14                                                                             | 0.67                                                           |  |
| Bacteriological<br>Tests | Escherichia Coli (MPN/100mL)                                          | 26                                                                         | 120                                                                              | 8                                                              |  |
|                          | Total Coliforms (MPN/100mL)                                           | > 2420                                                                     | > 2420                                                                           | 1700                                                           |  |
| Total Metals             | Aluminum (AI) (mg/L)                                                  | 0.014                                                                      | 0.082                                                                            | 0.027                                                          |  |
|                          | Antimony (Sb) (mg/L)                                                  | <0.0050                                                                    | <0.0050                                                                          | <0.0050                                                        |  |
|                          | Arsenic (As) (mg/L)                                                   | <0.0010                                                                    | <0.0010                                                                          | <0.0010                                                        |  |
|                          | Barium (Ba) (mg/L)                                                    | 0.040                                                                      | 0.042                                                                            | 0.027                                                          |  |
|                          | Beryllium (Be) (mg/L)                                                 | <0.0010                                                                    | <0.0010                                                                          | <0.0010                                                        |  |
|                          | Bismuth (Bi) (mg/L)                                                   | <0.0010                                                                    | <0.0010                                                                          | <0.0010                                                        |  |
|                          | Boron (B) (mg/L)                                                      | <0.050                                                                     | <0.050                                                                           | <0.050                                                         |  |
|                          | Cadmium (Cd) (mg/L)                                                   | <0.000090                                                                  | <0.000090                                                                        | <0.000090                                                      |  |
|                          | Calcium (Ca) (mg/L)                                                   | 27.2                                                                       | 27.5                                                                             | 21.2                                                           |  |
|                          | Chromium (Cr) (mg/L)                                                  | <0.0010                                                                    | <0.0010                                                                          | 0.0011                                                         |  |
|                          | Cobalt (Co) (mg/L)                                                    | <0.00050                                                                   | <0.00050                                                                         | <0.00050                                                       |  |
|                          | Copper (Cu) (mg/L)                                                    | 0.0017                                                                     | 0.0022                                                                           | <0.0010                                                        |  |
|                          | Iron (Fe) (mg/L)                                                      | 0.156                                                                      | 0.635                                                                            | 1.18                                                           |  |
|                          | Lead (Pb) (mg/L)                                                      | <0.0010                                                                    | <0.0010                                                                          | <0.0010                                                        |  |
|                          | Magnesium (Mg) (mg/L)                                                 | 8.35                                                                       | 7.88                                                                             | 6.32                                                           |  |
|                          | Manganese (Mn) (mg/L)                                                 | 0.0308                                                                     | 0.222                                                                            | 0.0826                                                         |  |
|                          | Molybdenum (Mo) (mg/L)                                                | <0.0010                                                                    | <0.0010                                                                          | <0.0010                                                        |  |
|                          | Nickel (Ni) (mg/L)                                                    | <0.0020                                                                    | <0.0020                                                                          | 0.0023                                                         |  |
|                          | Potassium (K) (mg/L)                                                  | 1.5                                                                        | 1.5                                                                              | 1.4                                                            |  |
|                          | Selenium (Se) (mg/L)                                                  | <0.00040                                                                   | <0.00040                                                                         | <0.00040                                                       |  |
|                          | Silicon (Si) (mg/L)                                                   | 6.5                                                                        | 5.1                                                                              | 5.6                                                            |  |
|                          | Silver (Ag) (mg/L)                                                    | <0.00010                                                                   | <0.00010                                                                         | <0.00010                                                       |  |
|                          | Strontium (Sr) (mg/L)                                                 | 0.0698                                                                     | 0.0566                                                                           | 0.0506                                                         |  |
|                          | Thallium (TI) (mg/L)                                                  | <0.00030                                                                   | <0.00030                                                                         | <0.00030                                                       |  |
|                          | Tin (Sn) (mg/L)                                                       | <0.0010                                                                    | <0.0010                                                                          | <0.0010                                                        |  |

# ALS LABORATORY GROUP ANALYTICAL REPORT

|              |                       | Sample ID Description Sampled Date Sampled Time Client ID | L918252-1<br>WATER<br>09-AUG-10<br>11:45<br>BC12 BLIND<br>CREEK - SITE #12 | L918252-2 WATER 09-AUG-10 12:40 WG1 WILD GOOSE CREEK - SITE #1 | L918252-3 WATER 09-AUG-10 13:40 WGS WILD GOOSE CREEK - SITE #3 |  |
|--------------|-----------------------|-----------------------------------------------------------|----------------------------------------------------------------------------|----------------------------------------------------------------|----------------------------------------------------------------|--|
| Grouping     | Analyte               |                                                           |                                                                            |                                                                |                                                                |  |
| WATER        |                       |                                                           |                                                                            |                                                                |                                                                |  |
| Total Metals | Titanium (Ti) (mg/L)  |                                                           | <0.0020                                                                    | 0.0042                                                         | <0.0020                                                        |  |
|              | Tungsten (W ) (mg/L)  |                                                           | <0.010                                                                     | <0.010                                                         | <0.010                                                         |  |
|              | Uranium (U) (mg/L)    |                                                           | <0.0050                                                                    | <0.0050                                                        | <0.0050                                                        |  |
|              | Vanadium (V) (mg/L)   |                                                           | <0.0010                                                                    | 0.0011                                                         | 0.0011                                                         |  |
|              | Zinc (Zn) (mg/L)      |                                                           | <0.0030                                                                    | <0.0030                                                        | <0.0030                                                        |  |
|              | Zirconium (Zr) (mg/L) |                                                           | <0.0040                                                                    | <0.0040                                                        | <0.0040                                                        |  |
|              |                       |                                                           |                                                                            |                                                                |                                                                |  |
|              |                       |                                                           |                                                                            |                                                                |                                                                |  |
|              |                       |                                                           |                                                                            |                                                                |                                                                |  |
|              |                       |                                                           |                                                                            |                                                                |                                                                |  |
|              |                       |                                                           |                                                                            |                                                                |                                                                |  |
|              |                       |                                                           |                                                                            |                                                                |                                                                |  |
|              |                       |                                                           |                                                                            |                                                                |                                                                |  |
|              |                       |                                                           |                                                                            |                                                                |                                                                |  |
|              |                       |                                                           |                                                                            |                                                                |                                                                |  |
|              |                       |                                                           |                                                                            |                                                                |                                                                |  |
|              |                       |                                                           |                                                                            |                                                                |                                                                |  |
|              |                       |                                                           |                                                                            |                                                                |                                                                |  |
|              |                       |                                                           |                                                                            |                                                                |                                                                |  |
|              |                       |                                                           |                                                                            |                                                                |                                                                |  |
|              |                       |                                                           |                                                                            |                                                                |                                                                |  |
|              |                       |                                                           |                                                                            |                                                                |                                                                |  |
|              |                       |                                                           |                                                                            |                                                                |                                                                |  |
|              |                       |                                                           |                                                                            |                                                                |                                                                |  |
|              |                       |                                                           |                                                                            |                                                                |                                                                |  |
|              |                       |                                                           |                                                                            |                                                                |                                                                |  |
|              |                       |                                                           |                                                                            |                                                                |                                                                |  |
|              |                       |                                                           |                                                                            |                                                                |                                                                |  |
|              |                       |                                                           |                                                                            |                                                                |                                                                |  |
|              |                       |                                                           |                                                                            |                                                                |                                                                |  |
|              |                       |                                                           |                                                                            |                                                                |                                                                |  |
|              |                       |                                                           |                                                                            |                                                                |                                                                |  |
|              |                       |                                                           |                                                                            |                                                                |                                                                |  |
|              |                       |                                                           |                                                                            |                                                                |                                                                |  |
|              |                       |                                                           |                                                                            |                                                                |                                                                |  |
|              |                       |                                                           |                                                                            |                                                                |                                                                |  |
|              |                       |                                                           |                                                                            |                                                                |                                                                |  |
|              |                       |                                                           |                                                                            |                                                                |                                                                |  |
|              |                       |                                                           |                                                                            |                                                                |                                                                |  |

### **Reference Information**

### **Test Method References:**

| ALS Test Code   | Matrix | Test Description          | Method Reference**             |
|-----------------|--------|---------------------------|--------------------------------|
| CL-TB           | Water  | Chloride (CI)             | APHA 4110 B-Ion Chromatography |
| EC-CAP-TB       | Water  | Conductivity (EC)         | APHA 2510 B-electrode          |
| MET-ONT-PWQO-WT | Water  | Metals, Total PWQO        | EPA 200.8 (ICP/MS)             |
| NH4-TB          | Water  | Ammonia-N, Total          | APHA 4500-NH3 G - Colourimetry |
| NO2-TB          | Water  | Nitrite-N                 | APHA 4110 B-Ion Chromatography |
| NO3-TB          | Water  | Nitrate-N                 | APHA 4110 B-Ion Chromatography |
| Р-ТОТ-ТВ        | Water  | Phosphorus (P)-Total      | APHA 4500-P B,F Colourimetry   |
| SO4-TB          | Water  | Sulphate (SO4)            | APHA 4110 B-Ion Chromatography |
| SOLIDS-TDS-TB   | Water  | Total Dissolved Solids    | APHA 2540 C                    |
| TC,EC-18QT97-TB | Water  | Total Coliform and E.coli | APHA SM 9223B C-18             |
| TURBIDITY-TB    | Water  | Turbidity                 | APHA 2130 B-Nephelometer       |
|                 |        |                           |                                |

<sup>\*\*</sup> ALS test methods may incorporate modifications from specified reference methods to improve performance.

The last two letters of the above test code(s) indicate the laboratory that performed analytical analysis for that test. Refer to the list below:

| <b>Laboratory Definition Code</b> | Laboratory Location                                 |
|-----------------------------------|-----------------------------------------------------|
| WT                                | ALS LABORATORY GROUP - WATERLOO, ONTARIO, CANADA    |
| ТВ                                | ALS LABORATORY GROUP - THUNDER BAY, ONTARIO, CANADA |

### **Chain of Custody Numbers:**

1918252

### **GLOSSARY OF REPORT TERMS**

Surrogate A compound that is similar in behaviour to target analyte(s), but that does not occur naturally in environmental samples. For applicable tests, surrogates are added to samples prior to analysis as a check on recovery.

mg/kg milligrams per kilogram based on dry weight of sample.

mg/kg wwt milligrams per kilogram based on wet weight of sample.

mg/kg lwt milligrams per kilogram based on lipid-adjusted weight of sample.

mg/L milligrams per litre.

< - Less than.

D.L. The reported Detection Limit, also known as the Limit of Reporting (LOR).

N/A Result not available. Refer to qualifier code and definition for explanation.

Test results reported relate only to the samples as received by the laboratory.

UNLESS OTHERWISE STATED, ALL SAMPLES WERE RECEIVED IN ACCEPTABLE CONDITION.

Analytical results in unsigned test reports with the DRAFT watermark are subject to change, pending final QC review.



Chain of Custody / Analytical Request Form Canada Toll Free: 1 800 668 9878 www.alsglobal.com

···· # 19/8252

Page \_\_\_\_of

| TYFM014 26-Mar-10                                                                         | 08180                                                                                                                                                                                                                                                                      |                                                                           |
|-------------------------------------------------------------------------------------------|----------------------------------------------------------------------------------------------------------------------------------------------------------------------------------------------------------------------------------------------------------------------------|---------------------------------------------------------------------------|
| Date:  Date:  Date:  Date:  Date:  Diff yes add SIF                                       | 10 Aubo 2:30 7.8°C                                                                                                                                                                                                                                                         | Aug 10, 2000 2:80pm                                                       |
| SHIPMENT VERIFICATION (lab use only)                                                      | or the date use only)                                                                                                                                                                                                                                                      | Neleased by: // Date: Time: Received https://                             |
| lease fill in this form LEGIBLY. s specified on the back page of the white - report copy. | require to complete all portions of this form may delay analysis. Please fill in this form LEGIBLY. The user acknowledges and agrees with the Terms and Conditions as specified on the back page of the conditions as specified on the back page of the user acknowledges. | form t                                                                    |
|                                                                                           |                                                                                                                                                                                                                                                                            | incle one - Note drinking water samples MUST USE DW Chain of Custody      |
|                                                                                           | Special Instructions / Regulations / Hazardous Details                                                                                                                                                                                                                     |                                                                           |
|                                                                                           |                                                                                                                                                                                                                                                                            |                                                                           |
|                                                                                           |                                                                                                                                                                                                                                                                            |                                                                           |
|                                                                                           |                                                                                                                                                                                                                                                                            |                                                                           |
|                                                                                           |                                                                                                                                                                                                                                                                            |                                                                           |
|                                                                                           | NOT PONCHMEN                                                                                                                                                                                                                                                               |                                                                           |
|                                                                                           |                                                                                                                                                                                                                                                                            |                                                                           |
|                                                                                           |                                                                                                                                                                                                                                                                            |                                                                           |
|                                                                                           |                                                                                                                                                                                                                                                                            |                                                                           |
| < < < < < < < < < < < < < < < < < < <                                                     | 09-AMG-10 13:40 (Jrab 1                                                                                                                                                                                                                                                    | +                                                                         |
| < < < < < < < < < < < < < < < < < < <                                                     | 17:40 Grab                                                                                                                                                                                                                                                                 | WIND COOK CLEAR - DITE                                                    |
| \(\cdot\)                                                                                 | 11:45 0/99                                                                                                                                                                                                                                                                 | (c) (w) \ (                                                               |
| 1                                                                                         |                                                                                                                                                                                                                                                                            | BC17   RIN C - 12 # 17                                                    |
| lote<br>Vut<br>otal                                                                       | •                                                                                                                                                                                                                                                                          | # (This description will appear on the report)                            |
| of Con                                                                                    | Contact: Sampler: S. Drebit                                                                                                                                                                                                                                                | lab use only)                                                             |
| eta<br>ifor                                                                               |                                                                                                                                                                                                                                                                            | Lab Work Order #                                                          |
|                                                                                           |                                                                                                                                                                                                                                                                            | is the water sampled intended to be potable for human consumption? Yes No |
| E.G.                                                                                      | LSD:                                                                                                                                                                                                                                                                       |                                                                           |
| iki                                                                                       | PO/AFE:                                                                                                                                                                                                                                                                    |                                                                           |
| 18                                                                                        | Job #:                                                                                                                                                                                                                                                                     | ERED FOR WATER SAMPLES (circle Yes or No )                                |
| Analysis Request                                                                          | Client / Project Information                                                                                                                                                                                                                                               |                                                                           |
| For Emergency < 1 Day, ASAP or Weekend - Contact ALS                                      | Email 2: 3 COTTNU KIKE hood ca. (a/n                                                                                                                                                                                                                                       | 445857 Fax: 2459156                                                       |
| Emergency (1 Business Day) - 100% Surcharge                                               | Email 1: 1/170 @ lakaheadca. com                                                                                                                                                                                                                                           | ON PUR /TO                                                                |
| Priority (Specify Date Required → → ) Surcharges apply                                    |                                                                                                                                                                                                                                                                            | 130 Carsonition Ru R                                                      |
| Regular (Default)                                                                         | dard V Other (specify):                                                                                                                                                                                                                                                    | -                                                                         |
| Service Requested (Rush for routine analysis subject to availability)                     | Report Format / Distribution Se                                                                                                                                                                                                                                            | 1933 COOK                                                                 |
|                                                                                           |                                                                                                                                                                                                                                                                            | •                                                                         |

8.818.0